


Australian Government Geoscience Australia

Australian Geomagnetism Report 2006

Volume 54

A.P. Hitchman, P.G. Crosthwaite, P.A. Hopgood, A.M. Lewis and L. Wang

Record 2008/02



Australian Geomagnetism Report 2006

Volume 54

GEOSCIENCE AUSTRALIA RECORD 2008/02

by

A.P. Hitchman¹, P.G. Crosthwaite¹, P.A. Hopgood¹, A.M. Lewis¹ and L. Wang¹



1. Geoscience Australia GPO Box 378 Canberra ACT 2601

Department of Resources, Energy and Tourism

Minister for Resources, Energy and Tourism: The Hon Martin Ferguson AM MP Secretary: Dr Peter Boxall

Geoscience Australia

Chief Executive Officer: Dr Neil Williams

Geospatial and Earth Monitoring Division

Chief of Division: Dr Chris Pigram

Editor: A.P. Hitchman

Contributors: P.G. Crosthwaite, P.A. Hopgood, A.M. Lewis and L. Wang

© Commonwealth of Australia, 2008

This work is copyright. Apart from any fair dealings for the purposes of study, research, criticism or review, as permitted under the *Copyright Act 1968*, no part may be reproduced by any process without written permission. Copyright is the responsibility of the Chief Executive Officer, Geoscience Australia. Requests and enquiries should be directed to the **Chief Executive Officer, Geoscience Australia, GPO Box 378 Canberra ACT 2601.**

Geoscience Australia has tried to make the information in this product as accurate as possible. However, it does not guarantee that the information is totally accurate or complete. Therefore you should not rely solely on this information when making a commercial decision.

ISSN 1447-5146

ISBN 978-1-921236-74-7

GeoCat # 65560

Bibliographic reference: Hitchman, A.P., Crosthwaite, P.G., Hopgood, P.A., Lewis, A.M., and Wang, L., 2008, Australian Geomagnetism Report 2006, Geoscience Australia Record 2008/02, Geoscience Australia.

Summary

During 2006 Geoscience Australia operated nine geomagnetic observatories in Australia, the sub-Antarctic, and the Australian Antarctic Territory. The observatories were at Kakadu and Alice Springs in the Northern Territory, Charters Towers in Queensland, Learmonth and Gnangara in Western Australia, Canberra in the Australian Capital Territory, Macquarie Island, Tasmania, in the sub-Antarctic, and Casey and Mawson in the Australian Antarctic Territory. At Macquarie Island, Casey and Mawson observatory operations were a joint responsibility of Geoscience Australia and the Australian Antarctic Division.

The absolute magnetometers in routine service at Canberra magnetic observatory also served as the Australian reference magnetometers. The calibration of these instruments can be traced to international standards and reference instruments. Absolute magnetometers at all Australian observatories are referenced against those at Canberra through regular instrument comparisons.

Geomagnetic time-series data with a range of temporal resolutions were provided to collaborators and data repositories in Australia, Japan, France, Germany, UK and USA. K indices were scaled with computer assistance for Canberra, Gnangara and Mawson observatories. Principal magnetic storms and rapid variations were scaled for Canberra and Gnangara. Magnetic-activity data were provided to agencies in Australia, Japan, France, Germany, Spain, Belgium, UK and USA.

K indices from Canberra contributed to the southern hemisphere Ks index and the global Kp, am and aa indices, and those from Gnangara contributed to the global am index.

During January 2006 the magnetic repeat station at Hobart, Tasmania, was re-occupied and data collected to monitor the secular variation at that station.

The Indonesian observatories at Tangerang and Tondano were upgraded by Geoscience Australia under an AusAID grant in 2001. The project included the purchase of instrumentation and the training of staff from Indonesia's national meteorological and geophysical organisation, Badan Meteorologi and Geofisika (BMG). Data were received for processing at Geoscience Australia from the Tondano observatory in 2006; however, no data were received from Tangerang observatory.

This report describes instrumentation and activities, and presents annual mean magnetic values, plots of hourly mean magnetic values and K indices at the magnetic observatories and repeat stations operated by Geoscience Australia during the calendar year 2006.

Acronyms and abbreviations

Actonyms						
AAD	Australian Antarctic Division	IGY	International Geophysical Year (1957-58)			
ACRES	Australian Centre for Remote Sensing	IPGP	Institut de Physique du Globe de Paris,			
ACT	Australian Capital Territory		France			
A/D	analogue to digital	IPS	IPS Radio and Space Services			
AGR	Australian Geomagnetism Report	ISGI	International Service of Geomagnetic Indices,			
AGRF	Australian Geomagnetic Reference Field	V	France			
AGSO	Australian Geological Survey Organisation	K	kennziffer (German: logarithmic index; code no.) – index of geomagnetic activity			
AMSL	above mean sea level	KDU	Kakadu magnetic observatory			
ANARE	Australian National Antarctic Research	LRM	Learmonth magnetic observatory			
	Expedition	LSO	Learmonth Solar Observatory			
ANARESAT	T ANARE satellite	MAW	Mawson magnetic observatory			
ASP	Alice Springs magnetic observatory	MAW				
ASP	Atmospheric and Space Physics (a program	~	Macquarie Island magnetic observatory			
	of the AAD)	NGDC	National Geophysical Data Center, USA			
AusAID	Australian Agency for International Development	NOAA	National Oceanic and Atmospheric Administration, USA			
BGS	British Geological Survey	nT	nanoTesla			
BMR	Bureau of Mineral Resources, Geology and	ntpd	Network Time Protocol Daemon			
	Geophysics	OS	operating system			
BMG	Badan Meteorologi dan Geofisika, Indonesia	PPM	proton procession magnetometer			
BoM	Bureau of Meteorology	QHM	quartz horizontal magnetometer			
CLS	Collecte Localisation Satellites, France	RCF	ring-core fluxgate			
CNB	Canberra magnetic observatory	SC	sudden commencement			
CNES	Centre National d'Etudes Spatiales, France	sfe	solar flare effect			
CODATA	Committee on Data for Science and	ssc	sudden storm commencement			
	Technology	UPS	uninterruptible power supply			
CSIRO	Commonwealth Scientific and Industrial	UT[C]	Universal Time [Coordinated]			
	Research Organisation	VSAT	Very Small Aperture Terminal			
CSY	Casey magnetic observatory	WDC	World Data Centre			
CTA	Charters Towers magnetic observatory	Х	North magnetic intensity			
D	Magnetic Declination (variation)	Y	East magnetic intensity			
DIM	Declination and Inclination Magnetometer (D,I-fluxgate magnetometer)	Z	Vertical magnetic intensity			
DMI	Danish Meteorological Institute					
EDA	EDA Instruments Inc., Canada					
F	Total magnetic intensity					
ftp	file transfer protocol					
GA	Geoscience Australia					
GDAP	Geophysical Data Acquisition Platform					
GIN	Geomagnetic Information Node					
GNA	Gnangara magnetic observatory					
GPS	Global Positioning System					
Н	Horizontal magnetic intensity					
I	Magnetic Inclination (dip)					
INTER-	International Real-time Magnetic					
MAGNET	observatory Network					
IAGA	International Association of Geomagnetism					
IGRF	and Aeronomy International Geomagnetic Reference Field					
1010	international Geomagnetic Reference Field					

Table of contents

Summaryiii
Acronyms and abbreviationsiv
Table of contents v
Activities and services 1
Geomagnetic observatories1
Antarctic operations1
Repeat stations 1
Regional observatories1
Magnetometer calibration 1
Compass calibration 1
Data distribution
Time series 1
Magnetic activity indices 1
Storms and rapid variations
Australian Geomagnetism Reports
World Wide Web
Instrumentation 2
Recording intervals and mean values
Variometers
Data reduction
Absolute magnetometers
Reference magnetometers
Data acquisition
1. Kakadu
Variometers
Absolute instruments
Baselines
Operations
Significant events
Data distribution
Annual mean values
Hourly mean values
2. Charters Towers
Variometers
Absolute instruments
Baselines
Operations
Significant events
Data distribution
Annual mean values14
Hourly mean values
3. Learmonth
Variometers
Absolute instruments
Baselines
Operations
Significant events
Data distribution
Annual mean values
Hourly mean values
4. Alice Springs
Variometers
Absolute instruments
Baselines
Operations
Significant events
Data distribution
Annual mean values
Hourly mean values
5. Gnangara
0

Variometers	.38
Absolute instruments	.38
Baselines	.39
Operations	.39
Significant events	.39
Data distribution	.40
Annual mean values	.40
Hourly mean values	
K indices	
6. Canberra	
Variometers	
Absolute instruments	
Baselines	
Operations	
Significant events	
Data distribution	
Annual mean values	
Hourly mean values	
K indices	
7. Macquarie Island	
Variometers	
Absolute instruments	
Baselines	
Operations.	
Significant events	
Data distribution	
Annual mean values	
Hourly mean values	
8. Casey	
Variometers	
Absolute instruments	
Baselines	
Operations	
Significant events	
Data losses	
Annual mean values	
9. Mawson	
Variometers	
Absolute instruments	.75
Baselines	
Operations	
Significant events	
Data distribution	
Annual mean values	
Hourly mean values	.77
K indices	
10. Repeat stations	.86
Variometers	.86
Absolute instruments	.86
Operations	.86
Station occupations	
Appendix A. Data losses	
Appendix B. Backup data	
References	
Observatory maintenance reports	
Staff	
	-

Activities and services

Geomagnetic observatories

The Geomagnetism Project of Geoscience Australia operates nine permanent geomagnetic observatories in Australia and the Australian Antarctic Territory, located at:

- Kakadu (KDU), Northern Territory;
- Charters Towers (CTA), Queensland;
- Learmonth (LRM), Western Australia;
- Alice Springs (ASP), Northern Territory;
- Gnangara (GNA), Western Australia;
- Canberra (CNB), Australian Capital Territory;
- Macquarie Island (MCQ), Tasmania (sub-Antarctic);
- Casey (CSY), Australian Antarctic Territory, and;
- Mawson (MAW), Australian Antarctic Territory.

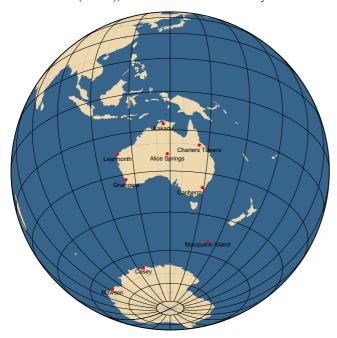


Figure 1. The Geoscience Australia geomagnetic observatory network.

Antarctic operations

Geoscience Australia supports the Australian National Antarctic Research Expedition through its magnetic observatories at Macquarie Island, Casey and Mawson. Operations at these observatories are supervised and managed from Geoscience Australia headquarters in Canberra with logistic and operational support provided by the Australian Antarctic Division.

Repeat stations

Geoscience Australia maintains a network of magnetic repeat stations throughout continental Australia, its offshore islands, Papua New Guinea and other southwest Pacific countries. Stations are occupied every two to four years to provide secular variation data at locations between the observatories.

Regional observatories

Between 1998 and 2001 Geoscience Australia contributed to an AusAID project to upgrade geomagnetic observatories at Tangerang (TNG) near Jakarta on Java and Tondano (TND) near Manado on Sulawesi operated by Indonesia's Badan Meteorologi dan Geofisika. The project included the cost of instrumentation and the training of BMG staff at Geoscience Australia.

As a result of this project it is possible to transmit absolute observation and variometer data to Geoscience Australia from these observatories for routine processing. This continued in 2006, enabling assistance to be provided to the Indonesian geomagnetism program. Due to equipment failures and insufficient resources no data were received from Tangerang in 2006.

The Indonesian data will also complement data gained during repeat station occupations to enhance AGRF models.

Magnetometer calibration

Canberra magnetic observatory hosts the Geoscience Australia Magnetometer Calibration Facility. Built in 1999, in collaboration with the Department of Defence, it consists of a Finnish/Ukrainian-designed large 3-axis coil system which is used to calibrate observatory variometers and clients' instrumentation on a cost recovery basis.

Compass calibration

Geoscience Australia provides a service for calibrating and testing direction finding (and other) instrumentation at cost recovery rates. This service is used by agencies requiring the calibration of compasses and compass theodolites as well as the determination of magnetic signatures of other equipment.

Data distribution

Geomagnetic time series recorded by the observatory network are transmitted to Geoscience Australia in near real-time. They are then processed and analysed to derive a range of products for Australian and international clients.

Time series

Preliminary 1-second time series are provided in near real-time to IPS Radio and Space Services where they are used for space weather analysis and forecasting. Preliminary 1-minute time series are available in near real-time on the Geoscience Australia website and are sent to the Edinburgh INTERMAGNET GIN for inclusion on the INTERMAGNET website.

Definitive 1-minute mean values in X, Y, Z and F and hourly mean values in all geomagnetic elements for all Geoscience Australia observatories except Casey are submitted annually to the Paris INTERMAGNET GIN. Under agreement with NOAA, these data are then obtained directly from INTERMAGNET by the NGDC, Boulder, and ingested into WDC-A.

Australian magnetic observatory data have been contributed to the INTERMAGNET project (see Trigg and Coles, 1994) since the first CD of definitive data was produced. Table 1 summarises Australian data that have been distributed on INTERMAGNET CDs. The commencement of regular transmission (by e-mail) of preliminary near real-time 1-minute data to the Edinburgh INTERMAGNET GIN and the frequency of data transmission are also shown in the table.

Preliminary monthly mean values from all Australian observatories are provided in support of the Ørsted satellite project. Data are also provided in response to direct requests from government, educational institutions, industry and individuals.

Magnetic activity indices

Canberra (with its predecessors at Toolangi and Melbourne) and Hartland (with its predecessors at Abinger and Greenwich) in the UK are the two observatories used to determine the 'antipodal' aa index.

Canberra is also one of thirteen mid-latitude observatories used in the derivation of the planetary three-hourly Kp range index. (Of these, only Canberra and Eyrewell (NZ) are in the southern hemisphere.) Gnangara and Canberra are two of the twenty-one observatories in the sub-auroral zones used in the derivation of the 'mondial' am index.

K indices from Canberra are provided semi-monthly to the GeoForschungsZentrum, Potsdam, Germany, for the derivation of global geomagnetic activity indicators such as the 'planetary' Kp index.

K indices for Canberra are also provided to:

- University of Newcastle, Australia;
- CLS, CNES (French Space Agency), Toulouse, France;
- Royal Observatory of Belgium, Brussels, and;
- Geomagnetism Research Group of the British Geological Survey.

K indices from Canberra and Gnangara are provided to:

- the International Service of Geomagnetic Indices (ISGI), France, for the compilation of the 'antipodal' aa index and the world-wide 'mondial' am index, and;
- IPS Radio and Space Services, Sydney, from where they are further distributed to recipients of IPS bulletins and reports.

All routine K index information is transmitted by e-mail.

K indices for Canberra, Gnangara, and Mawson, are derived using a computer-assisted method developed at Geoscience Australia. The method uses the linear-phase, robust, non-linear (LRNS) smoothing algorithm (Hattingh et al. 1989) to produce an estimate of the quiet or 'non-K' daily variation. This initial curve may be manipulated on a computer screen using a spline fitting technique to improve the estimate of the non-K variations. The estimated non-K variation for the day is automatically subtracted from the magnetic variations and the residual scaled for K indices.

Storms and rapid variations

Details of storms and rapid variations at Canberra and Gnangara are provided monthly to:

- WDC-A, Boulder, USA;
- WDC-C2, Kyoto, Japan, and;
- Observatori de l'Ebre, Spain.

Australian Geomagnetism Reports

The Australian Geomagnetism Report was first published as the monthly *Observatory Report* in September 1952; the series was renamed the *Geophysical Observatory Report* in January 1953 (Vol. 1, No. 1). Continuing as a monthly report, in January 1990 (Vol. 38, No. 1) the series was renamed the *Australian Geomagnetism Report*. The monthly series was replaced by the annual report in 1993 (Vol. 41). Details of other reports containing Australian geomagnetic data are given in Hopgood (1999 and 2000).

The current annual report series includes data from the magnetic observatories and repeat stations operated by Geoscience Australia, or in which Geoscience Australia had significant involvement. Detailed information about the instrumentation and the observatories is included in McEwin and Hopgood (1994) and Hopgood and McEwin (1997).

From 1999, the Australian Geomagnetism Report has been produced in digital form only. It may be viewed or downloaded at Geoscience Australia's website.

World Wide Web

Australian geomagnetic information, including regularly updated data and indices from Australian observatories, the current AGRF

model, and information about Earth's magnetic field, is available on the Geoscience Australia website (<u>www.ga.gov.au/geomag</u>).

Observatory	Data first on CD	Data first transmitted	Data transmission frequency
KDU	2000	Aug 2001	daily to 22 Sep, 2005 then real-time
СТА	2000	Aug 2001	daily to 01 Sep, 2005 then real-time
LRM	2005	23 Aug 2005	daily to 20 Jun, 2005 then real-time
ASP	1999	Dec 1999	daily
GNA	1994	early 1995	daily
CNB	1991	Oct 1994	daily to 01 Sep, 2005 then real-time
MCQ	2001	Jun 2002	daily to 02 Jun, 2005 then real-time
MAW	2005	24 Nov 2005	daily to 15 Dec, 2005 then real-time

 Table 1.
 Data distribution from Australian geomagnetic observatories to INTERMAGNET.

Instrumentation

The basic system used at Australian observatories to monitor magnetic fluctuations comprises an orthogonal 3-component variometer and a total-field variometer.

The total-field data are primarily used as a check on the adopted variometer scale-values, temperature coefficients and drift-rates through a calculation of the difference between the direct total-field readings and those derived from the 3-component data. Additionally, should one channel of the 3-component variometer become unserviceable, the missing data may be synthesized from the remaining two channels and the total-field channel.

Observatory time-series data are recorded digitally and transmitted to Geoscience Australia by telephone line or network connection.

Recording intervals and mean values

The standard sample interval at Australian observatories is 1 second for 3-component variometer data and 10 seconds for totalintensity data. The INTERMAGNET filter is applied to the 1-second data to generate 1-minute values. Hourly mean values are computed from minutes 00^{m} to 59^{m} , e.g. the hourly mean value labelled 01^{h} , is the mean of the 1-minute values from $01^{\text{h}}00^{\text{m}}$ to $01^{\text{h}}59^{\text{m}}$ inclusive. Daily means are the average of hourly mean values 00^{h} to 23^{h} when all hour means in the day existed.

Monthly means are computed for the 5 International Quiet Days, the 5 International Disturbed Days and all days in the month over as many days in each of the subsets that existed.

Annual means are computed from the monthly means for a Quiet Day mean, a Disturbed Day mean and an all day mean, over as many months for which Quiet, Disturbed or all day means existed.

Variometers

Vector variometer sensors at Australian observatories are orientated so the 3 measured components have a similar magnitude. In the typical configuration the two horizontal sensors are aligned at 45° to the magnetic meridian (i.e. magnetic NW and NE) and the third sensor is vertical. However, at Macquarie Island each sensor makes an angle of approximately 55° with the magnetic vector.

One of the benefits of this alignment is that quality control using the FCheck test, which calculates the difference between F determined using the vector variometer (final data model with drifts applied) and F obtained from the scalar variometer, is optimised. Another is that, should one of the vector channels become unserviceable, vector data can be recovered using the scalar variometer data (Crosthwaite, 1992, 1994).

Data reduction

Using regular absolute observations, parameters are obtained that enable the calculation of the geographic X, Y and Z (and so H, D, I and F) components of the magnetic field through an equation of the form:

$$\begin{pmatrix} X \\ Y \\ Z \end{pmatrix} = \begin{pmatrix} S_{XA} & S_{XB} & S_{XC} \\ S_{YA} & S_{YB} & S_{YC} \\ S_{ZA} & S_{ZB} & S_{ZC} \end{pmatrix} \begin{pmatrix} A \\ B \\ C \end{pmatrix} + \begin{pmatrix} B_X \\ B_Y \\ B_Z \end{pmatrix}$$
$$+ \begin{pmatrix} Q_X \\ Q_Y \\ Q_Z \end{pmatrix} (T - T_S) + \begin{pmatrix} q_X \\ q_Y \\ q_Z \end{pmatrix} (t - t_S) + \begin{pmatrix} D_X \\ D_Y \\ D_Z \end{pmatrix} (\tau - \tau_0)$$

where:

- A, B and C are the near-orthogonal, arbitrarily orientated variometer ordinates;
- matrix [S] combines scale values and orientation parameters;
- vector [B] contains baseline values;
- vectors [Q] and [q] contain temperature coefficients for sensors and electronics;
- T and t are the temperatures of the sensors and electronics;
- Ts and ts are their standard temperatures;
- vector [D] contains drift-rates with a time origin at τ₀, where τ is the time.

The parameters in [S], [Q] and [q] are determined using the calibration coils at the Geoscience Australia Magnetometer Calibration Facility while those in [B] and [D] that best fit the absolute observations are determined by visual observation.

Absolute magnetometers

The principal absolute magnetometers used to calibrate variometers at Australian magnetic observatories are a DI-fluxgate magnetometer (or Declination and Inclination Magnetometer – DIM) to measure the magnetic field direction and a PPM to measure the total-field intensity.

DIMs at Australian observatories use Elsec 810, Bartington MAG-01H and DMI Model G fluxgate sensors and electronics, mounted on Zeiss-Jena 020B and 010B non-magnetic theodolites.

The *offset method* of performing DIM observations is used at most observatories. This method involved setting the theodolite to the whole number of minutes nearest a null fluxgate output, resulting in a small non-zero output. Then a series of eight fluxgate vs. time readings is recorded without moving the theodolite. At some observatories the *null method* continues to be used.

Reference magnetometers

Geoscience Australia maintains reference magnetometers for declination, inclination and total intensity at Canberra magnetic observatory where they are in routine use to calibrate the variometers. A DIM is used as both the declination and inclination reference and an Overhauser-effect magnetometer is used as the total-field reference.

Absolute instruments used at Australian observatories are periodically compared with the reference magnetometers, sometimes through subsidiary travelling reference instruments. Inter-comparisons performed at the IAGA workshops on *Geomagnetic Observatory Instruments, Data Acquisition and* *Processing* relate the Australian reference magnetometers to international standards.

Results identified as *final* in this report indicate that absolute magnetometers used to determine baselines have been corrected to international standards.

Data acquisition

Data-acquisition computers at most Australian observatories use software built around the QNX operating system. During 2006, the last remaining DOS-based data-acquisition systems, at Gnangara and Alice Springs observatories, were replaced with QNX systems.

Data-acquisition timing is governed by the operating system clock in the acquisition computer. At most observatories the system clock is maintained to within 1 ms of UTC using a GPS clock. In some cases, Network Time Protocol Daemon (ntpd) is used, maintaining the system clock to within 10 ms of UTC. Ntpd is available as a backup at many observatories.

ADAM A/D converters are used to convert analogue data from the DMI FGE and EDA 3-component variometers to digital data for recording on data-acquisition computers. The Narod ring-core fluxgate magnetometers have built-in A/D converters that provide digital data direct to the acquisition computers.

At Casey, the Australian Antarctic Division's EDA FM105B variometer acquires data using the AAD Analogue Data Acquisition System (ADAS).

Observatory data are retrieved to Canberra automatically via telephone and network links within Australia and via ANARESAT satellite link from Antarctica.

Uninterruptible Power Supplies (UPS) or DC-battery power supplies are installed at all observatories. Lightning surge filters are installed where required.

1. Kakadu

Kakadu Geophysical Observatory is located in the Northern Territory, 210 km east of Darwin and 40 km west of Jabiru on the Arnhem Highway, near the South Alligator Ranger Station, Kakadu National Park. It comprises magnetic and seismological observatories and a gravity station. Kakadu magnetic observatory is situated on unconsolidated ferruginous and clayey sand. Continuous magnetic-field recording began there in March 1995.

The magnetic observatory consists of:

- a 3x3 m air-conditioned concrete-brick Control House, with concrete ceiling and aluminium cladding and roof, where all recording instrumentation and control equipment is housed;
- a 3x3 m roofed Absolute Shelter, 50 m NW of the Control House, that houses a 380 mm square fibre-mesh-concrete observation pier (Pier A), the top of which is 1200mm from its concrete floor;
- two 300 mm diameter azimuth pillars that are both about 100 m from Pier A at approximate true bearings of 27° and 238°;
- two 600 mm square underground vaults that house the variometer sensors, both located 50-60 m from the Control House, one to its SSW and one to its WSW (cables between the sensor vaults and the Control House are routed via underground conduits), and;
- a concrete slab, with tripod foot placements and a marker plate, used as an external reference site E (at a standard height of 1.6 m above the marker plate). The marker plate is 60 m, at a bearing of 331°, from the principal observation pier A.

Key data for the observatory are given in Table 1.1.

Variometers

The variometers used during 2006 are described in Table 1.2.

Analogue outputs from the three fluxgate sensors, and the sensor and electronics temperatures, were converted to digital data using an ADAM 4017 analogue-to-digital converter mounted inside the fluxgate electronics unit. These data and the digital PPM data were recorded on the data acquisition computer located in the Control House.

The magnetic sensors were located in the concrete underground vaults: the fluxgate sensor in the northern vault (the one nearer the Absolute Shelter); and the PPM sensor in the southern vault. Both vaults were completely buried in soil to minimise sensor-temperature fluctuations.

The GSM-90 variometer electronics was located in the covered vault with its sensor. DC power and data cables ran between the GSM-90 vault and the Control House.

The fluxgate electronics console was placed in its own partially insulated plastic box, resting on the concrete floor in the Control Hut, with some bricks for heat-sinks to minimise temperature fluctuations. This proved to be effective in reducing the amplitude of temperature fluctuations with periods of the order of hours.

The equipment was protected from power blackouts, surges and lightning strikes by a mains filter, an uninterruptible power supply and a surge absorber. The data connections between the acquisition computer and both the ADAM A/D and the PPM variometer were via fibre-optic modems and several metres of fibre-optic cable to isolate any damage from lightning entering the system through any one piece of equipment.

IAGA code:	KDU				
Commenced operation:	05 March 1995				
Geographic latitude:	12° 41' 10.9" S				
Geographic longitude:	132° 28' 20.5" E				
Geomagnetic latitude:	-21.85°				
Geomagnetic longitude:	205.65°				
K 9 index lower limit:	300 nT				
Principal pier:	Pier A				
Pier elevation (top):	14.6 m AMSL				
Principal reference mark:	Pillar AW				
Reference mark azimuth:	237° 52.8'				
Reference mark distance:	99.6 m				
Observers:	R. Lynch (until 19 February) A. Ralph (from 15 September)				

Table 1.1 Key observatory data. Geographic coordinates are derived using the Geodetic Datum of Australia 1994 (GDA 94); geomagnetic coordinates are based on the IGRF 2005.0 model updated to 2006.5.

3-component variometer:	DMI FGE
Serial number:	E0198/S0183
Туре:	suspended; linear fluxgate
Orientation:	NW, NE, Z
Acquisition interval:	1 s
Resolution:	0.1 nT
A/D converter:	ADAM 4017 module (±5V)
Total-field variometer:	GEM Systems GSM-90
Serial number:	4071413/42185
Туре:	Overhauser effect
Acquisition interval:	10 s
Resolution:	0.01 nT
Data acquisition system:	GDAP: PC-104 computer, QNX OS
Timing:	Trimble Acutime GPS clock
Communications:	2400b TCP/IP

Table 1.2. Magnetic variometers.

DI fluxgate:	Bartington MAG-01H
Serial number:	B0622H
Theodolite:	Zeiss 020B
Serial number:	359142
Resolution:	0.1'
D correction:	0.05'
I correction:	-0.05'
Total-field magnetometer:	GEM Systems GSM-90
Serial number:	4081421/42186
Туре:	Overhauser effect
Resolution:	0.01 nT
Correction:	0.0 nT

Table 1.3. Absolute magnetometers and their adopted corrections for 2006. Instrument corrections are applied in the sense Standard = Instrument + correction.

The observatory was also protected from lightning by an ERICO System 3000 (Advanced Integrated Lightning Protection), consisting of a Dynasphere Air Termination unit, mast, and copper-coated steel rod, designed to protect an 80m radius area around the sphere. There were also lengths of copper ribbon and aluminium power cables buried in shallow trenches towards the Absolute Shelter, in the opposite direction, and from the Control Hut to and around both variometer sensor vaults, and a conducting loop around the Control Hut. All of these lightning protection components were connected together.

The DMI FGE variometer scale-value, alignment, and temperature sensitivity parameters were measured at the magnetometer calibration facility at Canberra observatory before installation at Kakadu. The sensor assembly was aligned with the Z fluxgate sensor vertical, and the two horizontal fluxgate sensors each aligned at 45° to the declination at the time of installation. This alignment was achieved by setting the X and Y offsets equal and rotating the instrument until the X and Y ordinates were equal. This method has been found to be accurate using tests performed at the magnetometer calibration facility.

Very little filtering has been applied to the 1-second variometer data in this report. Spikes caused by monsoonal electrical storms (mainly October-February) and corruption due to oscillations of the suspended fluxgate sensor caused by long-period surface waves from significant regional earthquakes remain in the data.

Absolute instruments

The principal absolute magnetometers used at Kakadu and their adopted corrections for 2006 are described in Table 1.3.

The best way to use the Kakadu DIM is to take all readings on the x10 scale, and to switch to the x1 scale while rotating the theodolite. Additionally, the theodolite should be rotated so that the objective lens passes exclusively through positive field values (or alternatively exclusively through negative field values). This method was used at Kakadu throughout the year.

DIM observations at Kakadu were performed using the *offset method*. All DIM and PPM measurements were made on the principal pier at the standard height.

Table 1.3 describes the corrections applied to the absolute magnetometers to align them with the Australian reference instruments held in Canberra. The D and I corrections applied in 2006 were determined through instrument comparisons performed during maintenance and calibration visits in November 2004, May 2006, and September 2006, and can be traced through comparisons to B0806H/100856, B0610H/160459, and comparisons at the 2004 IAGA Workshop at Kakioka. The F correction was measured by instrument comparisons and frequency comparisons at Canberra before the instrument was deployed. These corrections were applied during the determination of baselines.

At the 2006 mean magnetic field values at Kakadu the D, I, and F corrections translate to corrections of:

$$\Delta X = -0.5 \text{ nT}$$
 $\Delta Y = +0.5 \text{ nT}$ $\Delta Z = -0.5 \text{ nT}$

These instrument corrections have been applied to the data described in this report.

Baselines

The standard deviations in the weekly absolute observations from the final adopted variometer model and data were:

	σ		σ
Х	0.6 nT	D	6"
Y	1.0 nT	Ι	4"
Ζ	0.9 nT	F	0.5 nT

The baselines aligned with the 2005 baselines to within 0.5 nT. Drifts of -1.5 nT per year and +1.5 nT per year were applied to the Y and Z channels respectively.

Although no observations were made on the standard Pier A during March through to August inclusive (due to the cyclonedamage to the Absolute Shelter), observations at external Pier E in May showed that there were no baseline differences between the May and September observations.

FCheck had two meta-stable states differing by about 1 nT. There were three phases during the year:

- January to May, the dominant state was the high state (about +1 nT);
- June to August, the low state was favoured;
- September to December, the low state was dominant and FCheck was much more stable.

During the latter phase, FCheck typically varied by ± 0.05 nT daily, whereas it would often vary by ± 0.5 nT daily during the earlier phases. If the change between the high and low state was removed, there was still a change of about 1 nT in FCheck during the year.

The variation appeared to be caused by a slow onset change in the DMI FGE magnetometer, taking a few minutes to start and end, and therefore difficult to identify. The change in any vector component appeared to be no more than 1 nT. (This problem has been described in a previous report.)

During 2006 the difference between the KDU absolute and variometer GSM-90 magnetometers was consistent to within ± 0.5 nT. No seasonal variation was noticeable during that period. Most variation occurred from September onwards suggesting that there may be some error in the observation technique of the new observer, but this is yet to be investigated.

Observed and adopted baseline values in X, Y and Z are shown in Figure 1.1.

Operations

Rory Lynch, the local observer until February 2006, was trained in geomagnetic observations in late 2003 and began observations in January 2004. Due to other commitments, he was unable to make as many observations as is customary at geomagnetic observatories. Fortunately the DMI FGE magnetometer baselines appear to have been exceptionally stable throughout 2006 and the fewer than normal number of observations did not seem to affect the quality of the final data.

Following Rory Lynch's departure, another operator was trained but later declined to take up the position. In April a cyclone caused a tree to crush the roof of the Absolute Shelter. Repairs were not finished until June. Andy Ralph was trained on site in September and continued to be the local operator thereafter.

Liejun Wang visited the observatory in May and September for routine checks, calibrations, and training. Calibrations on Pier A were not possible in May, due to the cyclone damage; however calibrations were made on the external tripod reference site (Pier E). These calibrations and others made in September (and previous differences measured between Piers A and E) showed that no contamination of Pier A had occurred during repairs to the Absolute Shelter and that there was no baseline difference detectable from data collected during the May and September visits.

QNX system data timing was controlled by the acquisition computer clock which was maintained using both the 1 PPS and data stream output of a GPS clock. A small error occasionally occurred just after computer resets which was corrected within a few minutes. From 22 January, the time corrections were logged automatically. There were no logged time corrections in excess of 1ms from 22 January. The only likely large time correction may have occurred following a system restart on 6 January.

Although some lightning protection measures were incorporated in the original construction of the observatory, Kakadu has suffered frequent damage from lightning since its installation in 1995. Further lightning protection measures were taken in December 1998 and again in October 1999. Since then, although power and communications have frequently been interrupted, the observatory has survived serious damage from electrical storms.

When possible, absolute observations were performed weekly by the local observer. On these visits the operation of the observatory was also checked. Completed absolute observation forms were posted to Geoscience Australia where they were reduced and used to calibrate the variometer data.

Data were retrieved from the QNX data acquisition system every 10 minutes using *rsync over ssh* in near real-time using the network connection.

The Control House containing the variometer electronics was maintained at a temperature of about 23°C. The temperature control unit combined both heating and cooling. The DMI FGE magnetometer electronics temperature was 27.6 \pm 0.7°C during the year. During October-November it rose as high as 30.7°C. The DMI fluxgate electronics temperatures had a typical daily variation of less than 0.25°C in January, when temperature control was at its best, and 1.5°C in October-November when temperature control was at its worst.

There were three phases of temperature stability during the year, tantalisingly similar in timing to the three phases of FCheck behaviour. No doubt there is some direct or indirect connection.

The DMI sensor, although buried underground, varied between 27.6°C and 33.5°C during the year, in accordance with the seasons in long periods, and probably with the barometric pressure systems in short periods. Daily variations were about 0.25°C.

The DMI FGE magnetometer maintained stable baselines throughout the year, except for the frequent transitions between the two metastable states. It is suspected that observation errors, and insufficient training, may be responsible for some decline in baseline stability compared to previous years.

From late in 2004, the DMI FGE variometer has shown frequent shifts amounting to 1 nT in F, sometimes several times per day. The shift always had the same character: a slow onset and decay of about 5 minutes; always of the same magnitude and sign, and was stable in either the shifted or un-shifted state. The occasional sets of absolute observations in early 2005 that straddled a shift seemed to indicate that no component was shifted by more than 1nT, indicating that the problem was not serious. The shifts began when the GSM-90 variometer and new computer were installed during the November 2004 maintenance visit. Although the pre-GSM-90 data (Geometrics 856) was noisier and such shifts not so obvious, no similar shifts were apparent before the visit. The source of this problem has not been resolved.

Data losses at Kakadu in 2006 are identified in Table A.1.

Significant events

- 2006-02-19 Rory Lynch's last observation and observatory visit before leaving the area for new employment.
- 2006-05-15 to 05-19. Visit by LJW for normal maintenance and to train new observer. Discovered that a tree had fallen onto the Absolute Shelter, following Cyclone Monica Apr 17. The roof was crushed to just above

Pier A, but the pier was not damaged. The Control Hut and variometer pits were not damaged.

Observations were made at the external tripod reference site Pier E to constrain baselines. Instrument comparisons and tests were made on Pier E.

Kristine Seeleither was trained as a new observer (later decided not to accept the position).

- 2006-05-17 06:00 Commence applying the INTERMAGNET filter to real-time delivery of 1-minute data. 05:30-06:15 Vehicles in area to clean up fallen trees.
- 2006-05-18 06:10-06:30 Removal of fallen tree from Absolute Shelter.
- 2006-06-03 to Jun 04, removal of trees overhanging Control Hut and Absolute Shelter.
- 2006-06-07 Builder (Tony Hergenhan) removed damaged roof from Absolute Shelter and repaired brickwork.
- 2006-06-13 Absolute Shelter repairs to brickwork and wooden structure completed, fallen trees removed with assistance from Rangers. Further tree removal may be required (consult Extreme Garden Care).
- 2006-06-19 Absolute Shelter repairs completed.
- 2006-07-05 Commence 1-second real-time data delivery to Ionospheric Prediction Service.
- 2006-09-13 to 09-18. Visit by LJW. Termite damage noted in the Control Hut. Pest treatment has been arranged through Regional Pest Control. Absolute Shelter appears in good condition following repairs. Pier differences between A and E suggest that no magnetic change has occurred to Pier A following repairs. Absolute observations on A, and corrected observations on E in May agree with previous observations in February, suggesting stable baselines from Feb to Sep.
- 2006-09-14 to 09-16. Andy Ralph's training observations, supervised by LJW, beginning his role as local observer.

Data distribution

Recipient	Status	Sent
1-second values		
IPS Radio and Space Services	preliminary	real time
1-minute values		
INTERMAGNET	preliminary	real time
INTERMAGNET	definitive	2007
Monthly mean values		
Ørsted Satellite Project	preliminary	monthly
Table 1.4. Distribution of 2006 of	lata.	

Annual mean values

The annual mean values for Kakadu are set out in Table 1.5 and displayed with the secular variation in Figure 1.2.

Hourly mean values

Plots of the hourly mean values for Kakadu 2006 data are shown in Figure 1.3.

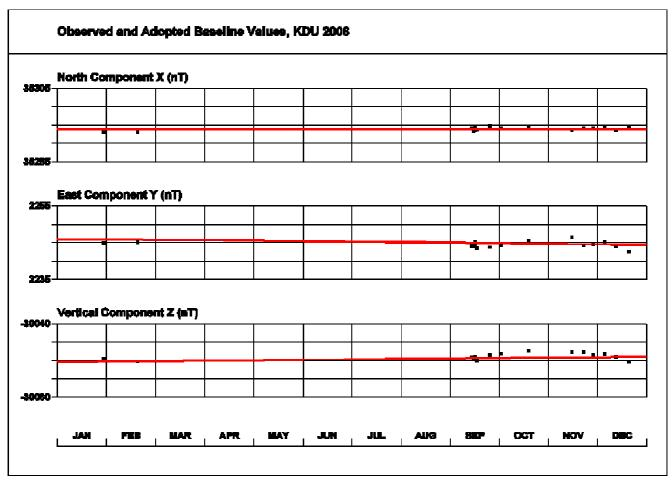


Figure 1.1. Kakadu baseline plots.

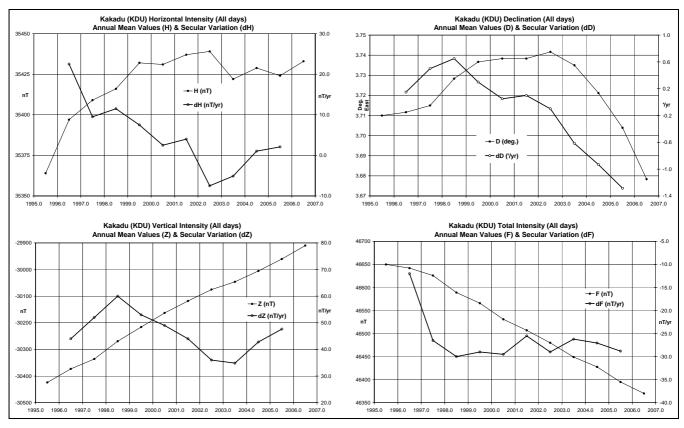
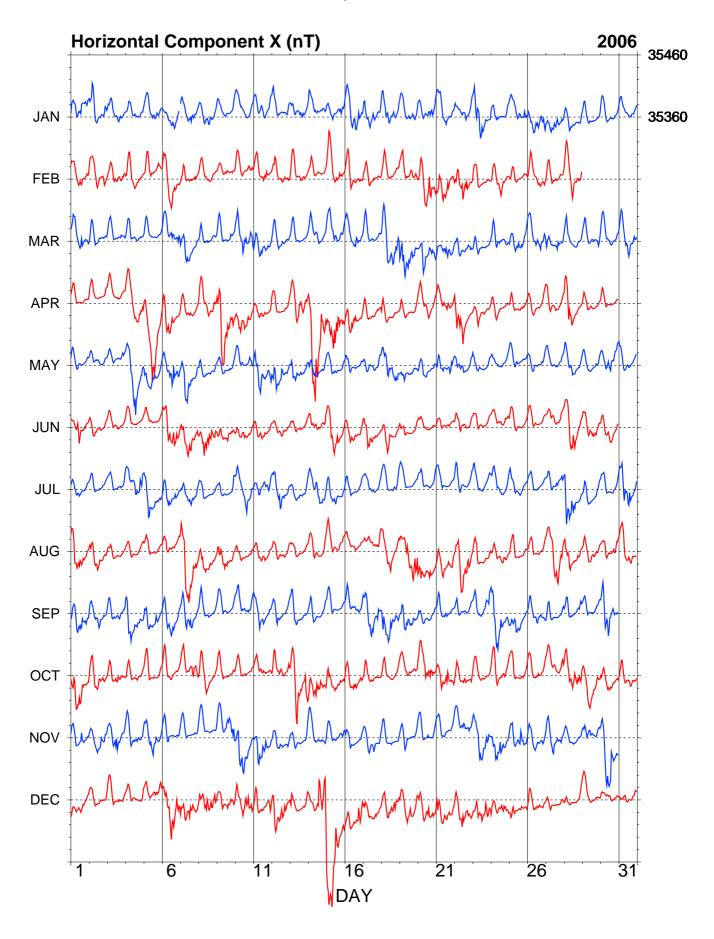
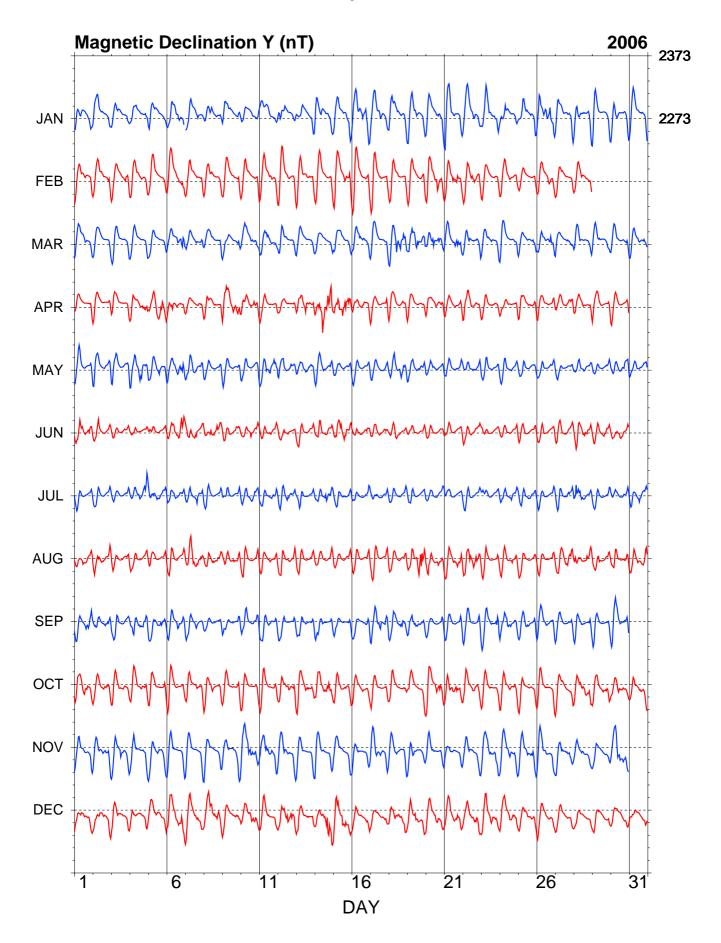


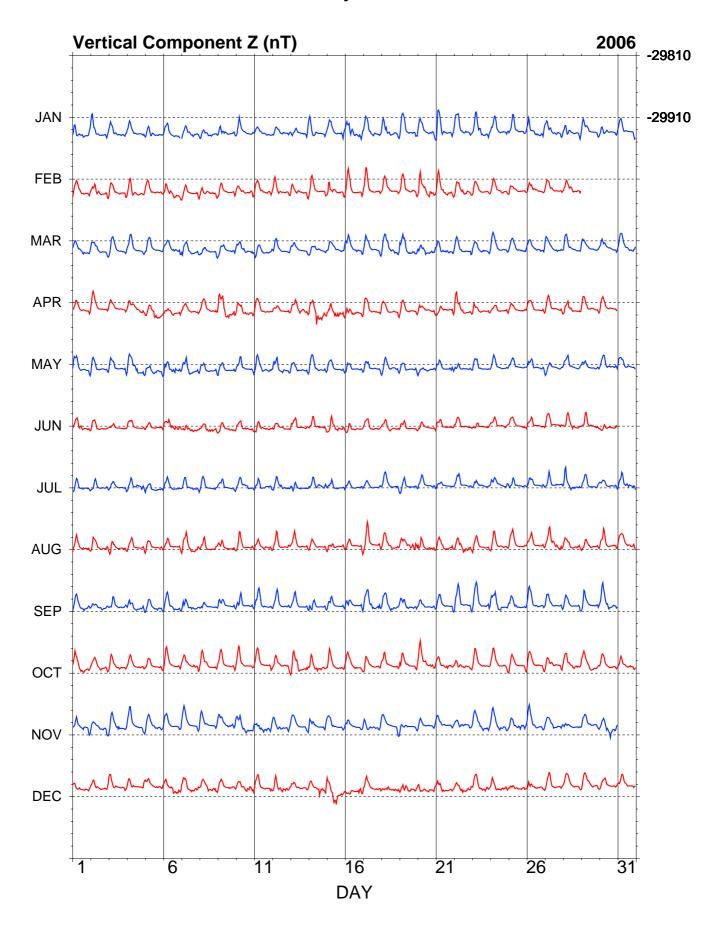
Figure 1.2. Annual mean values and secular variation for H, D, Z and F measured at Kakadu.

Year	Days		D		I	Н	Х	Y	Z	F	Elements
		(°	')	(°	')	(nT)	(nT)	(nT)	(nT)	(nT)	
1995.583	А	3	42.6	-40	42.4	35364	35290	2288	-30424	46650	ABZ
1996.728	А	3	42.7	-40	37.9	35397	35323	2292	-30373	46642	ABZ
1997.455	А	3	42.9	-40	35.3	35409	35334	2294	-30336	46626	ABZ
1998.5	А	3	43.7	-40	31.2	35416	35341	2303	-30269	46589	ABZ
1999.5	А	3	44.2	-40	27.4	35432	35357	2309	-30216	46566	ABZ
2000.5	А	3	44.3	-40	24.5	35431	35356	2310	-30163	46531	ABZ
2001.5	А	3	44.3	-40	21.7	35437	35362	2310	-30118	46507	ABZ
2002.5	А	3	44.5	-40	19.1	35439	35364	2312	-30075	46480	ABZ
2003.5	А	3	44.1	-40	18.3	35422	35347	2308	-30046	46449	ABZ
2004.5	А	3	43.3	-40	15.7	35429	35354	2299	-30005	46428	ABZ
2005.5	А	3	42.2	-40	13.4	35424	35350	2288	-29960	46395	ABZ
2006.5	А	3	40.7	-40	10.1	35433	35360	2273	-29910	46370	ABZ
1995.583	Q	3	42.7	-40	41.8	35376	35302	2290	-30425	46660	ABZ
1996.728	Q	3	42.8	-40	37.6	35403	35328	2292	-30372	46646	ABZ
1997.455	Q	3	42.9	-40	34.7	35419	35345	2295	-30335	46634	ABZ
1998.5	Q	3	43.6	-40	30.7	35426	35351	2303	-30269	46596	ABZ
1999.5	Q	3	44.2	-40	26.9	35442	35367	2310	-30215	46573	ABZ
2000.5	Q	3	44.3	-40	23.7	35446	35370	2312	-30161	46541	ABZ
2001.5	Q	3	44.4	-40	20.9	35452	35376	2312	-30116	46517	ABZ
2002.5	Q	3	44.5	-40	18.4	35454	35378	2313	-30074	46491	ABZ
2003.5	Q	3	44.2	-40	17.4	35439	35363	2309	-30043	46459	ABZ
2004.5	Q	3	43.3	-40	15.0	35441	35366	2301	-30003	46435	ABZ
2005.5	Q	3	42.3	-40	12.7	35436	35362	2290	-29959	46403	ABZ
2006.5	Q	3	40.7	-40	09.6	35442	35369	2274	-29909	46376	ABZ
1995.583	D	3	42.4	-40	43.1	35350	35276	2286	-30426	46641	ABZ
1996.728	D	3	42.7	-40	38.3	35389	35315	2291	-30373	46636	ABZ
1997.455	D	3	42.8	-40	36.1	35393	35319	2292	-30337	46615	ABZ
1998.5	D	3	43.6	-40	32.8	35385	35310	2300	-30273	46568	ABZ
1999.5	D	3	44.2	-40	28.5	35411	35336	2308	-30218	46552	ABZ
2000.5	D	3	44.2	-40	26.0	35403	35328	2307	-30166	46512	ABZ
2001.5	D	3	44.2	-40	23.1	35410	35335	2307	-30121	46488	ABZ
2002.5	D	3	44.5	-40	20.4	35416	35341	2311	-30077	46464	ABZ
2003.5	D	3	44.0	-40	19.8	35396	35321	2305	-30050	46431	ABZ
2004.5	D	3	43.2	-40	16.9	35407	35332	2297	-30008	46412	ABZ
2005.5	D	3	42.2	-40	14.5	35404	35330	2286	-29963	46381	ABZ
2006.5	D	3	40.8	-40	10.9	35419	35346	2273	-29911	46359	ABZ
T.L. 17	A 1	- 1			41					10:41	1 (1

Table 1.5. Annual mean values calculated using the monthly mean values over **All** days, the 5 International **Quiet** days and the 5 International **Disturbed** days in each month. Plots of these data with secular variation in H, D, Z and F are shown in Figure 1.2.







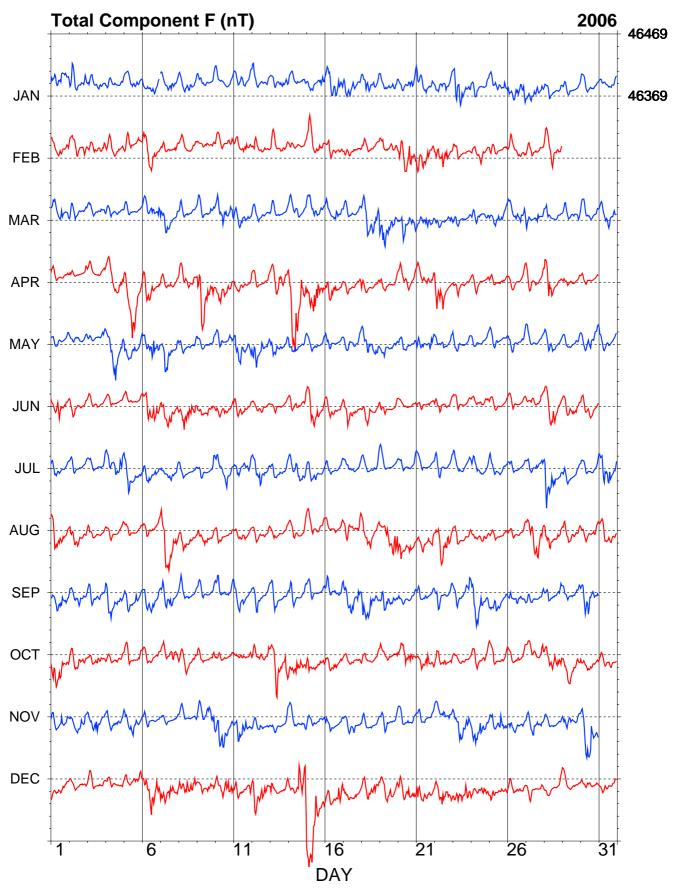


Figure 1.3. Hourly mean values in X, Y, Z and F measured at Kakadu.

2. Charters Towers

Charters Towers is approximately 120 km southwest of Townsville in north Queensland. The Charters Towers magnetic observatory is located at Towers Hill, 1.7 km southwest of the town centre, in an area leased to Geoscience Australia by the Charters Towers City Council.

The observatory comprises:

- a disused gold mine tunnel approximately 100 m into the northern side of Towers Hill, which houses the variometers;
- a VSAT communications dish outside the tunnel, and;
- an Absolute Shelter on a hillside approximately 250 m to the west of the tunnel.

Continuous magnetic-field recording commenced at the observatory in June 1983. A detailed history is given in Hopgood and McEwin (1997).

Variometers

The variometers used during 2006 are described in Table 2.2.

The DMI FGE fluxgate sensor was installed on a concrete block in the mine tunnel. Before installation its scale-values, relative sensor alignments and temperature sensitivities were determined at the magnetometer calibration facility at Canberra observatory.

The total-field variometer sensor was suspended from the ceiling of the tunnel. The digital output from this instrument was input directly to the acquisition computer. The PPM variometer served as both an FCheck and a backup, should any one of the channels of the fluxgate variometer become unserviceable.

Although not actively controlled, the temperature within the tunnel where the variometers were located varied very little over the year – from about 27°C in winter to about 29°C in summer. There was no discernible diurnal temperature variation in the tunnel. The control electronics associated with the variometers (with the exception of the DMI fluxgate magnetometer electronics) were housed in an air-conditioned (for cooling) room in an adjacent arm of the tunnel.

Time was taken from the acquisition computer system clock. The computer did not have an attached external GPS clock. On weekdays the PC clock was checked and set remotely from Geoscience Australia in Canberra.

Data files were telemetered from Charters Towers to Geoscience Australia through a network. The data transfer delay time was 10 minutes.

The variometer and recording systems were powered by 240VAC mains, backed up by a PowerTech UPS with sufficient capacity to power the system for up to four hours.

Absolute instruments

Variometers were calibrated by weekly absolute observations on Pier C in the absolute shelter. The principal absolute magnetometers used and their adopted corrections for 2006 are described in Table 2.3.

At the 2006 mean magnetic field values at Charters Towers the D, I and F corrections translate to corrections of:

 $\Delta X = 0.0nT$ $\Delta Y = 0.0nT$ $\Delta Z = 0.0nT$

These instrument corrections have been applied to the data described in this report.

IAGA code:	СТА				
Commenced operation:	June 1983				
Geographic latitude:	20° 05' 25" S				
Geographic longitude:	146° 15' 51" E				
Geomagnetic latitude:	-27.84°				
Geomagnetic longitude:	220.99°				
K 9 index lower limit:	300 nT				
Principal pier:	Pier C				
Pier elevation (top):	370 m AMSL				
Principal reference mark:	Post Office spire				
Reference mark azimuth:	34° 40' 45"				
Reference mark distance:	1.75 km				
Observer:	J.M. Millican				

Table 2.1. Key observatory data. Geographic coordinates are derived using the Geodetic Datum of Australia 1994 (GDA 94); geomagnetic coordinates are based on the IGRF 2005.0 model updated to 2006.5.

2 component veriemeter	DMLECE (Version C)
3-component variometer:	DMI FGE (Version G)
Serial number:	E0227/S0210
Type:	non-suspended; linear fluxgate
Orientation:	NW, NE, Z
Acquisition interval:	1 s
Resolution:	0.1 nT
A/D converter:	ADAM 4017 module (±5V)
Total-field variometer:	GEM Systems GSM-90
Serial number:	4081420/42178
Type:	Overhauser effect
Acquisition interval:	10 s
Resolution:	0.01 nT
Data acquisition system:	GDAP: PC-104 computer, QNX OS
Timing:	Acquisition PC clock
Communications:	TCP/IP (until mid-May)
Table 2.2 Manuatia marine	VSAT link (after mid-May)

Table 2.2. Magnetic variometers.

DI fluxgate:	DMI
Serial number:	DI0036
Theodolite:	Zeiss 020B
Serial number:	394050
Resolution:	0.1'
D correction:	0.00'
I correction:	0.00'
Total-field magnetometer:	GEM Systems GSM-90
Serial number:	3091318/91472
Type:	Overhauser effect
Resolution:	0.01 nT
Correction:	0.0 nT

Table 2.3. Absolute magnetometers and their adopted corrections for 2006. Instrument corrections are applied in the sense Standard = Instrument + correction.

Baselines

In 2006 the fluxgate variometer baseline drifts in X, Y and Z were within a 6, 10 and 4 nT range, respectively. The drifts were examined from an FCheck plot and, with reference to the PPM variometer, seem to have been mainly associated with fluxgate variometer baseline drifts.

At 21:45UT on 3 May, a steel rack inside the tunnel was moved, causing a variometer baseline jump. By examining the absolute observations and magnetogram, the jump value for X, Y and Z was determined to be:

dX = 4.3 nT, dY = 6.0 nT, dZ = 7.7 nT.

With drift corrections applied to the baselines, the standard deviations in the difference between absolute observations and the adopted final variometer model were:

	σ		σ
Х	0.8 nT	D	13"
Y	1.9 nT	Ι	4"
Ζ	0.7 nT	F	0.5 nT

With drift corrections applied FCheck varied within a 2 nT envelope. This is not unreasonably high as the baseline was calibrated against the absolute PPM and DIM, where the absolute PPM may have had 2 nT variations throughout 2006 (as the difference between absolute PPM and variometer PPM varied within about 2 nT).

Observed and adopted baseline values in X, Y and Z are shown in Figure 2.1.

Operations

The local observer performed most routine operations during the year, including:

- weekly absolute observations;
- weekly temperature measurement in tunnel;
- mailing the observation-sheet and log-sheet to GA.

Data losses at Charters Towers in 2006 are identified in Table A.2.

Significant events

2006-01-02 01:00 With JMM's assistance, trying to fix the telemetry problems that have been occurring.

Couldn't dynamically fix it using ifconfig en0/en1 up/down commands, but eventually talked JMM through using vi to change ref to en0->en1 and remove old reference to en1.

Rebooted yet again and had access for a while (other Telstra problems interfering as well). From now, there appears to be no functioning en0, but en1 is ok. Problem seems to have started last Friday just after 00:00 UT when seismic/mag telemetry failed probably after lightning. Reboots failed to fix the problem on Monday (I think). When the line was fixed seismic came back but not mag.

Resultant missing data:

09 Jan 00:04 - 23:35

- 11 Jan 05:14 single point
- 12 Jan 01:02 single point
- 2006-02-14 Commenced real-time data delivery to IPS.
- 2006-03-31 Noticed that NTP at CTA had failed added server 192.55.112.1 as well as 192.55.112.40 and restarted ntp, and it seemed to work.
- 2006-04-04 from 03:00 PC failed. no data from 03:00

2006-04-10 JMM replaced the QNX PC last Friday 7 Apr 2006, but no link to GA and no data came through. LM/PGC/JMM fiddled with cables etc. and eventually swapped the en1 cable to the only spare port in the hub, and voila - it came up and data started flowing. Between 03:36 and 03:50 I would say NTP corrected the time, although at 03:50 still no drift file entry had been made. At 03:30, CTA was 11.105s FAST.

There was also a problem with the "netstat -rn" output. It had 10.1.1.100 on lo0 strangely.

It appears that the hub port was damaged at the same time the computer was damaged last week. Also had to set up user "nobody" and script "pips" to get time pips for Jack.

faulty QNX returned to Canberra. S/N049CQ0096

- 2006-05-03 LM at CTA changed the network to VSAT. Lost some data about 07:00 (probably PGC testing the GPS clock). ntp probably won't work after the network changes so GM_GPS16 installed about 07:00, and worked ok (reboot required about 07:00 to reconnect to the system). IP changes soon to follow. ~21:45 BL change may be LM moving rack for VSAT installation
- 2006-05-04 Ethernet card for sat modem or something or other not compatible - VSAT will not be implemented yet, maybe in a week or so.
- 2006-05-04 Observations indicated a baseline shift. It may be due to a steel object (possibly a rack) inside the tunnel being moved. It happened at 21:45 03 May.
- 2006-05-17 06:00 commenced INTERMAGNET filtering of 1 minute RT data delivery
- 2006-07-05 00 commenced delivery of 1-second RT data to IPS
- 2006-08 plumbing repairs in tunnel are scheduled some time in August/September.
- 2006-11 modem sent to CTA
- 2006-12-03 ~23:30 Modem installed on ser1 and switched on for PPP connections

Data distribution

Recipient	Status	Sent								
1-second values										
IPS Radio and Space Services	preliminary	real time								
1-minute values										
INTERMAGNET	preliminary	real time								
INTERMAGNET	definitive	2007								
Monthly mean values										
Ørsted Satellite Project	preliminary	monthly								
Table 2.4. Distribution of 2006 dat	Table 2.4. Distribution of 2006 data.									

Annual mean values

The annual mean values for Charters Towers are set out in Table 2.5 and displayed with the secular variation in Figure 2.2.

Hourly mean values

Plots of the hourly mean values for Charters Towers 2006 data are shown in Figure 2.3.

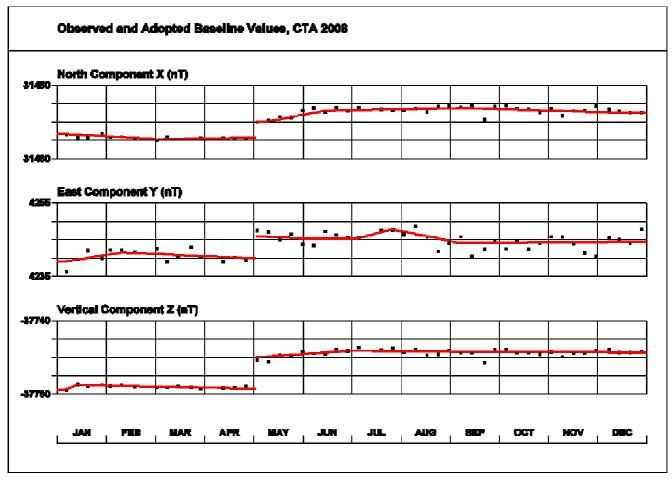


Figure 2.1. Charters Towers baseline plots.

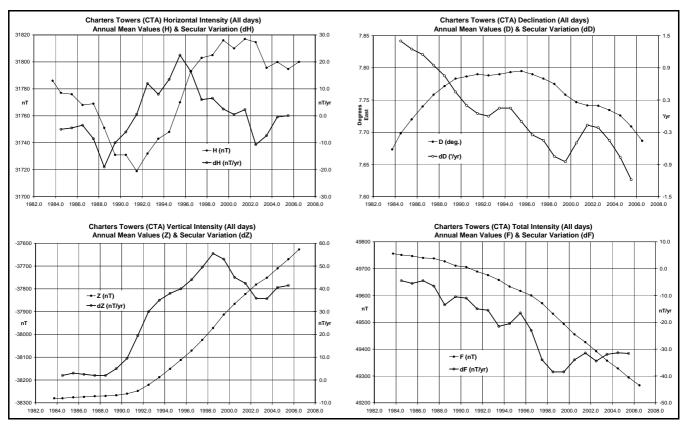
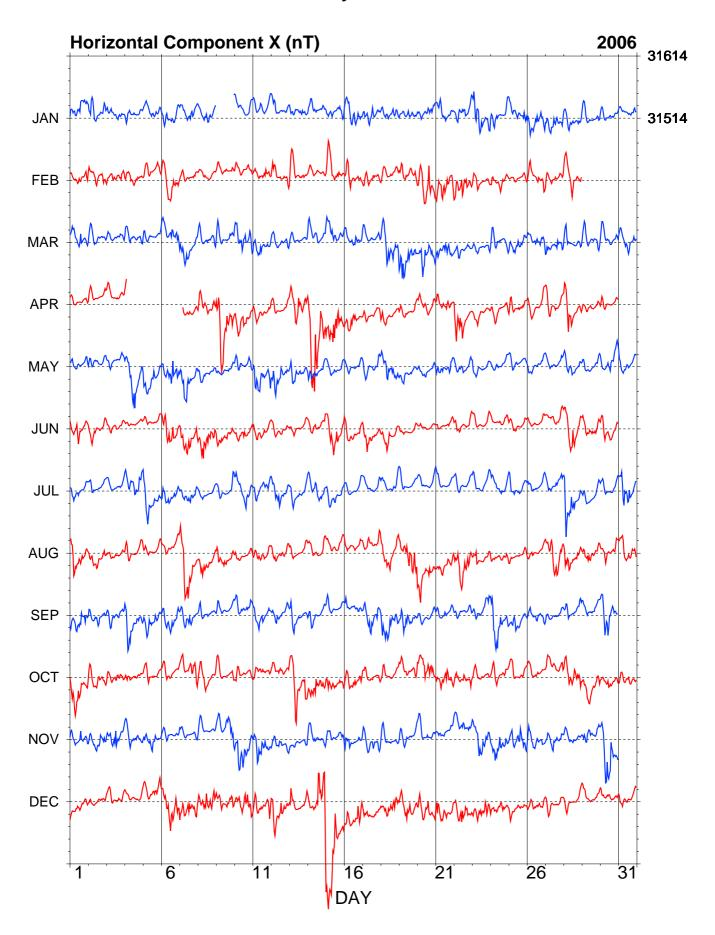


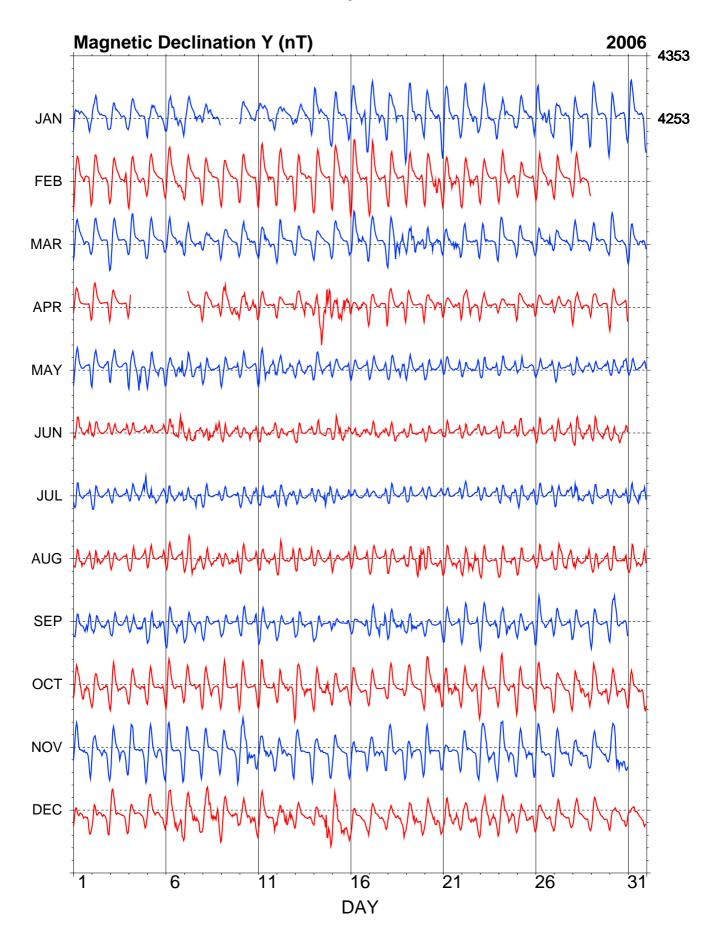
Figure 2.2. Annual mean values and secular variation for H, D, Z and F measured at Charters Towers.

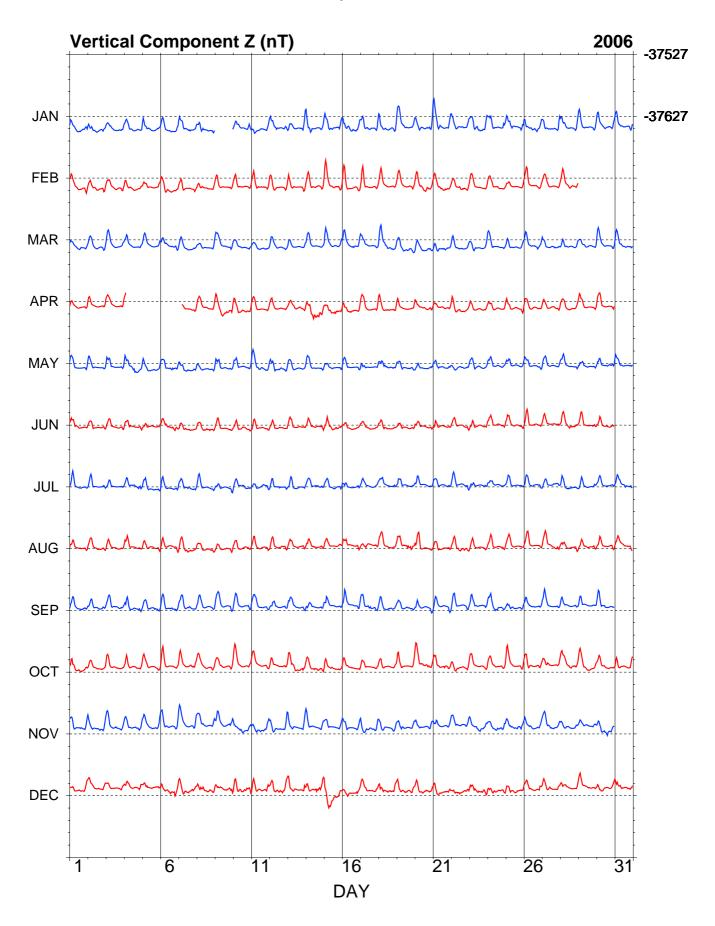
Year	Days		D	I	ŀ	H X	Y	Z	F	Elements
I cui	Duys	(°	·)		') (n'		(nT)	(nT)	(nT)	Liements
1983.729	А	7	40.4		7.7 317			-38280	49756	XYZ
1984.5	А	7	41.9		8.2 317			-38280	49751	XYZ
1985.5	A	7	43.2		8.0 317			-38276	49747	XYZ
1986.5	A	7	44.4		8.4 317			-38274	49740	XYZ
1987.5 1988.5	A A	7 7	45.5 46.3		8.2 317 9.2 317			-38271 -38270	49738 49727	XYZ XYZ
1988.5	A A	7	40.3		0.1 317			-38270	49727 49711	XYZ
1990.5	A	7	47.2		9.8 317			-38260	49706	XYZ
1991.5	A	7	47.4		9.8 317			-38248	49689	XYZ
1992.5	A	7	47.3		8.0 317			-38221	49676	XYZ
1993.5	А	7	47.4		5.9 317			-38188	49658	XYZ
1994.5	А	7	47.6		4.1 317			-38151	49633	XYZ
1995.5	Α	7	47.7		1.1 317			-38112	49617	XYZ
1996.5	А	7	47.4		3.1 317			-38071	49600	XYZ
1997.5	A	7	47.0		5.5 318			-38024	49571	XYZ
1998.5	A	7	46.5		318			-37972	49532	XYZ
1999.5	A	7	45.5		9.8 318			-37913	49494	XYZ
2000.5 2001.5	A A	7 7	44.8 44.5		8.0 318 5.8 318			-37866 -37823	49455 49426	ABZ ABZ
2001.5	A A	7	44.5		4.0 318			-37823	49420	ABZ
2002.5	A	7	44.1		3.7 317			-37751	49352	ABZ
2004.5	A	7	43.6		1.6 318			-37710	49328	ABZ
2005.5	A	7	42.5		0.1 317			-37670	49294	ABZ
2006.5	А	7	41.2		7.9 318			-37627	49265	ABZ
1983.729	Q	7	40.7	-50 1	7.0 317	797 31512	4249	-38278	49761	XYZ
1985.5	Q	7	43.2		7.4 317			-38274	49752	XYZ
1986.5	Q	7	44.4		7.8 317			-38272	49745	XYZ
1987.5	Q	7	45.5	-50 1	7.7 317	776 31486	4289	-38269	49742	XYZ
1988.5	Q	7	46.4		8.3 317			-38268	49733	XYZ
1989.5	Q	7	47.0		9.1 317			-38265	49719	XYZ
1990.5	Q	7	47.3		8.8 317			-38257	49714	XYZ
1991.5	Q Q	7	47.3		8.6 317			-38244	49698	XYZ
1992.5 1993.5	Q	7 7	47.4 47.4		7.1 317 5.3 317			-38218 -38185	49683 49663	XYZ XYZ
1993.5	Q Q	7	47.4 47.6		3.2 317 3.2 317			-38183	49663	XYZ
1994.5	Q	7	47.0		0.4 317			-38148	49640	XYZ
1996.5	Q	7	47.4		7.7 317			-38070	49603	XYZ
1997.5	Q	, 7	46.9		.9 318			-38023	49576	XYZ
1998.5	Q	7	46.4		.5 318			-37971	49537	XYZ
1999.5	Q	7	45.5	-49 5	9.3 318	325 31534	4296	-37911	49499	XYZ
2000.5	Q	7	44.8		7.2 318			-37864	49461	ABZ
2001.5	Q	7	44.6		4.9 318			-37821	49433	ABZ
2002.5	Q	7	44.5		3.2 318			-37780	49400	ABZ
2003.5	Q	7	44.2		2.7 318			-37749	49365	ABZ
2004.5 2005.5	Q	7 7	43.6 42.6		0.9 318 9.4 318			-37708	49334 49300	ABZ
2005.5	Q Q	7	42.0		9.4 318 7.4 318			-37668 -37625	49300 49269	ABZ ABZ
1983.729	D	7	39.9		8.7 317			-38281	49746	XYZ XVZ
1984.5 1985.5	D D	7 7	41.8 43.1		9.4 317 8.9 317			-38283 -38277	49740 49739	XYZ XYZ
1985.5	D	7	43.1		9.3 317			-38276	49739	XYZ
1987.5	D	7	45.4		8.9 317			-38272	49732	XYZ
1988.5	D	7	46.3		0.4 317			-38274	49716	XYZ
1989.5	D	7	46.9		2.2 316			-38272	49693	XYZ
1990.5	D	7	47.1		1.1 317			-38263	49693	XYZ
1991.5	D	7	47.4		1.8 316			-38253	49672	XYZ
1992.5	D	7	47.3		9.5 317			-38225	49663	XYZ
1993.5	D	7	47.4		7.2 317			-38191	49648	XYZ
1994.5	D	7	47.6		5.1 317			-38154	49624	XYZ
1995.5	D	7	47.7		2.0 317			-38114	49609	XYZ
1996.5	D	7	47.4		3.6 317			-38072	49595	XYZ XYZ
1997.5 1998.5	D D	7 7	47.0 46.5		5.4 317 4.4 317			-38026 -37976	49563 49520	XYZ XYZ
1998.5	D D	7	46.5 45.5		.0 317			-37976	49520 49484	XYZ
2000.5	D	7	44.8		9.7 317			-37870	49440	ABZ
_000.0	Þ	,	11.0	· · · ·	517		1204	57070	12110	1122

2001.5	D	7	44.3	-49	57.2	31792	31502	4281	-37826	49412	ABZ
2002.5	D	7	44.5	-49	55.3	31793	31503	4283	-37784	49380	ABZ
2003.5	D	7	43.9	-49	55.1	31772	31483	4275	-37755	49345	ABZ
2004.5	D	7	43.4	-49	52.8	31780	31491	4271	-37713	49318	ABZ
2005.5	D	7	42.4	-49	51.3	31774	31487	4261	-37673	49283	ABZ
2006.5	D	7	41.2	-49	48.6	31787	31501	4252	-37629	49258	ABZ

Table 2.5. Annual mean values calculated using the monthly mean values over All days, the 5 International Quiet days and the 5 International Disturbed days in each month. Plots of these data with secular variation in H, D, Z and F are shown in Figure 2.2.







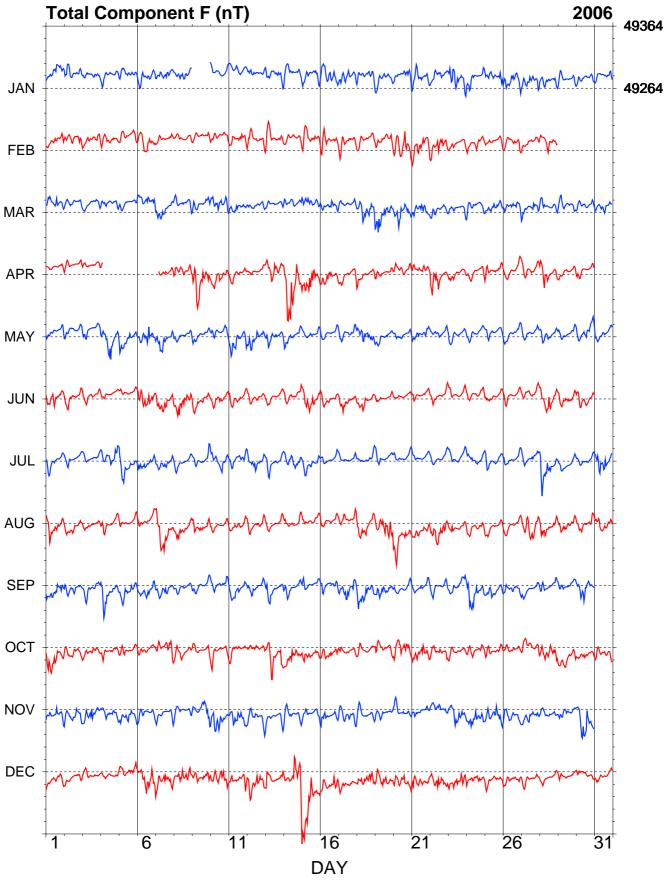


Figure 2.3. Hourly mean values in X, Y, Z and F measured at Charters Towers.

3. Learmonth

The Learmonth magnetic observatory is located on North West Cape, about 1100 km north of Perth and 35 km from Exmouth in Western Australia. The magnetic observatory is collocated with the Learmonth Solar Observatory, which is jointly staffed by IPS Radio and Space Services and the US Air Force. The observatory complex is situated on coastal sand dunes bordering the Exmouth Gulf.

The observatory consists of:

- three underground vaults located on IPS land, housing variometer sensors and control equipment;
- an Absolute Shelter located on RAAF land, and;
- an external station on RAAF land.

Variometers

The variometers used during 2006 are described in Table 3.2.

The recording equipment, some of the variometer electronic control equipment, and back-up power were housed in the Radio Solar Telescope Network (RSTN) building of the Solar Observatory. Until 22 November the fluxgate sensor was housed in a 600×600×800 mm underground concrete vault with the fluxgate electronics housed in another small underground plastic vault. The PPM sensor was located in a third underground polyethylene cylindrical vault (600 mm diameter) which was situated about 10 m from the fluxgate vault. All vaults were covered with local sand or gravel and some had foam insulation to minimize diurnal temperature fluctuations.

On 23 November the magnetometers and control electronics were moved into three new semi-underground concrete vaults, each 800×800×800 mm, lying in a north-south line about 110 m from the RSTN building. The vaults are about 7 m apart. The fluxgate sensor was moved into the northernmost vault with the control electronics in the central vault. A new GSM-90 total-field sensor was installed in the southernmost vault with its electronics in the central vault.

An underground cable conduit carries analogue data from the magnetometer sensors to the central vault, and 12 V power and digital data from the central vault to the RSTN building. The variometer and recording system are powered by 240 VAC mains power. The equipment is protected from power outages and surges by an uninterruptible power supply.

Absolute instruments

The principal absolute magnetometers used at Learmonth and their adopted corrections for 2006 are described in Table 3.3.

Absolute instrument comparisons were made at LRM on 10 and 11 April using travelling reference instruments B0610H/160459 and GSM90_003985/11690. Instrument differences were measured as 0.0', -0.1', 0.3 nT in D, I and F respectively in the sense (Travelling reference instruments) - (Learmonth instruments). The adopted difference between the LRM instruments and the International average (as defined by observations at IAGA instrument workshops) is given in Table 3.3. At the 2006 mean magnetic field values at Learmonth these D, I, and F corrections translate to corrections of:

 $\Delta X = -2.6 \text{ nT}$ $\Delta Y = 0.0 \text{ nT}$ $\Delta Z = -1.7 \text{ nT}$

These corrections have been applied to all LRM 2006 final data.

IAGA code:	LRM
Commenced operation:	November 1986
Geographic latitude:	22° 13' 19" S
Geographic longitude:	114° 06' 03" E
Geomagnetic latitude:	-32.22°
Geomagnetic longitude:	186.51°
K 9 index lower limit:	300 nT
Principal pier:	Pier A
Pier elevation (top):	4 m AMSL
Principal reference mark:	West windsock
Reference mark azimuth:	283° 02' 18"
Reference mark distance:	not recorded
Observers:	S. Pryde (until 29 June) A. Brockman (from 3 July)

Table 3.1. Key observatory data. Geographic coordinates are derived using the Geodetic Datum of Australia 1994 (GDA 94); geomagnetic coordinates are based on the IGRF 2005.0 model updated to 2006.5.

2	DIALECE
3-component variometer:	DMI FGE
Serial number:	E0271/S0237
Type:	suspended; linear fluxgate
Orientation:	NW, NE, Z
Acquisition interval:	1 s
Resolution:	0.03 nT
A/D converter:	ADAM 4017 module (±5V)
Total-field variometer:	Geometrics 856
Serial number:	50708
Type:	Proton precession
Acquisition interval:	10 s
Resolution:	0.1 nT
Period in use:	until 23 November
Total-field variometer:	GEM Systems GSM-90
Serial number:	708729/21889
Type:	Overhauser effect
Acquisition interval:	10 s
Resolution:	0.01 nT
Period in use:	from 23 November
Data acquisition system:	GDAP: PC-104 computer, QNX OS
Timing:	Accutime GPS clock
Communications:	IPS dedicated data line to Sydney then via the Internet to Canberra

Table 3.2. Magnetic variometers.

DI fluxgate:	Bartington MAG-01H
Serial number:	B0702H
Theodolite:	Zeiss 020B
Serial number:	312714
Resolution:	0.1'
D correction:	0.0'
I correction:	-0.2'
Total-field magnetometer:	GEM Systems GSM-90
Serial number:	3091316/761100
Туре:	Overhauser effect
Resolution:	0.01 nT
Correction:	0.0 nT

Table 3.3. Absolute magnetometers and their adopted corrections for 2006. Instrument corrections are applied in the sense Standard = Instrument + correction.

Baselines

The standard deviations in the weekly absolute observations from the final adopted variometer model and data were:

	σ		σ
Х	1.2 nT	D	29"
Y	4.3 nT	Ι	5"
Ζ	1.2 nT	F	1.2 nT

The X, Y, and Z baseline drifts amounted to less than 10 nT in any of these components throughout the year. There was about 5 nT variation in the difference between F measured with the fluxgate (final data model with drifts applied) and the variometer PPM throughout the year.

Observed and adopted baseline values in X, Y and Z are shown in Figure 3.1.

Operations

Absolute observations were performed weekly by Mr Stephen Pryde (SP) (until 29 June) and Dr Alan Brockman (from 3 July). Observational data were sent via the postal service to Geoscience Australia, where they were processed. Both observers were officers of IPS Radio and Space Service.

Variometer data were downloaded about every 3-10 minutes through the IPS network connection. One-minute data were then automatically processed to reported status, made available on the Geoscience Australia website, and sent to the Edinburgh INTERMAGNET GIN via e-mail.

Raw data were also provided to IPS Radio and Space Services via a direct serial link from the acquisition computer in the RSTN building. IPS applied nominal scale values and rotation parameters.

Data losses at Learmonth in 2006 are identified in Table A.3.

Significant events

- 2006-02-07 Data contamination 00:00 06:35
- 2006-03 New observer, Stephen Pryde, is having problems with absolute observations
- 2006-03-14 Received absolute obs of 7 March from Stephen Pryde. results are ok.
- 2006-03-27 04:39 variometer PPM fails, 05:33 PPM re-starts, sampling at 30s intervals.
- 2006-03-31 Reboot LRM at ~00:45 to recover GPS clock which was not connecting. John Kennewell rebooted the

computer 2 days before to try and get GdapIPS working again (maybe after fiddling to get the G856 working, as it had failed) PPM is now only every 30s. Restarting GdapClock did not work today, but the shutdown/restart worked, Time correction was 0.688 s.

- 2006-04-09 to 04-14 Maintenance visited to LRM by LJW Instrument comparisons, observer training, replace DIM battery 6v 1.3Ah C20. Remote reference station obs, check azimuths and instruments, PPM resets
 2006-04-10 PPM still sampling at 30 second intervals fails at
- 20:52
- 2006-04-11 03:23 Variometer PPM re-starts at 30 sec sampling interval

19:23 Variometer PPM stops

- 2006-04-12 04:28 Variometer PPM restarts at 10 sec sampling interval
- 2006-05-08 05:21 Stephen Pryde reported that there was a vehicle about 30 meters from vault.
- 2006-05-17 06:00 commence INTERMAGNET filtering of 1 minute reported quality real time data delivery. Observer reports that a crane will be on site on 18-19 May.
- 2006-05-18 Data contamination 02:50 03:50
- 2006-05-19 A black snake found near the absolute hut, hence no obs done this week
- 2006-06-16 Observation received. Previous one was on 12 May.
- 2006-06-20 Stephen Pryde reports a problem with PDA cable
- 2006-06-22 replacement PDA cable sent
- 2006-06-26 Stephen Pryde will be departing as geomag observer on 29 June
- 2006-07-03 Alan Brockman commences as new geomagnetic observer numerous problems with observations over the following months
- 2006-07-05 00:00 commence delivery of 1-second RT data to IPS (switch off 1 minute delivery to IPS)
- 2006-07-07 Received the faulty PDA cable
- 2006-07-14 01:46 communication to LRM lost appears en0 network port had stalled. John Kennewell powered off/on machine to reset the network port
- 2006-07-25 Expect a crane to be on site at LSO 26 July to perform some work on the 28ft antenna
- 2006-08-11 Three new variometer vaults completed
- 2006-11-06 Fire reduction work scheduled for vicinity of magnetometer vaults, data contamination 01:13 -01:15
- 2006-11-21 to 27 Nov AML/JWW maintenance visit to re-locate variometers to new vaults
- 2006-11-23 Relocating magnetometers to new vaults no data 01:00 23:59
- 2006-11-24 Installation in new vaults no data 00:00 09:00

Data distribution

Data distribution		
Recipient	Status	Sent
1-second values		
IPS Radio and Space Services	preliminary	real time
1-minute values		
INTERMAGNET	preliminary	real time
INTERMAGNET	definitive	2008
Monthly mean values		
Ørsted Satellite Project	preliminary	monthly
Table 3.4. Distribution of 2006 d	lata.	

Annual mean values

The annual mean values for Learmonth are set out in Table 3.5 and displayed with the secular variation in Figure 3.2.

Hourly mean values

Plots of the hourly mean values for Learmonth 2006 data are shown in Figure 3.3.

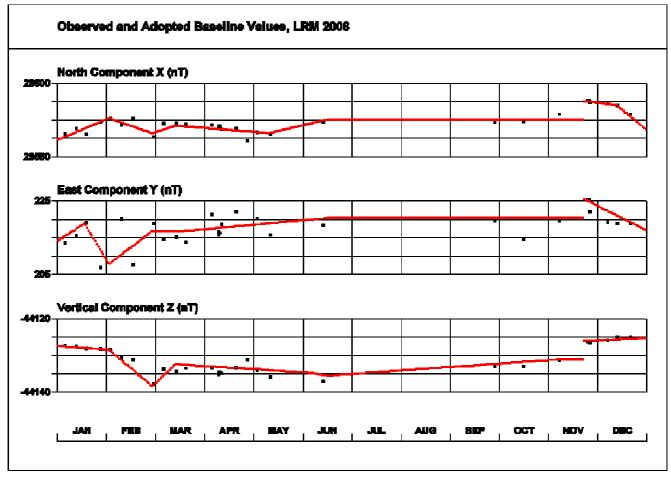


Figure 3.1. Learmonth baseline plots.

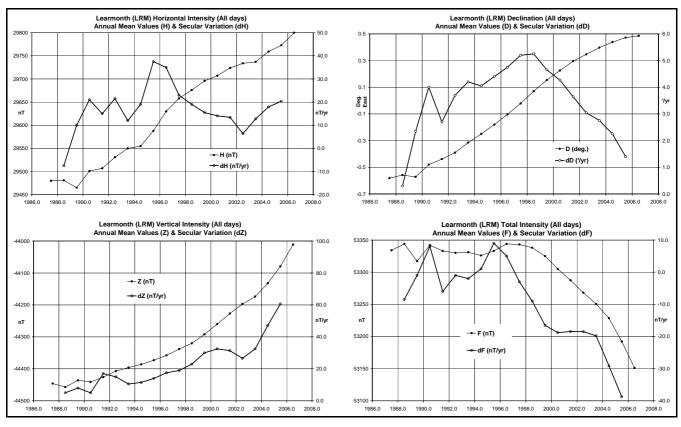
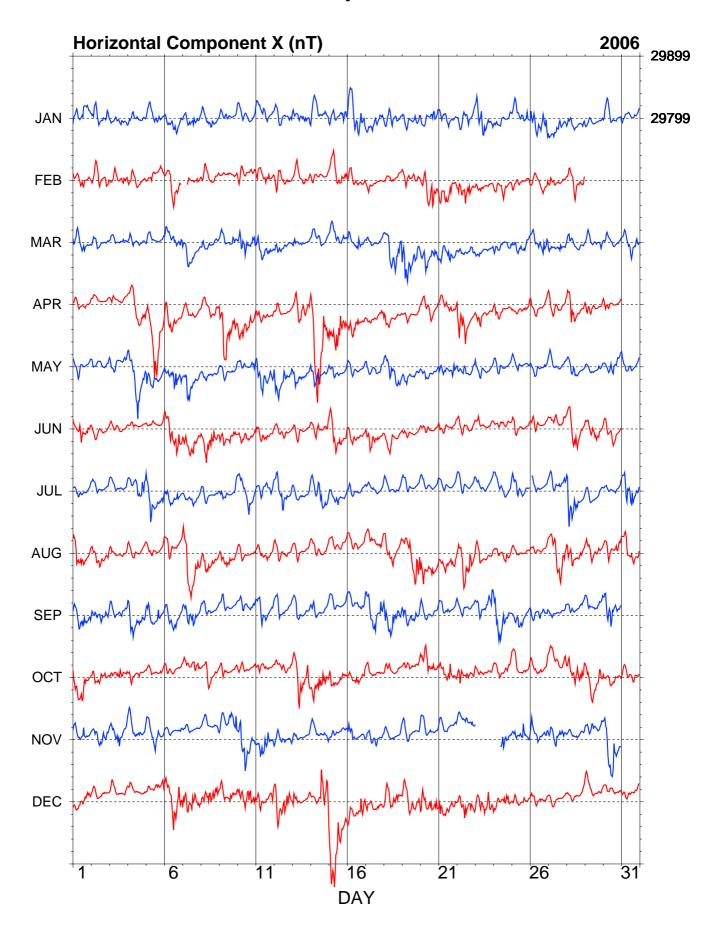
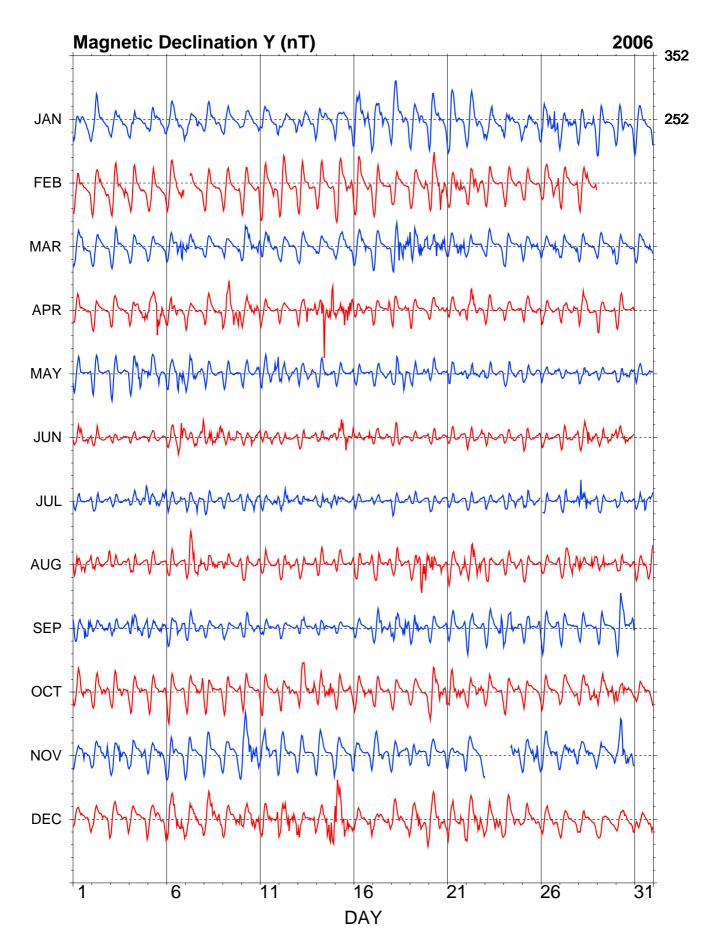


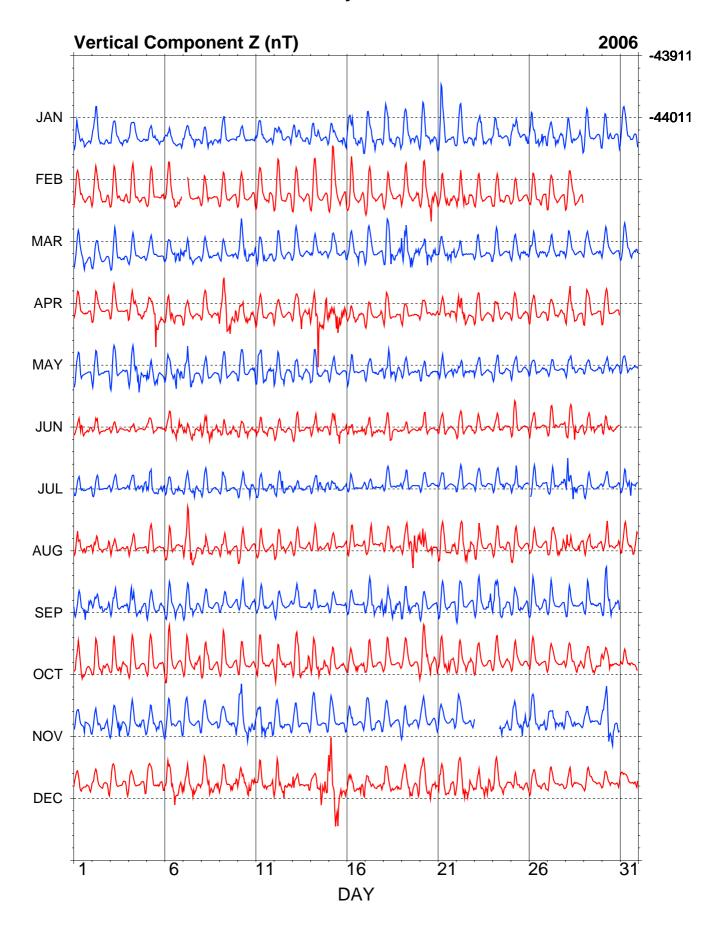
Figure 3.2. Annual mean values and secular variation for H, D, Z and F measured at Learmonth.

Year	Days		D		I	Н	X	Y	Z	F	Elements
		(°	')	(°	')	(nT)	(nT)	(nT)	(nT)	(nT)	
1987.5	А	-0	34.9	-56	26.7	29480	29478	-299	-44446	53334	DHZ
1988.5	А	-0	33.5	-56	27.0	29481	29479	-288	-44457	53344	DHZ
1989.5	А	-0	34.3	-56	27.1	29465	29464	-294	-44436	53317	DHZ
1990.5	А	-0	28.8	-56	25.4	29501	29500	-247	-44441	53342	DHZ
1991.5	А	-0	26.3	-56	24.5	29507	29506	-226	-44426	53333	DHZ
1992.5	А	-0	23.4	-56	22.6	29531	29530	-201	-44407	53330	DHZ
1993.5	А	-0	18.9	-56	21.2	29550	29549	-162	-44396	53331	DHZ
1994.5	А	-0	15.0	-56	20.5	29555	29555	-129	-44386	53326	DHZ
1995.5	А	-0	10.8	-56	18.2	29588	29588	-93	-44373	53333	DHZ
1996.5	А	-0	06.2	-56	15.5	29630	29630	-54	-44358	53344	DHZ
1997.5	А	-0	01.3	-56	13.3	29658	29658	-11	-44338	53343	DHZ
1998.5	А	0	04.2	-56	11.6	29676	29676	36	-44320	53338	DHZ
1999.5	А	0	09.2	-56	09.6	29696	29696	80	-44292	53325	ABZ
2000.5	А	0	13.5	-56	07.9	29707	29706	116	-44260	53305	ABZ
2001.5	А	0	17.7	-56	05.7	29724	29724	153	-44227	53287	ABZ
2002.5	А	0	20.8	-56	04.2	29734	29733	180	-44197	53268	ABZ
2003.5	Α	0	23.8	-56	03.1	29737	29736	206	-44174	53250	ABZ
2004.5	Α	0	26.3	-56	00.4	29759	29758	228	-44132	53229	ABZ
2005.5	Α	0	28.3	-55	57.8	29773	29772	245	-44079	53192	ABZ
2006.5	Α	0	29.1	-55	53.9	29800	29799	253	-44011	53151	ABZ
1987.5	Q	-0	34.8	-56	26.3	29486	29484	-299	-44445	53336	DHZ
1988.5	Q	-0	33.5	-56	26.3	29494	29492	-288	-44455	53349	DHZ
1989.5	Q	-0	34.3	-56	26.2	29481	29479	-294	-44433	53324	DHZ
1990.5	Q	-0	28.7	-56	24.5	29516	29515	-246	-44439	53348	DHZ
1991.5	Q	-0	26.2	-56	23.4	29527	29526	-225	-44423	53341	DHZ
1992.5	Q	-0	23.3	-56	21.7	29545	29544	-200	-44405	53336	DHZ
1993.5	Q	-0	18.8	-56	20.5	29561	29560	-162	-44394	53336	DHZ
1994.5	Q	-0	15.0	-56	19.7	29569	29569	-129	-44384	53332	DHZ
1995.5	Q	-0	10.8	-56	17.5	29600	29600	-93	-44371	53338	DHZ
1996.5	Q	-0	06.3	-56	15.2	29636	29635	-54	-44357	53346	DHZ
1997.5	Q	-0	01.3	-56	12.8	29667	29667	-11	-44338	53348	DHZ
1998.5	Q	0	04.1	-56	11.1	29686	29686	35	-44318	53342	DHZ
1999.5	Q	0	09.2	-56	09.0	29705	29705	80	-44290	53329	ABZ
2000.5	Q	0	13.5	-56	07.1	29719	29719	117	-44258	53311	ABZ
2001.5	Q	0	17.8	-56	05.0	29736	29736	154	-44225	53293	ABZ
2002.5	Q	0	20.8	-56	03.3	29748	29747	180	-44195	53274	ABZ
2003.5	Q	0	23.8	-56	02.2	29752	29751	206	-44171	53256	ABZ
2004.5	Q	0	26.3	-55	59.8	29770	29769	228	-44130	53233	ABZ
2005.5	Q	0	28.3	-55	57.2	29784	29783	245	-44078	53197	ABZ
2006.5	Q	0	29.1	-55	53.4	29808	29807	252	-44010	53154	ABZ
1987.5	D	-0	34.9	-56	27.3	29469	29467	-299	-44448	53329	DHZ
1988.5	D	-0	33.6	-56	28.2	29461	29459	-288	-44460	53335	DHZ
1989.5	D	-0	34.4	-56	29.0	29433	29431	-295	-44441	53303	DHZ
1990.5	D	-0	29.0	-56	26.7	29478	29477	-249	-44445	53332	DHZ
1991.5	D	-0	26.5	-56	26.5	29473	29472	-227	-44431	53318	DHZ
1992.5	D	-0	23.5	-56	24.1	29506	29505	-201	-44412	53320	DHZ
1993.5	D	-0	18.9	-56	22.3	29530	29529	-163	-44398	53322	DHZ
1994.5	D	-0	14.9	-56	21.6	29537	29537	-128	-44389	53318	DHZ
1995.5	D	-0	10.9	-56	19.1	29574	29574	-94	-44374	53326	DHZ
1996.5	D	-0	06.2	-56	16.0	29622	29622	-53	-44359	53340	DHZ
1997.5 1998.5	D D	-0 0	01.3	-56 -56	14.2 13.0	29643 29652	29643 29652	-11 36	-44340 -44322	53336 53326	DHZ DHZ
1998.5		0	04.2 09.3	-56 -56	13.0	29652 29677	29652 29677	36 81	-44322 -44295	53326	ABZ
	D D	0				29677 29679	29677 29679			53294	
2000.5 2001.5			13.4 17.6	-56 -56	09.5 07.2	29679	29679 29699	116 152	-44264 -44230	53294 53276	ABZ
2001.5 2002.5	D D	0 0	20.8	-56 -56	07.2 05.4	29699 29712	29699 29712	152 179	-44230 -44200	53276 53259	ABZ ABZ
2002.5 2003.5	D	0	20.8	-56 -56	05.4 04.5	29712	29712 29713	206	-44200 -44177	53259 53240	ABZ ABZ
2003.5 2004.5	D	0	25.8 26.3	-56 -56	04.5 01.6	29713	29713	208	-44177 -44135	53240	ABZ
2004.5 2005.5	D	0	26.5 28.3	-56 -55	01.6 58.9	29739 29754	29738 29753	227	-44135 -44082	53219	ABZ
2005.5	D	0	28.3 29.3	-55	56.9 54.6	29734	29733	243 253	-44082	53184	ABZ
2000.3	U	U	<i>11.3</i>	-55	54.0	27/0/	27/00	233	-44012	55145	ADL

 Table 3.5. Annual mean values calculated using the monthly mean values over All days, the 5 International Quiet days and the 5 International Disturbed days in each month. Plots of these data with secular variation in H, D, Z and F are shown in Figure 3.2.







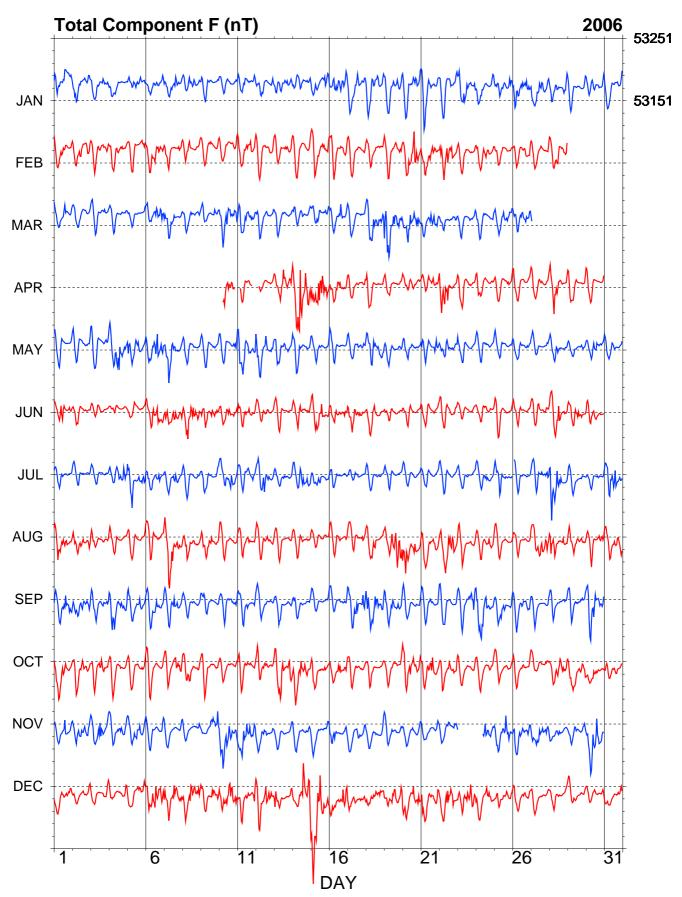


Figure 3.3. Hourly mean values in X, Y, Z and F measured at Learmonth.

4. Alice Springs

The Alice Springs magnetic observatory is located approximately 10 km south of Alice Springs in the Northern Territory, on the Sustainable Ecosystems Centre for Arid Zone Research operated by the Commonwealth Scientific and Industrial Research Organisation (CSIRO). The observatory is situated on an alluvial plain over tertiary sediments, overlying late Proterozoic carbonates and quartzites.

The observatory comprises:

- a 3×3m insulated air-conditioned concrete-brick Control House where recording instrumentation and control equipment are housed;
- a VSAT communications dish to the east of the Control House;
- a 3×3m roofed absolute shelter, 80 m southeast of the Control House, which encloses a concrete observation pier (Pier G), the top of which is 1277 mm above the concrete floor;
- two 300 mm diameter azimuth pillars about 85 m from the absolute shelter at approximate true bearings of 130° and 255°;
- and two small (1 m³) underground vaults located approximately 50 m north and 50 m east of the Control House in which the variometer sensors are housed.

Variometers

The variometers used during 2006 are described in Table 4.2.

The recording and variometer electronic control equipment were housed in the Control House. The DMI fluxgate sensor was housed in the eastern underground vault and the PPM sensor in the northern vault. The fluxgate vault was insulated inside with foam. Both vaults were covered with soil to minimize diurnal temperature fluctuations.

Absolute instruments

The principal absolute magnetometers used at Alice Springs and their adopted corrections for 2006 are described in Table 4.3. A Hewlett Packard H4300 Personal Data Assistant hand-held computer was used to communicate via the serial data port of the PPM.

Instrument comparisons, using the reference absolute instruments B0610H/160459 and GSM90_003985/11690, were performed at the Alice Springs observatory during May 2005. No comparisons were carried out in 2006. The adopted difference between the Alice Springs instruments and the International average (as defined by observations at IAGA instrument workshops) is given in Table 4.3. At the 2006 mean magnetic field values at Alice Springs these D, I, and F corrections translate to corrections of:

 $\Delta X = 0.2 \text{ nT}$ $\Delta Y = 0.0 \text{ nT}$ $\Delta Z = -0.3 \text{ nT}$

These corrections have been applied to all Alice Springs 2006 final data.

Baselines

The standard deviations in the 2006 weekly absolute observations from the final adopted variometer model and data were:

	σ		σ
Х	1.5 nT	D	9"
Y	1.3 nT	Ι	5"
Ζ	0.8 nT	F	1.0 nT

IAGA code:	ASP					
Commenced operation:	June 1	992				
Geographic latitude:	23°	45'	39.6" S			
Geographic longitude:	133°	53'	00.0" E			
Geomagnetic latitude:	-32.71	-32.71°				
Geomagnetic longitude:	208.21°					
K 9 index lower limit:	350 nT					
Principal pier:	Pier G					
Pier elevation (top):	557 m	AMSL				
Principal reference mark:	Pillar I	В				
Reference mark azimuth:	255°	00'	50"			
Reference mark distance:	85 m					
Observers:	W. Serone					
	S. Eva	ns				

Table 4.1. Key observatory data. Geographic coordinates are derived using the Geodetic Datum of Australia 1994 (GDA 94); geomagnetic coordinates are based on the IGRF 2005.0 model updated to 2006.5.

3-component variometer:	DMI FGE
1	E0306/S0261
Serial number:	E0300/S0201
Type:	suspended; linear fluxgate
Orientation:	NW, NE, Z
Acquisition interval:	1 s
Resolution:	0.03 nT
A/D converter:	ADAM 4017 module (±5V)
Total-field variometer:	GEM Systems GSM-90
Serial number:	4081419/42177
Туре:	Overhauser effect
Acquisition interval:	10 s
Resolution:	0.01 nT
Data acquisition system:	GDAP: PC-104 computer, QNX OS
Timing:	Trimble GPS clock
Communications:	VSAT link

Table 4.2. Magnetic variometers.

DI fluxgate:	DMI
Serial number:	DI0052
Theodolite:	Zeiss 020B
Serial number:	313887
Resolution:	0.1'
D correction:	0.0'
I correction:	0.0'
Total-field magnetometer:	GEM Systems GSM-90
Serial number:	2101216/306403
Type:	Overhauser effect
Resolution:	0.01 nT
Correction:	0.4 nT

Table 4.3. Absolute magnetometers and their adopted corrections for 2006. Instrument corrections are applied in the sense Standard = Instrument + correction.

Throughout the year the baseline drift for X was 38 nT, Y was 17 nT and Z was 11 nT. These drifts changed gradually during the year due to seasonal variations in a manner comparable to the 2005 drifts. There was about 10 nT variation in the difference between F measured with the fluxgate (final data model with drifts applied) and the variometer PPM for the period when PPM data were available.

Observed and adopted baseline values in X, Y and Z are shown in Figure 4.1.

Operations

In 2006 absolute observations were performed weekly by Warren Serone and Shaun Evans. Both the observers were Alice Springsbased officers of the Australian Centre for Remote Sensing (ACRES) of Geoscience Australia. ACRES has an office approximately 500 m from the observatory site. The operation of the observatory is checked twice weekly by Mr Serone. In 2006 magnetic data were downloaded to Geoscience Australia head office in Canberra by VSat connection every 10 minutes.

Data losses at Alice Springs in 2006 are identified in Table A.4.

Significant events

- 2006-03 VSAT dish installed during March. 2006-04-11 ONX computer sent to ASP (VSAT link up and modem responding to telnet) for installation 2006-04-20 Upgrade from DOS to QNX Gdap - commence realtime data at about 05:30 2006-05-10 01:40 UT Commence real-time data delivery to IPS 2006-05-17 06:00 commence INTERMAGNET filtering of 1 minute RT data delivery 2006-05-26 00:11 commence delivery of RT and daily data to WDC-C2 Kyoto University 2006-07-05 00:00 commence delivery of 1-second RT data to IPS 2006-07-20 01:30 changed IP address from 203.166.33.34 to 192.245.112.82 (only changed /etc/hosts then shutdown). Changeover worked smoothly except could only access through galah, not epoch. 2006-09-14 DIM sensor re-aligned and tightened before absolutes that day 2006-09-29 ~0340 Comms failed - WS checked as ASP and seems ok, powered off/on modem and still no coms. Later - ASCS see VSAT modem and ASP as up, but cannot traceroute anywhere from DCN or epoch.
- 2006-10-09 Connected to ASP via MCQ and ftp'd data back to GA to date still no real time

Data distribution

Recipient	Status	Sent
1-second values	preliminary	real time
IPS Radio and Space Services	premimary	ieai tille
1-minute values		
INTERMAGNET	preliminary	real time
WDC-C2	preliminary	real time
WDC-C2	preliminary	daily
INTERMAGNET	definitive	2007
Monthly mean values		
Ørsted Satellite Project	preliminary	monthly

Table 4.4. Distribution of 2006 data.

Annual mean values

The annual mean values for Alice Springs are set out in Table 4.5 and displayed with the secular variation in Figure 4.2.

Hourly mean values

Plots of the hourly mean values for Alice Springs 2006 data are shown in Figure 4.3.

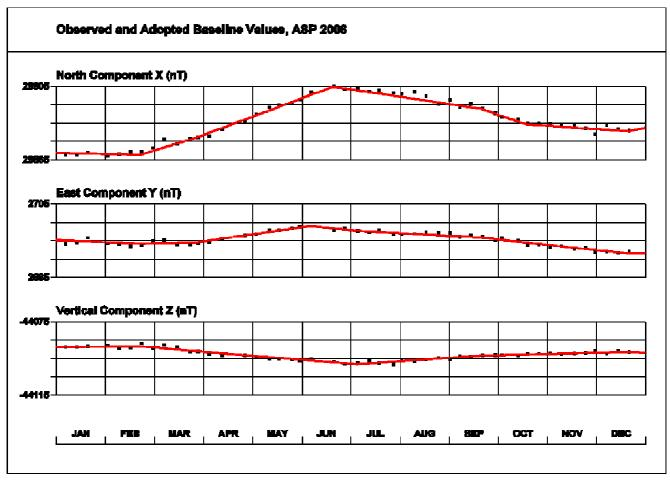


Figure 4.1. Alice Springs baseline plots.

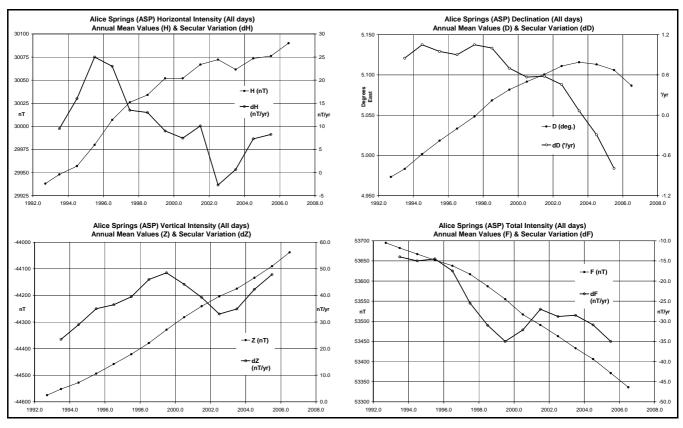
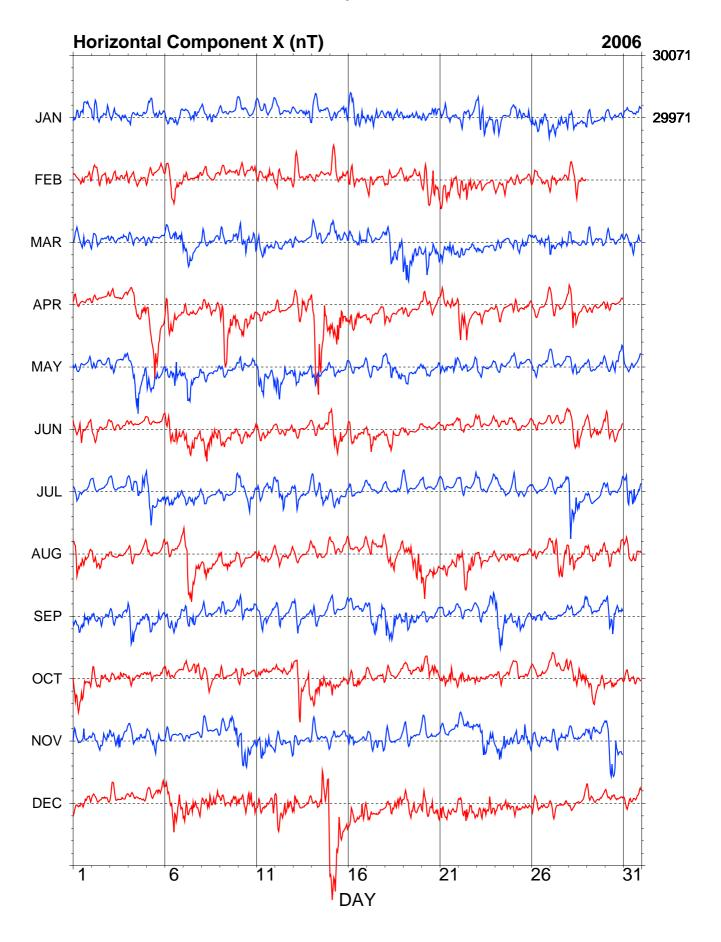
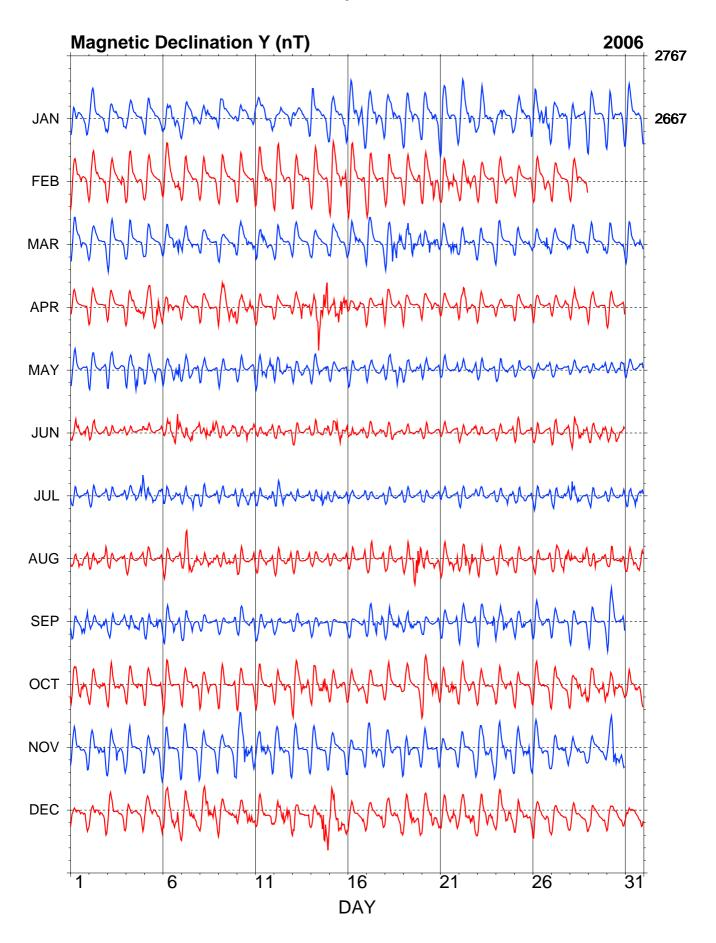


Figure 4.2. Annual mean values and secular variation for H, D, Z and F measured at Alice Springs.

Year	Days		D		I	Н	X	Y	Z	F	Elements
	·	(°	')	(°	')	(nT)	(nT)	(nT)	(nT)	(nT)	
1992.708	А	4	58.4	-56	06.8	29938	29825	2595	-44575	53695	XYZ
1993.5	А	4	59.0	-56	05.5	29948	29835	2601	-44552	53682	XYZ
1994.5	А	5	00.1	-56	04.1	29957	29843	2612	-44528	53667	XYZ
1995.5	А	5	01.1	-56	01.7	29980	29865	2623	-44494	53652	XYZ
1996.5	А	5	02.0	-55	59.0	30007	29892	2633	-44458	53638	XYZ
1997.5	А	5	02.9	-55	56.6	30026	29910	2642	-44421	53617	XYZ
1998.5	А	5	04.1	-55	54.7	30034	29917	2653	-44379	53587	XYZ
1999.5	А	5	04.9	-55	51.9	30052	29934	2662	-44329	53555	XYZ
2000.5	А	5	05.5	-55	50.2	30052	29934	2667	-44282	53517	XYZ
2001.5	А	5	06.0	-55	48.0	30067	29948	2673	-44241	53491	XYZ
2002.5	А	5	06.7	-55	46.3	30072	29953	2679	-44204	53463	XYZ
2003.5	А	5	07.0	-55	45.8	30062	29942	2681	-44175	53433	XYZ
2004.5	А	5	06.6	-55	44.9	30073	29954	2680	-44134	53406	XYZ
2005.5	А	5	06.4	-55	42.0	30076	29957	2677	-44090	53371	ABZ
2006.5	А	5	05.2	-55	39.4	30090	29971	2668	-44038	53336	ABZ
1992.708	Q	4	58.4	-56	06.0	29950	29838	2596	-44572	53700	XYZ
1993.5	Q	4	59.0	-56	04.8	29959	29845	2603	-44550	53686	XYZ
1994.5	Q	5	00.2	-56	03.3	29971	29857	2614	-44524	53672	XYZ
1995.5	Q	5	01.1	-56	01.0	29991	29876	2623	-44492	53656	XYZ
1996.5	Q	5	02.0	-55	58.6	30013	29897	2633	-44458	53640	XYZ
1997.5	Q	5	02.9	-55	56.0	30035	29919	2643	-44419	53621	XYZ
1998.5	Q	5	04.1	-55	54.1	30043	29926	2654	-44377	53590	XYZ
1999.5	Q	5	04.9	-55	51.3	30061	29943	2663	-44326	53558	XYZ
2000.5	Q	5	05.6	-55	49.5	30065	29946	2669	-44279	53521	XYZ
2001.5	Q	5	06.1	-55	47.3	30078	29959	2675	-44239	53495	XYZ
2002.5	Q	5	06.7	-55	45.5	30086	29966	2680	-44201	53469	XYZ
2003.5	Q	5	07.0	-55	45.0	30076	29956	2682	-44171	53439	XYZ
2004.5	Q	5	06.9	-55	43.1	30084	29964	2682	-44131	53410	XYZ
2005.5	Q	5	06.4	-55	41.4	30087	29967	2678	-44088	53376	ABZ
2006.5	Q	5	05.2	-55	38.9	30097	29979	2668	-44037	53340	ABZ
1992.708	D	4	58.4	-56	08.1	29915	29803	2594	-44579	53686	XYZ
1993.5	D	4	58.9	-56	06.7	29928	29815	2599	-44556	53674	XYZ
1994.5	D	5	00.0	-56	05.1	29940	29826	2609	-44531	53660	XYZ
1995.5	D	5	01.1	-56	02.6	29965	29850	2621	-44497	53646	XYZ
1996.5	D	5	02.0	-55	59.5	29998	29883	2632	-44460	53634	XYZ
1997.5	D	5	02.8	-55	57.5	30011	29895	2640	-44423	53611	XYZ
1998.5	D	5	04.0	-55	55.9	30013	29896	2651	-44383	53578	XYZ
1999.5	D	5	04.9	-55	53.0	30034	29916	2660	-44332	53548	XYZ
2000.5	D	5	05.5	-55	51.8	30026	29908	2664	-44287	53506	XYZ
2001.5	D	5	05.8	-55	49.4	30043	29924	2669	-44245	53480	XYZ
2002.5	D	5	06.6	-55	47.6	30051	29931	2677	-44207	53454	XYZ
2003.5	D	5	06.8	-55	47.2	30038	29919	2677	-44178	53423	XYZ
2004.5	D	5	06.6	-55	44.9	30054	29934	2677	-44137	53398	XYZ
2005.5	D	5	06.3	-55	43.1	30058	29939	2674	-44093	53364	ABZ
2006.5	D	5	05.3	-55	40.2	30077	29958	2667	-44040	53331	ABZ

Table 4.5. Annual mean values calculated using the monthly mean values over **All** days, the 5 International **Quiet** days and the 5 International **Disturbed** days in each month. Plots of these data with secular variation in H, D, Z and F are shown in Figure 4.2.





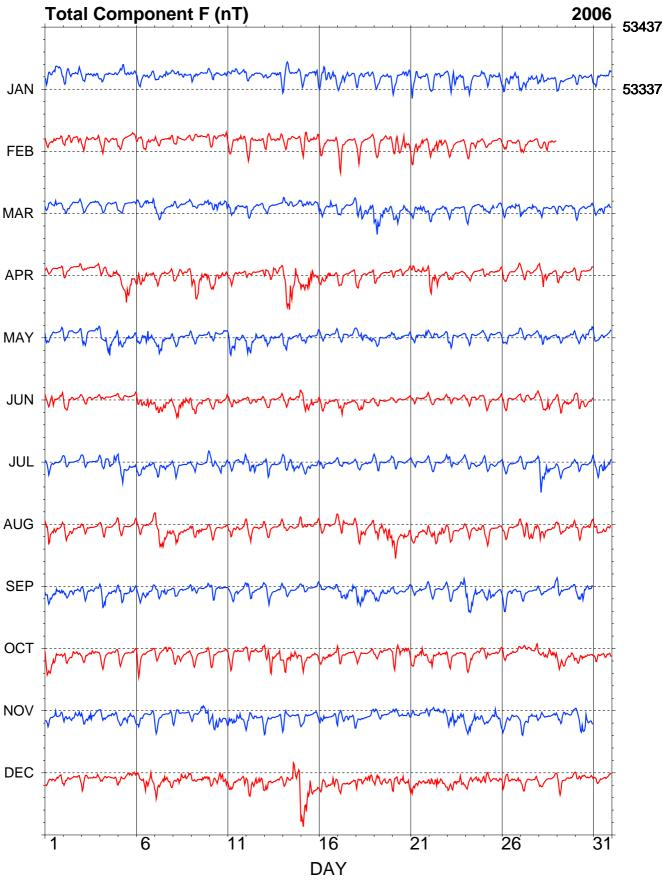


Figure 4.3. Hourly mean values in X, Y, Z and F measured at Alice Springs.

5. Gnangara

The Gnangara magnetic observatory is located within the Gnangara pine plantation approximately 27 km northeast of Perth in Western Australia. This places it only a few kilometres from the limits of urban development. It succeeds the observatory at Watheroo (1919-1959) which was located 180 km north of Perth. Magnetic recording began at Gnangara in 1957.

The observatory is built on the northeastern part of an approximately 260×140 m (3.6 hectare) site. It comprises:

- a 10×5 m Variometer/recorder Vault partially underground and partially buried beneath sand that houses the recording equipment, fluxgate variometer sensor and electronics, total field variometer electronics, GPS clock, backup power supply, telephone, and alarm system;
- an Absolute House approximately 70 m northeast of the vault;
- a small sensor vault approximately 20 m northwest of the Variometer Vault that houses the total-field variometer sensor, and;
- four azimuth reference marks.

The site is on well drained sand with low natural magnetic gradients of less than 1 nT/m, although in places numerous artificial features have introduced higher gradients.

Variometers

The variometers used during 2006 are described in Table 5.2.

The fluxgate sensors were located at the eastern end of the vault, while the electronic equipment and acquisition PC were housed in the western end. The variometer had in-built sensors to monitor both sensor and electronics temperatures.

The acquisition PC was accessible via a modem for remote control and data retrieval. The telephone and equipment was protected from lightning and powered through a UPS. The acquisition PC clock was synchronised to the 1-second pulse from a GPS clock, but the time code from the GPS was not used. Timing errors were normally less than 0.1 s.

As the variometers were below the ground, the diurnal temperature changes were small. The standard temperature was 20°C. Both the fluxgate sensor and electronics temperatures varied from about 15°C in winter to about 30°C in summer. The maximum rate of change of temperature was < 0.1°C/day. Temperature fluctuations in the PPM sensor vault would have exceeded those in the vault housing the fluxgate variometer.

Absolute instruments

The principal absolute magnetometers used at Gnangara and their adopted corrections for 2006 are described in Table 5.3.

The Gnangara absolute magnetometers were periodically compared with instruments from the Canberra magnetic observatory that serve as a reference standard for the Australian observatory network.

The DMI declination-inclination magnetometer was compared with the Australian reference at Canberra observatory on 26 Feb 2004 and had corrections of: 0.0' and 0.0' in D and I. During 2005 and 2006, instrument comparisons were performed at Gnangara during service visits. Instrument corrections adopted for 2006 are shown in Table 5.3.

IAGA code:	GNA				
Commenced operation:	June 1957				
Geographic latitude:	31° 46' 48" S				
Geographic longitude:	115° 56' 48" E				
Geomagnetic latitude:	-41.70°				
Geomagnetic longitude:	188.89°				
K 9 index lower limit:	450 nT				
Principal pier:	Pier B				
Pier elevation (top):	60 m AMSL				
Principal reference mark:	Pillar N				
Reference mark azimuth:	315° 21' 42"				
Reference mark distance:	70 m				
Observer:	G. van Reeken				

Table 5.1. Key observatory data. Geographic coordinates are derived using the Geodetic Datum of Australia 1994 (GDA 94); geomagnetic coordinates are based on the IGRF 2005.0 model updated to 2006.5.

3-component variometer:	EDA FM105B
Serial number:	2877/2887
Type:	linear fluxgate
Orientation:	NW, NE, Z
Acquisition interval:	1 s
Resolution:	0.2 nT
A/D converter:	ADAM 4017 module (±5V)
Total-field variometer:	Geometrics 856
Serial number:	50706
Type:	Proton precession
Acquisition interval:	10 s
Resolution:	0.1 nT
Data acquisition system:	GDAP: PC-104 computer, QNX OS
Timing:	GPS clock
Communications:	Telephone line

Table 5.2. Magnetic variometers.

DI fluxgate:	DMI
Serial number:	DI0037
Theodolite:	Zeiss 020B
Serial number:	390444
Resolution:	0.1'
D correction:	-0.05'
I correction:	0.00'
Total-field magnetometer:	GEM Systems GSM-90
Serial number:	3091317/91457
Туре:	Overhauser effect
Resolution:	0.01 nT
Correction:	0.0 nT

Table 5.3. Absolute magnetometers and their adopted corrections for 2006. Instrument corrections are applied in the sense Standard

 = Instrument + correction.

The GEM Systems GSM-90 total-field magnetometer was compared at the Canberra magnetic observatory on 06 May 2003 and had a zero instrument correction. The correction was confirmed a travelling reference magnetometer during a service visit to Gnangara in April 2006. The instrument corrections adopted for 2006 is shown in Table 5.3.

At the 2006 mean magnetic field values at Gnangara these D, I, and F corrections translate to corrections of:

$$\Delta X = 0.0 \text{ nT}$$
 $\Delta Y = -0.3 \text{ nT}$ $\Delta Z = 0.0 \text{ nT}$

These corrections have been applied to all Gnangara 2006 final data.

Baselines

By observing an annual cycle in baselines similar to that in temperature, temperature coefficients (Q) for the X, Y and Z variometer channels were estimated to be

$$QX = 1.2 \text{ nT/°C}$$
 $QY = -0.5 \text{ nT/°C}$ $QZ = -1.0 \text{ nT/°C}$

The mean values (and standard deviations) of the differences between the absolute measurements and the derived values from the variometer data after drifts and temperature coefficients were applied are:

	σ		σ
Х	1.1 nT	D	10"
Y	1.1 nT	Ι	4"
Ζ	0.7 nT	F	0.7 nT

The daily average of the difference between F derived from the fluxgate data and F measured by the variometer PPM varied between -2.4 nT and 1.3 nT.

Observed and adopted baseline values in X, Y and Z are shown in Figure 5.1.

Operations

Data were retrieved to Geoscience Australia via modem shortly after UT 0:00 daily and then were distributed to INTERMAGNET. Throughout 2006 K indices for Gnangara were derived using a computer assisted method developed at Geoscience Australia and based on the IAGA accepted LRNS algorithm. The K indices were distributed weekly.

Absolute observations were performed fortnightly. The stainless steel security door was left open in the same position during observations.

Over the last five years the residential area near the observatory has expanded. Although this currently poses no threat to the observatory in a technical sense, there is a recurring problem with vandalism. Over the years considerable amounts of data have been lost as a consequence of intruders, vandalism and break-ins, although it was not the case in 2006.

Data losses at Gnangara in 2006 are identified in Table A.5.

Significant events

- 2006-01-17 Owen reported that the person who broke into GNA and stole the instruments has been formally charged and appeared in court. Owen was recently contacted by the police and asked to sign an original copy of his statement.
- 2006-01-27 Modem answers but computer does not respond. Asked Owen to investigate 11:36 EDST. Owen managed to get computer to reboot after several attempts ~15:30 EDST 04:30UT but the computer is unreliable.

- 2006-02-02 Owen installed new battery box, data loss from 2:25 - 2:46 plus some contamination. Owen removed old power supply and will store it.
- 2006-02-07 Total field measurements recorded at absolute obs were very scattered. NB contacts Hans and asks about measurements and suggests to charge battery box. Found out that he put the battery box on charge, however this is the first time in 12 months, so the next obs will hpopefully be fine. Also Hans is planning to finish doing the absolute obs around the end of FY or christmas the most.
- 2006-03-07 Owen restarts acq computer at about 07UT by disconnecting/reconnecting power.
- 2006-03-09 Security monitors reported alarm on zone 4 at ~12UT (Tel: 131518, Ref: WZA6235)
- 2006-04-04 00:00 Hans rebooted the computer appeared to have a System Disk failure. Reboot restarted data acquisition successfully. Noticed BL shift in the obs immediately afterwards! Equip may have moved in the vault while searching for power switch etc???
- 2006-04-08 LJW visted GNA (one-day) and did instrument comparison.
- 2006-06-18 3:59 Data transmission to GA stopped. Contacted Owen on 21st June. Unable to attend until 23rd. Unable to contact Hans. Sent an email.
- 2006-06-22 05:00 (approx-check) Hans attended observatory and restored data acquisition. time correction applied (33 ticks) at 05:14 AML
- 2006-08-14 Data acquisition stopped (PC failure see below) Owen contacted by Network staff
- 2006-08-15 Owen visited GNA boot disk failure again, at ~03:00 began installation of GDAP computer. Finished installation a few hours later, and set automatic retrieval via ga-cnb-mag1 every 3 hours. ADAM/G856/GPS16 all working ok. Had troubles with the modem, but it came good for reasons unknown.

G856 had Energiser batteries which had seriously leaked but fortunately not destroyed the instrument. Old computer being returned to retrieve any missing data, along with the Trimble GPS clock.

- Convert from MACQ DOS to Gdap QNX (with PPP networking). Data now retrieved to GA every 3 hrs. Previous to this it was daily)
- 2006-08-20 (Night of Sunday) Hole knocked in absolute hut wall - Security Monitoring (13 15 18) reported Zone 2 PIR (underground vault) was triggered at 4:56 WA time. AML requested visit by security officer. Owen attended site with police and security late in evening. (Chubb 13 15 98)
- 2006-09-05 Automatic notification that GPS clock had failed. Last Correction at 18:41 2006-09-04. at 2006-09-05 02:24, "pips" was a few tenths seconds after 1194 time. Could not get GdapClock to recognise clock. Shutdown jsut after data recorded for 02:41. System up by 02:42:08. GdapClock recognised GPS after that - first correction 2006-09-05 02:46:30 +450ms. Expect time correct to 200ms at least until shutdown, then 450ms slow for 3.5min.
- 2006-10-12 Security Monitoring activated by 'Zone 2 underground fault' motion detection at 2:12 local time (UT 18:12 on 11th/DOY 284). PAH rang 13-15-18 who was informed by Anthony that a patrol was sent and the site remained externally secure, ie

no signs of forced entry etc. Data flow was not affected. No action taken.

- 2006-10-25 20:23pm LT Wed. Security Monitoring (Tel.13-15-18) advised (ref. WZA6235) that they did not receive a "closing signal" from GNA that indicates the alarm is not armed. WKG rang Owen (in the field) who advised the repairer was there that day fixing the hole in the absolute house wall and he failed to turn on alarm when leaving. He will be there again on 26th, and will try to remember to turn on the alarm.
- 2006-11-20 AML and JWW visit observatory Install new padlock on absolute, clean out absolute hut. inspect repairs-reboot QNX acquisition computer. Photograghs

Data distribution

liminary finitive	3-hourly 2007
finitive	5
	2007
1	
liminary	monthly
	weekly
	weekly
riations	
	monthly
	monthly
	monthly
	liminary iations

Table 5.4. Distribution of 2006 data.

Annual mean values

The annual mean values for Gnangara are set out in Table 5.5 and displayed with the secular variation in Figure 5.2.

Hourly mean values

Plots of the hourly mean values for Gnangara 2006 data are shown in Figure 5.3.

K indices

K indices for Gnangara have been derived using a computerassisted method developed at Geoscience Australia and based on the IAGA-accepted LRNS algorithm. K indices from Gnangara contribute to the global am index and its derivatives. K indices measured in 2006 are listed in Table 5.6.

Principal magnetic storms observed at Gnangara are listed in Table 5.7 and other rapid variation phenomena in Table 5.8.

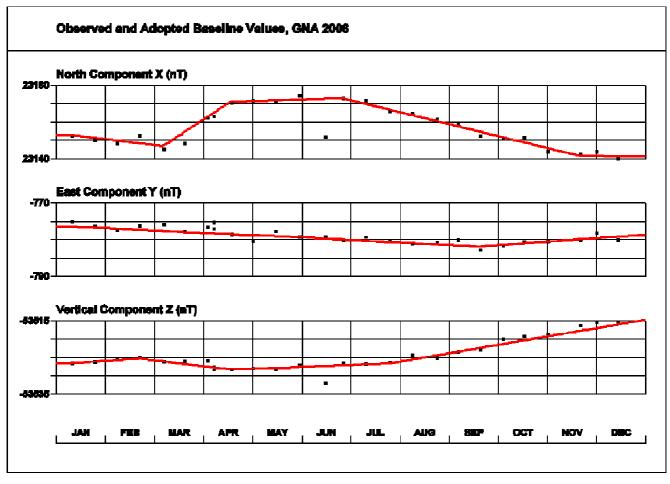


Figure 5.1. Gnangara baseline plots.

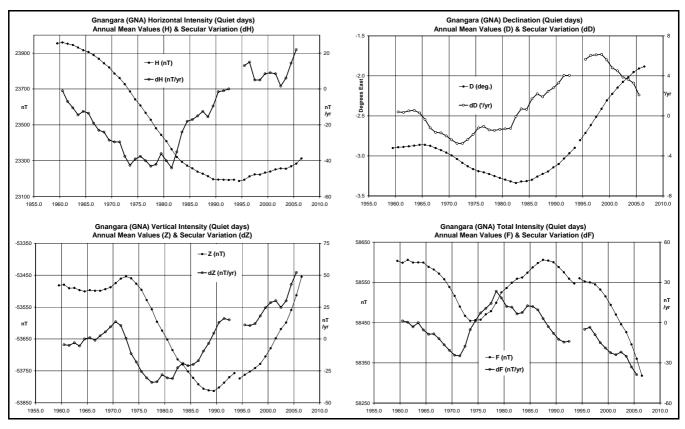


Figure 5.2. Annual mean values and secular variation for H, D, Z and F measured at Gnangara.

Year	Days		D	~	I	H	X	Y	Z	F	Elements
1002.5		(°	<u>')</u>	(°	<u>')</u>	(nT)	(nT)	(nT)	(nT)	(nT)	4.0.7
1993.5	A	-2	54.1	-66	40.3	23184	23155	-1174	-53759	58546	ABZ
1994.0 1994.5	J	-2	-1.6 48.5	-66	1.1 41.2	8 23176	7 23148	-11 -1136	27 -53777	-22 58558	ABZ ABZ
1994.5 1995.5	A	-2 -2	48.5 43.0	-00 -66	41.2 40.4		23148 23158	-1136 -1098	-53765	58558 58550	
1995.5	A A	-2 -2	43.0 37.0	-66	40.4 38.8	23184 23208	23138	-1098	-53753	58550 58549	ABZ ABZ
1990.5	A	-2 -2	30.8	-00 -66	38.2	23208	23184 23193	-1018	-53755	58549	ABZ
1997.5	A	-2 -2	24.8	-66	38.0	23210	23193	-1018 -978	-53745 -53731	58531	ABZ
1998.5	A	-2 -2	18.5	-66	36.8	23214	23194 23207	-978	-53707	58551	ABZ
2000.5	A	-2 -2	13.6	-00 -66	36.0	23220	23207	-903	-53682	58493	ABZ
2000.5	A	-2 -2	09.0	-00 -66	34.7	23230	23212	-872	-53651	58468	ABZ
2001.5	A	-2 -2	09.0	-66	33.8	23241	23223	-872	-53622	58444	ABZ
2002.5	A	-2 -2	04.7	-00 -66	33.4	23243	23230	-819	-53601	58424	ABZ
2003.5	A	-2 -1	57.3	-00 -66	31.6	23243	23229	-794	-53562	58395	ABZ
2004.5	A	-1	54.6	-00 -66	29.7	23274	23247	-776	-53516	58358	ABZ
2005.5	A	-1	53.0	-00 -66	26.7	23306	23293	-766	-53457	58317	ABZ
				-00							
1980.5	Q	-3	17.8	-66	25.7	23409	23370	-1345	-53652	58536	DHZ
1981.5	Q	-3	19.1	-66	28.9	23364	23325	-1352	-53685	58549	DHZ
1982.5	Q	-3	20.3	-66	31.9	23321	23281	-1358	-53714	58559	DHZ
1983.5	Q	-3	19.2	-66	33.7	23294	23255	-1349	-53730	58562	DHZ
1984.5	Q	-3	18.9	-66	35.3	23273	23234	-1346	-53752	58574	DHZ
1985.5	Q	-3	17.6	-66	36.5	23259	23221	-1336	-53769	58585	DHZ
1986.5	Q	-3	15.5	-66	38.1	23239	23201	-1321	-53792	58598	DHZ
1987.5	Q	-3	13.5	-66	39.0	23228	23191	-1307	-53806	58606	DHZ
1988.5	Q	-3	11.7	-66	39.9	23214	23178	-1294	-53811	58604	DHZ
1989.5	Q	-3	08.6	-66	40.8	23197	23162	-1272	-53813	58600	DHZ
1990.5	Q	-3	06.1	-66	40.7	23195	23161	-1255	-53802	58588	DHZ
1991.5	Q	-3	02.0	-66	40.4	23194	23162	-1227	-53787	58575	DFI
1992.5	Q	-2	58.0	-66	40.0	23193	23162	-1200	-53770	58559	DFI
1993.5	Q	-2	53.9	-66	39.7	23194	23164	-1173	-53757	58547	ABZ
1994.0	J		-1.6		1.1	8	7	-11	27	-22	ABZ
1994.5	Q	-2	48.2	-66	40.5	23187	23159	-1134	-53774	58560	ABZ
1995.5	Q	-2	42.8	-66	39.8	23194	23168	-1098	-53762	58552	ABZ
1996.5	Q	-2	36.9	-66	38.5	23213	23189	-1059	-53752	58550	ABZ
1997.5	Q	-2	30.7	-66	37.7	23224	23202	-1018	-53741	58545	ABZ
1998.5 1999.5	Q	-2	24.7	-66	37.5	23223	23202	-977	-53728	58532	ABZ
	Q	-2	18.4	-66	36.3	23234	23215	-935	-53705	58515	ABZ
2000.5	Q	-2	13.5	-66	35.4	23240	23223	-902	-53679	58494	ABZ
2001.5 2002.5	Q	-2 -2	08.8 04.5	-66	34.1 33.1	23252 23257	23235 23242	-871 -842	-53648 -53619	58470 58446	ABZ ABZ
2002.5 2003.5	Q	-2 -2		-66		23257	23242 23241			58426	ABZ
2003.5 2004.5	Q Q	-2 -1	01.1 57.2	-66 -66	32.7 31.0	23255	23241	-819 -793	-53599 -53559	58420 58396	ABZ
2004.5	Q	-1	54.5	-00 -66	29.1	23284	23230	-775	-53513	58360	ABZ
2005.5	Q	-1	53.0	-00 -66	26.2	23284	23271	-766	-53455	58318	ABZ
		-1		-00	20.2	25515		-700		36516	
1993.5	D	-2	54.4	-66	41.3	23167	23138	-1175	-53763	58542	ABZ
1994.0	J		-1.6		1.1	8	7	-11	27	-22	ABZ
1994.5	D	-2	48.9	-66	42.0	23162	23134	-1137	-53780	58556	ABZ
1995.5	D	-2	43.3	-66	41.2	23171	23144	-1100	-53768	58548	ABZ
1996.5	D	-2	37.1	-66	39.3	23200	23176	-1060	-53754	58547	ABZ
1997.5	D	-2	31.1	-66	39.0	23202	23180	-1019	-53746	58541	ABZ
1998.5	D	-2	25.2	-66	39.2	23194	23173	-979	-53736	58528	ABZ
1999.5	D	-2	18.6	-66	37.8	23210	23191	-936	-53711	58512	ABZ
2000.5	D	-2	13.9	-66	37.3	23208	23190	-904	-53688	58490	ABZ
2001.5	D	-2	09.6	-66	36.0	23219	23203	-875	-53656	58465	ABZ
2002.5	D	-2	04.9	-66	34.9	23227	23211	-844	-53627	58441	ABZ
2003.5	D	-2	01.3	-66	34.5	23224	23210	-819	-53605	58420	ABZ
2004.5	D	-1	57.6	-66	32.7	23242	23228	-795	-53566	58391	ABZ
2005.5	D	-1	54.7	-66	30.7	23259	23246	-776	-53520	58355	ABZ
2006.5	D	-1	53.0	-66	27.4	23294	23281	-765	-53459	58314	ABZ

Table 5.5. Annual mean values calculated using the monthly mean values over **All** days, the 5 International **Quiet** days and the 5 International **Disturbed** days in each month. Plots of these data with secular variation in H, D, Z and F are shown in Figure 5.2. In the table, J identifies a jump due to a change of observation site (jump value = old site value - new site value).

				ЕТ			3.7			April May			June					
Day		uary	1.5	Febr				rch	1.4				<u>M</u>	-	1		-	1.7
01	2112	3222	15	0111	2002	7	2112	4211	14	0000	0101	2	0000	0001	1	1223	2232	17
02	3232	1223	18	(1)112	1221		1010	1001	4	1000	0	-	1010	1110	5	2321	0221	13
03 04	2111 1110	1211 1010	10 5	1111 2122	1241 1101	12 10	1100	111(0)		 -112	 2344	-	1000 1023	0021 5432	4 20	1211 0000	2211 0000	11 0
04 05	0011	2212	5 9	2011	0121	8			-	3224	7452	- 29	3222	3432	20 15	1000	0120	4
05	1121	2212	13	2011	3233	8 19			-	1232	3221	16	2112	5544	24	1233	3453	4 24
00	1121	2312	12	2110	1221	19	1	3111	-	1232	1102	6	2343	3222	24	3233	3433	24
08	11112	2200	9	1011	1010	5	1001	2231	10	1101	2121	9	2112	1111	10	3344	3433	27
09	1100	0001	3	1011	1010	8	0100	0132	7	3343	4344	28	0001	0201	4	2122	3332	18
10	1000	1101	4	2100	0123	9	2333	4223	22	3233	2421	20	0000	0022	4	2111	3222	14
11	1001	1111	6	2110	2311	11	3134	2321	19	1111	1112	9	2333	3244	24	1111	3311	12
12	1111	0011	6	2221	2101	11	1111	2121	10	0000	0110	2	4332	3322	22	1001	2201	7
13	1010	1212	8	1100	2311	9	2100	0000	3	0214	5323	20	2223	2231	17	0000	0000	0
14	1001	1132	9	1110	0003	6	0001	2002	5	3456	4656	39	2222	1121	13	1001	2223	11
15	1100	1232	10	2123	3333	20	2222	2332	18	2235	4543	28	0112	1011	7	2334	5323	25
16	2222	3442	21	3222	1121	14	1212	2321	14	2113	3321	16	1000	0101	3	2221	2232	16
17	2222	3212	16	1111	2112	10	1001	1011	5	1111	1123	11	0100	1211	6	2232	2221	16
18	3223	1321	17	0100	1111	5	1125	4544	26	2100	0222	9	1122	1442	17	1123	1011	10
19	2012	2222	13	2221	2232	16	4435	4444	32	1000	0211	5	2321	1231	15	1100	00	-
20	2111	3333	17	2233	5532	25	3235	3342	25	0112	2310	10	2213	0221	13			-
21	2212	2111	12	2224	3433	23	2312	3433	21	0101	2311	9	2111	0131	10			-
22	1111	3302	12	3223	4421	21	2121	1231	13	3234	2211	18	1101	1223	11	11	1121	-
23	2233	3323	21	2111	1122	11	1110	1001	5	1221	0101	8	2210	1101	8	0000	0000	0
24	3221	2101	12	2012	2201	10	2001	0122	8	2112	0001	7	0121	1100	6	0000	1110	3
25	2122	1233	16	1010	0001	3	1112	2231	13	1100	2111	7	0100	0011	3	1101	0000	3
26	33		-	1221	2323	16	2102	2342	16	1000	0010	2	0000	2020	4	1000	0000	1
27	12	3222	-	2100	2001	6	3110	1313	13	1110	1121	8	0000	0000	0	0001	1122	7
28	2111	1131	11	1113	2112	12	1210	1221	10	2132	1111	12	1212	2101	10	2233	4232	21
29	2000	0001	3				1010	0132	8	1100	0000	2	0000	0021	3	2322	3231	18
30	1101	0120	6				1001	1011	5	0000	0000	0	0002	3231	11	2122	4320	16
31	0000	2200	4				1001	3231	11				1011	1111	7			
Day		1010	4	Aug	-	20		mber	22	Oct		22	Nove		12	Dece		10
01	1100	1010	4	2234	4311		3122	3444	23	4333	3322	23	1101	3222	12	1002	1231	10
01 02	1100 0010	1010 0000	1	2234 1223	4311 2113	15	3122 2111	3444 3333	17	4333 1122	3322 3321	15	1101 2011	3222 2342	15	1002 1000	1231 2012	6
01 02 03	1100 0010 0000	1010 0000 0010	1 1	2234 1223 2100	4311 2113 1021	15 7	3122 2111 2121	3444 3333 2211	17 12	4333 1122 2212	3322 3321 3212	15 15	1101 2011 2114	3222 2342 4220	15 16	1002 1000 1110	1231 2012 0121	6 7
$ \begin{array}{c} 01 \\ 02 \\ 03 \\ 04 \end{array} $	1100 0010 0000 0112	1010 0000 0010 3234	1 1 16	2234 1223 2100 1000	4311 2113 1021 0000	15 7 1	3122 2111 2121 3433	3444 3333 2211 2332	17 12 23	4333 1122 2212 1001	3322 3321 3212 1322	15 15 10	1101 2011 2114 2221	3222 2342 4220 1222	15 16 14	1002 1000 1110 1000	1231 2012 0121 0111	6 7 4
01 02 03 04 05	1100 0010 0000 0112 3343	1010 0000 0010 3234 2332	1 1 16 23	2234 1223 2100 1000 1100	4311 2113 1021 0000 0100	15 7 1 3	3122 2111 2121 3433 1123	3444 3333 2211 2332 2331	17 12 23 16	4333 1122 2212 1001 1000	3322 3321 3212 1322 2121	15 15 10 7	1101 2011 2114 2221 1122	3222 2342 4220 1222 2211	15 16 14 12	1002 1000 1110 1000 1002	1231 2012 0121 0111 1213	6 7 4 10
01 02 03 04 05 06	1100 0010 0000 0112 3343 2222	1010 0000 0010 3234 2332 1321	1 16 23 15	2234 1223 2100 1000 1100 0011	4311 2113 1021 0000 0100 1200	15 7 1 3 5	3122 2111 2121 3433 1123 1112	3444 3333 2211 2332 2331 4221	17 12 23 16 14	4333 1122 2212 1001 1000 0011	3322 3321 3212 1322 2121 1001	15 15 10 7 4	1101 2011 2114 2221 1122 1000	3222 2342 4220 1222 2211 1012	15 16 14 12 5	1002 1000 1110 1000 1002 3224	1231 2012 0121 0111 1213 4354	6 7 4 10 27
01 02 03 04 05 06 07	1100 0010 0000 0112 3343 2222 1112	1010 0000 0010 3234 2332 1321 3310	1 16 23 15 12	2234 1223 2100 1000 1100 0011 3345	4311 2113 1021 0000 0100 1200 4431	15 7 1 3 5 27	3122 2111 2121 3433 1123 1112 1121	3444 3333 2211 2332 2331 4221 3311	17 12 23 16 14 13	4333 1122 2212 1001 1000 0011 1000	3322 3321 3212 1322 2121 1001 2324	15 15 10 7 4 12	1101 2011 2114 2221 1122 1000 1000	3222 2342 4220 1222 2211 1012 0001	15 16 14 12 5 2	1002 1000 1110 1000 1002 3224 3332	1231 2012 0121 0111 1213 4354 4322	6 7 4 10 27 22
01 02 03 04 05 06 07 08	1100 0010 0000 0112 3343 2222 1112 1010	1010 0000 0010 3234 2332 1321 3310 0010	1 16 23 15 12 3	2234 1223 2100 1000 1100 0011 3345 2333	4311 2113 1021 0000 0100 1200 4431 2321	15 7 1 3 5 27 19	3122 2111 2121 3433 1123 1112 1121 1100	3444 3333 2211 2332 2331 4221 3311 1011	17 12 23 16 14 13 5	4333 1122 2212 1001 1000 0011 1000 2122	3322 3321 3212 1322 2121 1001 2324 2121	15 15 10 7 4 12 13	1101 2011 2114 2221 1122 1000 1000 1000	3222 2342 4220 1222 2211 1012 0001 0011	15 16 14 12 5 2 3	1002 1000 1110 1000 1002 3224 3332 3444	1231 2012 0121 0111 1213 4354 4322 3342	6 7 4 10 27 22 27
01 02 03 04 05 06 07 08 09	1100 0010 0000 0112 3343 2222 1112 1010 0000	1010 0000 0010 3234 2332 1321 3310 0010 0112	1 16 23 15 12 3 4	2234 1223 2100 1000 1100 0011 3345 2333 1113	4311 2113 1021 0000 0100 1200 4431 2321 3123	15 7 1 3 5 27 19 15	3122 2111 2121 3433 1123 1112 1121 1100 1100	3444 3333 2211 2332 2331 4221 3311 1011 0000	17 12 23 16 14 13 5 2	4333 1122 2212 1001 1000 0011 1000 2122 1110	3322 3321 3212 1322 2121 1001 2324 2121 0021	15 15 10 7 4 12 13 6	1101 2011 2114 2221 1122 1000 1000 1000	3222 2342 4220 1222 2211 1012 0001 0011 2334	15 16 14 12 5 2 3 13	1002 1000 1110 1000 1002 3224 3332 3444 2110	1231 2012 0121 0111 1213 4354 4322 3342 1323	6 7 4 10 27 22 27 13
01 02 03 04 05 06 07 08	1100 0010 0000 0112 3343 2222 1112 1010	1010 0000 0010 3234 2332 1321 3310 0010	1 16 23 15 12 3	2234 1223 2100 1000 1100 0011 3345 2333	4311 2113 1021 0000 0100 1200 4431 2321	15 7 1 3 5 27 19 15 5	3122 2111 2121 3433 1123 1112 1121 1100	3444 3333 2211 2332 2331 4221 3311 1011	17 12 23 16 14 13 5	4333 1122 2212 1001 1000 0011 1000 2122	3322 3321 3212 1322 2121 1001 2324 2121	15 15 10 7 4 12 13	1101 2011 2114 2221 1122 1000 1000 1000	3222 2342 4220 1222 2211 1012 0001 0011	15 16 14 12 5 2 3 13 29	1002 1000 1110 1000 1002 3224 3332 3444	1231 2012 0121 0111 1213 4354 4322 3342	6 7 4 10 27 22 27
01 02 03 04 05 06 07 08 09 10	1100 0010 0000 0112 3343 2222 1112 1010 0000 2101	1010 0000 0010 3234 2332 1321 3310 0010 0112 3431	1 16 23 15 12 3 4 15	2234 1223 2100 1000 1100 0011 3345 2333 1113 1000	4311 2113 1021 0000 0100 1200 4431 2321 3123 0022	15 7 1 3 5 27 19 15 5	3122 2111 2121 3433 1123 1112 1121 1100 1100 1011	3444 3333 2211 2332 2331 4221 3311 1011 0000 1221	17 12 23 16 14 13 5 2 9	4333 1122 2212 1001 1000 0011 1000 2122 1110 1000	3322 3321 3212 1322 2121 1001 2324 2121 0021 0012 2111	15 15 10 7 4 12 13 6 4	1101 2011 2114 2221 1122 1000 1000 1000	3222 2342 4220 1222 2211 1012 0001 0011 2334 5343	15 16 14 12 5 2 3 13 29 25	1002 1000 1110 1000 1002 3224 3332 3444 2110 2212	1231 2012 0121 0111 1213 4354 4322 3342 1323 4433	6 7 4 10 27 22 27 13 21
01 02 03 04 05 06 07 08 09 10 11	1100 0010 0000 0112 3343 2222 1112 1010 0000 2101 0111	1010 0000 0010 3234 2332 1321 3310 0010 0112 3431 2222	1 16 23 15 12 3 4 15 11	2234 1223 2100 1000 1100 0011 3345 2333 1113 1000 1211	4311 2113 1021 0000 0100 1200 4431 2321 3123 0022 2210	15 7 1 3 5 27 19 15 5 10	3122 2111 2121 3433 1123 1112 1121 1100 1100 1011 3322	3444 3333 2211 2332 2331 4221 3311 1011 0000 1221 2101	17 12 23 16 14 13 5 2 9 14	4333 1122 2212 1001 1000 0011 1000 2122 1110 1000 2110 1001 2244	3322 3321 3212 1322 2121 1001 2324 2121 0021 0012 2111	15 15 10 7 4 12 13 6 4 9 11	1101 2011 2114 2221 1122 1000 1000 1000	3222 2342 4220 1222 2211 1012 0001 0011 2334 5343 4433	15 16 14 12 5 2 3 13 29 25	1002 1000 1110 1002 3224 3332 3444 2110 2212 3222	1231 2012 0121 0111 1213 4354 4322 3342 1323 4433 2134	6 7 4 10 27 22 27 13 21 19
01 02 03 04 05 06 07 08 09 10 11 12	1100 0010 0000 0112 3343 2222 1112 1010 0000 2101 0111 1324	1010 0000 0010 3234 2332 1321 3310 0010 0112 3431 2222 4221	1 16 23 15 12 3 4 15 11 19	2234 1223 2100 1000 1100 0011 3345 2333 1113 1000 1211 1111	4311 2113 1021 0000 0100 1200 4431 3123 0022 2210 2321	15 7 1 3 5 27 19 15 5 10 12	3122 2111 2121 3433 1123 1112 1121 1100 1100 1011 3322 1122 1222 1113	3444 3333 2211 2332 2331 4221 3311 1011 0000 1221 2101 1121 2020 1011	17 12 23 16 14 13 5 2 9 14 11	4333 1122 2212 1001 1000 0011 1000 2122 1110 1000 2110 1001 2244 3223	3322 3321 3212 1322 2121 1001 2324 2121 0021 0012 2111 3312 3254 3443	15 15 10 7 4 12 13 6 4 9 11 26	1101 2011 2114 2221 1122 1000 1000 1000	3222 2342 4220 1222 2211 1012 0001 0011 2334 5343 4433 2101 0001 1223	15 16 14 12 5 2 3 13 29 25 10 3 11	1002 1000 1110 1000 1002 3224 3332 3444 2110 2212 3222 3333	1231 2012 0121 0111 1213 4354 4322 3342 1323 4433 2134 5443 1123 5667	6 7 4 10 27 22 27 13 21 19 28 14 30
01 02 03 04 05 06 07 08 09 10 11 12 13 14 15	1100 0010 0000 0112 3343 2222 1112 1010 0000 2101 0111 1324 1111 1113 0111	1010 0000 0010 3234 2332 1321 3310 0010 0112 3431 2222 4221 2000 4532 2011	$ \begin{array}{c} 1\\ 1\\ 16\\ 23\\ 15\\ 12\\ 3\\ 4\\ 15\\ 11\\ 19\\ 6\\ \end{array} $	2234 1223 2100 1000 1100 0011 3345 2333 1113 1000 1211 1111 0000 00	4311 2113 1021 0000 0100 1200 4431 2321 3123 0022 2210 2321 00 0111	15 7 1 3 5 27 19 15 5 10 12 -	3122 2111 2121 3433 1123 1112 1121 1100 1100 1011 3322 1122 1222 1113 1000	3444 3333 2211 2332 2331 4221 3311 1011 0000 1221 2101 1121 2020 1011 0000	17 12 23 16 14 13 5 2 9 14 11 11 9 1	4333 1122 2212 1001 1000 0011 1000 2122 1110 1000 2110 1001 2244 3223 2223	3322 3321 3212 1322 2121 1001 2324 2121 0021 0012 2111 3312 3254 3443 2331	15 15 10 7 4 12 13 6 4 9 11 26 24 18	1101 2011 2114 2221 1122 1000 1000 1000	3222 2342 4220 1222 2211 1012 0001 0011 2334 5343 4433 2101 0001 1223 1112	15 16 14 12 5 2 3 13 29 25 10 3 11 10	1002 1000 1110 1000 3224 3332 3444 2110 2212 3222 3333 3211 2112 6655	1231 2012 0121 0111 1213 4354 4322 3342 1323 4433 2134 5443 1123 5667 5423	6 7 4 10 27 22 27 13 21 19 28 14 30 36
$\begin{array}{c} 01\\ 02\\ 03\\ 04\\ 05\\ 06\\ 07\\ 08\\ 09\\ 10\\ 11\\ 12\\ 13\\ 14\\ 15\\ 16\\ \end{array}$	1100001000000112334322221112101000002101011113241111111301110000	1010 0000 0010 3234 2332 1321 3310 0010 0112 3431 2222 4221 2000 4532 2011 0010	$ \begin{array}{c} 1\\ 1\\ 16\\ 23\\ 15\\ 12\\ 3\\ 4\\ 15\\ 11\\ 19\\ 6\\ 20\\ 7\\ 1 \end{array} $	2234 1223 2100 1000 1100 0011 3345 2333 1113 1000 1211 1111 0000 00 0000	4311 2113 1021 0000 0100 1200 4431 2321 3123 0022 2210 2321 00 0111 1000	15 7 1 3 5 27 19 15 5 10 12 - - 1	3122 2111 2121 3433 1123 1122 1121 1100 1100 1011 3322 1122 1222 1113 1000 1000	3444 3333 2211 2332 2331 4221 3311 1011 0000 1221 2101 1121 2020 1011 0000 1111	17 12 23 16 14 13 5 2 9 14 11 11 9 1 5	4333 1122 2212 1001 1000 0011 1000 2122 1110 1000 2110 1001 2244 3223 2223 1111	3322 3321 3212 1322 2121 1001 2324 2121 0021 0012 2111 3312 3254 3443 2331 3212	15 15 10 7 4 12 13 6 4 9 11 26 24 18 12	1101 2011 2114 2221 1122 1000 1000 1000	3222 2342 4220 1222 2211 1012 0001 0011 2334 5343 4433 2101 0001 1223 1112 0111	15 16 14 12 5 2 3 13 29 25 10 3 11 10 8	1002 1000 1110 1000 3224 3332 3444 2110 2212 3222 3333 3211 2112 6655 2222	1231 2012 0121 0111 1213 4354 4322 3342 1323 4433 2134 5443 1123 5667 5423 1333	6 7 4 10 27 22 27 13 21 19 28 14 30 36 18
$\begin{array}{c} 01 \\ 02 \\ 03 \\ 04 \\ 05 \\ 06 \\ 07 \\ 08 \\ 09 \\ 10 \\ 11 \\ 12 \\ 13 \\ 14 \\ 15 \\ 16 \\ 17 \end{array}$	1100 0010 0000 0112 3343 2222 1112 1010 0000 2101 0111 1324 1111 1113 0111 0000 0000	1010 0000 0010 3234 2332 1321 3310 0010 0112 3431 2222 4221 2000 4532 2011 0010 1110	$ \begin{array}{c} 1\\1\\16\\23\\15\\12\\3\\4\\15\\11\\19\\6\\20\\7\\1\\3\end{array} $	2234 1223 2100 1000 1100 0011 3345 2333 1113 1000 1211 1111 0000 00 0000 0020	4311 2113 1021 0000 0100 1200 4431 2321 3123 0022 2210 2321 00 0111 1000 1122	15 7 1 3 5 27 19 15 5 10 12 - - 1 8	3122 2111 2121 3433 1123 1121 1100 1100 1011 3322 1122 1222 1113 1000 1000	3444 3333 2211 2332 2331 4221 3311 1011 0000 1221 2101 1121 2020 1011 0000 1111 4142	17 12 23 16 14 13 5 2 9 14 11 11 9 1 5 18	4333 1122 2212 1001 1000 0011 1000 2122 1110 1000 2110 1001 2244 3223 2223 1111 1101	3322 3321 3212 1322 2121 1001 2324 2121 0021 0012 2111 3312 3254 3443 2331 3212 1110	15 15 10 7 4 12 13 6 4 9 11 26 24 18 12 6	$\begin{array}{c} 1101\\ 2011\\ 2114\\ 2221\\ 1122\\ 1000\\ 1000\\ 1000\\ 1000\\ 3434\\ 3233\\ 2112\\ 1010\\ 1101\\ 2111\\ 3110\\ 2101\\ \end{array}$	3222 2342 4220 1222 2211 1012 0001 0011 2334 5343 4433 2101 0001 1223 1112 0111 3211	15 16 14 12 5 2 3 13 29 25 10 3 11 10 8 11	1002 1000 1110 1000 1002 3224 3332 3444 2110 2212 3222 3333 3211 2112 6655 2222 3111	1231 2012 0121 0111 1213 4354 4322 3342 1323 4433 2134 5443 1123 5667 5423 1333 1221	6 7 4 10 27 22 27 13 21 19 28 14 30 36 18 12
$\begin{array}{c} 01\\ 02\\ 03\\ 04\\ 05\\ 06\\ 07\\ 08\\ 09\\ 10\\ 11\\ 12\\ 13\\ 14\\ 15\\ 16\\ 17\\ 18\\ \end{array}$	1100 0010 0000 0112 3343 2222 1112 1010 0000 2101 0111 1324 1111 1113 0111 0000 0000 0000	1010 0000 0010 3234 2332 1321 3310 0010 0112 3431 2222 4221 2000 4532 2011 0010 1110 0110	$ \begin{array}{c} 1\\ 1\\ 1\\ 6\\ 23\\ 15\\ 12\\ 3\\ 4\\ 15\\ 11\\ 19\\ 6\\ 20\\ 7\\ 1\\ 3\\ 2\end{array} $	2234 1223 2100 1000 1100 0011 3345 2333 1113 1000 1211 1111 0000 00 0000 0020 1232	4311 2113 1021 0000 0100 1200 4431 2321 3123 0022 2210 2321 00 0111 1000 1122 2212	15 7 1 3 5 27 19 15 5 10 12 - - 1 8 15	3122 2111 2121 3433 1123 1122 1121 1100 1100 1011 3322 1122 1222 1113 1000 1000	3444 3333 2211 2332 2331 4221 3311 1011 0000 1221 2101 1121 2020 1011 0000 1111 4142 4342	17 12 23 16 14 13 5 2 9 14 11 11 9 1 5 18 25	4333 1122 2212 1001 1000 0011 1000 2122 1110 1000 2110 1001 2244 3223 2223 1111 1101 0001	3322 3321 3212 1322 2121 1001 2324 2121 0021 0012 2111 3312 3254 3443 2331 3212 1110 0022	$ \begin{array}{c} 15\\15\\10\\7\\4\\12\\13\\6\\4\\9\\11\\26\\24\\18\\12\\6\\5\end{array} $	1101 2011 2114 2221 1122 1000 1000 1000	3222 2342 4220 1222 2211 1012 0001 0011 2334 5343 4433 2101 0001 1223 1112 0111 3211 1111	15 16 14 12 5 2 3 13 29 25 10 3 11 10 8 11 7	1002 1000 1110 1000 1002 3224 3332 3444 2110 2212 3222 3333 3211 2112 6655 2222 3111 2112	1231 2012 0121 0111 1213 4354 4322 3342 1323 4433 2134 5443 1123 5667 5423 1333 1221 2323	6 7 4 10 27 22 27 13 21 19 28 14 30 36 18 12 16
$\begin{array}{c} 01\\ 02\\ 03\\ 04\\ 05\\ 06\\ 07\\ 08\\ 09\\ 10\\ 11\\ 12\\ 13\\ 14\\ 15\\ 16\\ 17\\ 18\\ 19\\ \end{array}$	1100 0010 0000 0112 3343 2222 1112 1010 0000 2101 0111 1324 1111 0111 0100 0000 0000 0000 0000 0000 0000	1010 0000 0010 3234 2332 1321 3310 0010 0112 3431 2222 4221 2000 4532 2011 0010 1110 0110	$ \begin{array}{c} 1\\ 1\\ 1\\ 6\\ 23\\ 15\\ 12\\ 3\\ 4\\ 15\\ 11\\ 19\\ 6\\ 20\\ 7\\ 1\\ 3\\ 2\\ 0\\ \end{array} $	2234 1223 2100 1000 1100 0011 3345 2333 1113 1000 1211 1111 0000 00 0000 0020 1232 2113	4311 2113 1021 0000 0100 1200 4431 2321 3123 0022 2210 2321 00 0111 1000 1122 2212 6556	$ \begin{array}{c} 15\\7\\1\\3\\5\\27\\19\\15\\5\\10\\12\\-\\-\\1\\8\\15\\29\end{array} $	3122 2111 2121 3433 1123 1122 1121 1100 1100 1011 3322 1122 1222 1113 1000 1000	3444 3333 2211 2332 2331 4221 3311 1011 0000 1221 2101 1121 2020 1011 0000 1111 4142 4342 3221	$\begin{array}{c} 17\\12\\23\\16\\14\\13\\5\\2\\9\\14\\11\\11\\9\\1\\5\\18\\25\\18\end{array}$	4333 1122 2212 1001 1000 0011 1000 2122 1110 1000 2110 1001 2244 3223 2223 1111 1101 0001 1001	3322 3321 3212 1322 2121 1001 2324 2121 0021 0012 2111 3312 3254 3443 2331 3212 1110 0022 1100	15 15 10 7 4 12 13 6 4 9 11 26 24 18 12 6 5 4	1101 2011 2114 2221 1122 1000 1000 1000	3222 2342 4220 1222 2211 1012 0001 0011 2334 5343 4433 2101 0001 1223 1112 0111 3211 1111 11	15 16 14 12 5 2 3 13 29 25 10 3 11 10 8 11 7 7	1002 1000 1110 1000 3224 3332 3444 2110 2212 3222 3333 3211 2112 6655 2222 3111 2112 2224	1231 2012 0121 0111 1213 4354 4322 3342 1323 4433 2134 5443 1123 5667 5423 1333 1221 2323 4222	$\begin{array}{c} 6 \\ 7 \\ 4 \\ 10 \\ 27 \\ 22 \\ 27 \\ 13 \\ 21 \\ 19 \\ 28 \\ 14 \\ 30 \\ 36 \\ 18 \\ 12 \\ 16 \\ 20 \end{array}$
$\begin{array}{c} 01\\ 02\\ 03\\ 04\\ 05\\ 06\\ 07\\ 08\\ 09\\ 10\\ 11\\ 12\\ 13\\ 14\\ 15\\ 16\\ 17\\ 18\\ 19\\ 20\\ \end{array}$	1100 0010 0000 0112 3343 2222 1112 1010 00000 2101 0111 1324 1111 0111 0100 0000 0000 0000 0000 0000 0100	$\begin{array}{c} 1010\\ 0000\\ 0010\\ 3234\\ 2332\\ 1321\\ 3310\\ 0010\\ 0112\\ 3431\\ 2222\\ 4221\\ 2000\\ 4532\\ 2011\\ 0010\\ 1110\\ 0110\\ 0110\\ 0000\\ 0001\\ \end{array}$	$ \begin{array}{c} 1\\ 1\\ 1\\ 23\\ 15\\ 12\\ 3\\ 4\\ 15\\ 11\\ 19\\ 6\\ 20\\ 7\\ 1\\ 3\\ 2\\ 0\\ 2\end{array} $	2234 1223 2100 1000 1100 0011 3345 2333 1113 1000 1211 1111 0000 00 0000 0020 1232 2113 4421	4311 2113 1021 0000 0100 1200 4431 2321 3123 0022 2210 2321 00 0111 1000 1122 2212 6556 1322	$ \begin{array}{c} 15\\7\\1\\3\\5\\27\\19\\15\\5\\10\\12\\-\\-\\1\\8\\15\\29\\19\end{array} $	3122 2111 2121 3433 1123 1122 1121 1100 1000 1011 3322 1122 1222 1113 1000 1000	3444 3333 2211 2332 2331 4221 3311 1011 0000 1221 2101 1121 2020 1011 0000 1111 4142 4342 3221 0120	17 12 23 16 14 13 5 2 9 14 11 11 9 1 5 18 25 18 5	4333 1122 2212 1001 1000 0011 1000 2122 1110 1000 2110 1001 2244 3223 2223 1111 1101 0001 1001 2233	3322 3321 3212 1322 2121 1001 2324 2121 0021 0012 2111 3312 3254 3443 2331 3212 1110 0022 1100 4443	$\begin{array}{c} 15\\ 15\\ 10\\ 7\\ 4\\ 12\\ 13\\ 6\\ 4\\ 9\\ 11\\ 26\\ 24\\ 18\\ 12\\ 6\\ 5\\ 4\\ 25\end{array}$	1101 2011 2114 2221 1122 1000 1000 1000	3222 2342 4220 1222 2211 1012 0001 0011 2334 5343 4433 2101 0001 1223 1112 0111 3211 1111 11	15 16 14 12 5 2 3 13 29 25 10 3 11 10 8 11 7 7 5	1002 1000 1110 1000 3224 3332 3444 2110 2212 3222 3333 3211 2112 6655 2222 3111 2112 2224 3122	1231 2012 0121 0111 1213 4354 4322 3342 1323 4433 2134 5443 1123 5667 5423 1333 1221 2323 4222 5434	$\begin{array}{c} 6 \\ 7 \\ 4 \\ 10 \\ 27 \\ 22 \\ 27 \\ 13 \\ 21 \\ 19 \\ 28 \\ 14 \\ 30 \\ 36 \\ 18 \\ 12 \\ 16 \\ 20 \\ 24 \end{array}$
01 02 03 04 05 06 07 08 09 10 11 12 13 14 15 16 17 18 19 20 21	$\begin{array}{c} 1100\\ 0010\\ 0000\\ 0112\\ 3343\\ 2222\\ 1112\\ 1010\\ 0000\\ 2101\\ 0111\\ 1324\\ 1111\\ 1113\\ 0111\\ 0000\\ 0000\\ 0000\\ 0000\\ 0100\\ 000\\ 000\\ $	$\begin{array}{c} 1010\\ 0000\\ 0010\\ 3234\\ 2332\\ 1321\\ 3310\\ 0010\\ 0112\\ 3431\\ 2222\\ 4221\\ 2000\\ 4532\\ 2011\\ 0010\\ 1110\\ 0110\\ 0110\\ 0000\\ 0001\\ 0000\\ \end{array}$	$ \begin{array}{c} 1\\ 1\\ 1\\ 23\\ 15\\ 12\\ 3\\ 4\\ 15\\ 11\\ 19\\ 6\\ 20\\ 7\\ 1\\ 3\\ 2\\ 0\\ 2\\ 0\\ \end{array} $	2234 1223 2100 1000 1100 0011 3345 2333 1113 1000 1211 1111 0000 00 0000 0020 1232 2113 4421 2122	4311 2113 1021 0000 0100 1200 4431 2321 3123 0022 2210 2321 00 0111 1000 1122 2212 6556 1322 2333	$ \begin{array}{c} 15\\7\\1\\3\\5\\27\\19\\15\\5\\10\\12\\-\\-\\1\\8\\15\\29\\19\\18\end{array} $	3122 2111 2121 3433 1123 1121 1120 1100 1001 1011 3322 1122 1222 1113 1000 1000	3444 3333 2211 2332 2331 4221 3311 1011 0000 1221 2101 1121 2020 1011 0000 1111 4142 4342 3221 0120 1101	17 12 23 16 14 13 5 2 9 14 11 11 9 1 5 18 25 18 5 4	4333 1122 2212 1001 1000 0011 1000 2122 1110 1000 2110 1001 2244 3223 2223 1111 1101 0001 1001 2233 3223	3322 3321 3212 1322 2121 1001 2324 2121 0021 0012 2111 3312 3254 3443 2331 3212 1110 0022 1100 4443 3432	$\begin{array}{c} 15\\ 15\\ 10\\ 7\\ 4\\ 12\\ 13\\ 6\\ 4\\ 9\\ 11\\ 26\\ 24\\ 18\\ 12\\ 6\\ 5\\ 4\\ 25\\ 22\\ \end{array}$	1101 2011 2114 2221 1122 1000 1000 1000	3222 2342 4220 1222 2211 1012 0001 2334 5343 4433 2101 0001 1223 1112 0111 3211 1111 11	15 16 14 12 5 2 3 13 29 25 10 3 11 10 8 11 7 7 5 4	1002 1000 1110 1000 3224 3332 3444 2110 2212 3222 3333 3211 2112 6655 2222 3111 2112 2224 3122 3333	1231 2012 0121 0111 1213 4354 4322 3342 1323 4433 2134 5443 1123 5667 5423 1333 1221 2323 4222 5434 3422	$\begin{array}{c} 6 \\ 7 \\ 4 \\ 10 \\ 27 \\ 22 \\ 27 \\ 13 \\ 21 \\ 19 \\ 28 \\ 14 \\ 30 \\ 36 \\ 18 \\ 12 \\ 16 \\ 20 \\ 24 \\ 23 \end{array}$
$\begin{array}{c} 01\\ 02\\ 03\\ 04\\ 05\\ 06\\ 07\\ 08\\ 09\\ 10\\ 11\\ 12\\ 13\\ 14\\ 15\\ 16\\ 17\\ 18\\ 19\\ 20\\ 21\\ 22\\ \end{array}$	$\begin{array}{c} 1100\\ 0010\\ 0000\\ 0112\\ 3343\\ 2222\\ 1112\\ 1010\\ 0000\\ 2101\\ 0111\\ 1324\\ 1111\\ 1113\\ 0111\\ 0000\\ 0000\\ 0000\\ 0000\\ 0000\\ 0100\\ 0010\\ \end{array}$	$\begin{array}{c} 1010\\ 0000\\ 0010\\ 3234\\ 2332\\ 1321\\ 3310\\ 0010\\ 0112\\ 3431\\ 2222\\ 4221\\ 2000\\ 4532\\ 2011\\ 0010\\ 1110\\ 0110\\ 0110\\ 0000\\ 0001\\ 0000\\ 0001\\ \end{array}$	$ \begin{array}{c} 1\\ 1\\ 1\\ 6\\ 23\\ 15\\ 12\\ 3\\ 4\\ 15\\ 11\\ 19\\ 6\\ 20\\ 7\\ 1\\ 3\\ 2\\ 0\\ 0\\ 0\\ 0\\ 0\\ 0\\ 0\\ 0\\ 0\\ 0\\ 0\\ 0\\ 0\\$	2234 1223 2100 1000 1100 0011 3345 2333 1113 1000 1211 1111 0000 00 0000 0020 1232 2113 4421 2122 2234	4311 2113 1021 0000 0100 1200 4431 2321 3123 0022 2210 2321 00 0111 1000 1122 2212 6556 1322 2333 4530	$ \begin{array}{c} 15\\7\\1\\3\\5\\27\\19\\15\\5\\10\\12\\-\\-\\1\\8\\15\\29\\19\\18\\23\end{array} $	3122 2111 2121 3433 1123 1121 1120 1100 1001 1000 2113 3234 2233 1010 0001 0000	3444 3333 2211 2332 2331 4221 3311 1011 0000 1221 2101 1121 2020 1011 0000 1111 4142 4342 3221 0120 1101 0010	$\begin{array}{c} 17\\12\\23\\16\\14\\13\\5\\2\\9\\14\\11\\11\\9\\1\\5\\18\\25\\18\\5\\4\\1\end{array}$	4333 1122 2212 1001 1000 0011 1000 2122 1110 1000 2110 1001 2244 3223 2223 1111 1001 2243 3223 3223 2221	3322 3321 3212 1322 2121 1001 2324 2121 0012 2111 3312 3254 3443 2331 3212 1110 0022 1100 4443 3432 3332	$\begin{array}{c} 15\\ 15\\ 10\\ 7\\ 4\\ 12\\ 13\\ 6\\ 4\\ 9\\ 11\\ 26\\ 24\\ 18\\ 12\\ 6\\ 5\\ 4\\ 25\\ 22\\ 18 \end{array}$	1101 2011 2114 2221 1122 1000 1000 1000	3222 2342 4220 1222 2211 1012 0001 2334 5343 4433 2101 0001 1223 1112 0111 3211 1101 2001 1001 2122	$ \begin{array}{c} 15\\16\\14\\12\\5\\2\\3\\13\\29\\25\\10\\3\\11\\10\\8\\11\\7\\7\\5\\4\\10\end{array} $	1002 1000 1110 1000 3224 3332 3444 2110 2212 3222 3333 3211 2112 6655 2222 3111 2112 2224 3122 3333 3234	1231 2012 0121 0111 1213 4354 4322 3342 1323 4433 2134 5443 1123 5667 5423 1333 1221 2323 4222 5434 3422 3432	$\begin{array}{c} 6 \\ 7 \\ 4 \\ 10 \\ 27 \\ 22 \\ 27 \\ 13 \\ 21 \\ 19 \\ 28 \\ 14 \\ 30 \\ 36 \\ 18 \\ 12 \\ 16 \\ 20 \\ 24 \\ 23 \\ 24 \end{array}$
$\begin{array}{c} 01\\ 02\\ 03\\ 04\\ 05\\ 06\\ 07\\ 08\\ 09\\ 10\\ 11\\ 12\\ 13\\ 14\\ 15\\ 16\\ 17\\ 18\\ 19\\ 20\\ 21\\ 22\\ 23\\ \end{array}$	$\begin{array}{c} 1100\\ 0010\\ 0000\\ 0112\\ 3343\\ 2222\\ 1112\\ 1010\\ 0000\\ 2101\\ 0111\\ 1324\\ 1111\\ 1113\\ 0111\\ 0000\\ 000\\$	$\begin{array}{c} 1010\\ 0000\\ 0010\\ 3234\\ 2332\\ 1321\\ 3310\\ 0010\\ 0112\\ 3431\\ 2222\\ 4221\\ 2000\\ 4532\\ 2011\\ 0010\\ 1110\\ 0110\\ 0000\\ 0001\\ 1000\\ 0001\\ 1100\\ \end{array}$	$ \begin{array}{c} 1\\ 1\\ 1\\ 6\\ 23\\ 15\\ 12\\ 3\\ 4\\ 15\\ 11\\ 19\\ 6\\ 20\\ 7\\ 1\\ 3\\ 2\\ 0\\ 2\\ 0\\ 2\\ 3\\ \end{array} $	2234 1223 2100 1000 1100 0011 3345 2333 1113 1000 1211 1111 0000 00 0000 0020 1232 2113 4421 2122 2234 1220	4311 2113 1021 0000 0100 1200 4431 2321 3123 0022 2210 2321 00 0111 1000 1122 2212 6556 1322 2333 4530 0111	$ \begin{array}{c} 15\\7\\1\\3\\5\\27\\19\\15\\5\\10\\12\\-\\-\\1\\8\\15\\29\\19\\18\\23\\8\end{array} $	3122 2111 2121 3433 1123 1121 1120 1100 1001 1000 2113 3234 2233 1010 0001 0000 1111	3444 3333 2211 2332 2331 4221 3311 1011 0000 1221 2101 1121 2020 1011 0000 1111 4142 4342 3221 0120 1101 0010 1235	$\begin{array}{c} 17\\12\\23\\16\\14\\13\\5\\2\\9\\14\\11\\11\\9\\1\\5\\18\\25\\18\\5\\4\\1\\15\end{array}$	43331122221210011000001110002122111010002110100122443223211110012233322322211001	3322 3321 3212 1322 2121 1001 2324 2121 0021 0012 2111 3312 3254 3443 2331 3212 1110 0022 1100 4443 3432 3332 1112	$\begin{array}{c} 15\\ 15\\ 10\\ 7\\ 4\\ 12\\ 13\\ 6\\ 4\\ 9\\ 11\\ 26\\ 24\\ 18\\ 12\\ 6\\ 5\\ 4\\ 25\\ 22\\ 18\\ 7\end{array}$	1101 2011 2114 2221 1122 1000 1000 1000	3222 2342 4220 1222 2211 1012 0001 0011 2334 5343 4433 2101 0001 1223 1112 0111 3211 1101 2001 1001 2122 4433	$\begin{array}{c} 15\\ 16\\ 14\\ 12\\ 5\\ 2\\ 3\\ 13\\ 29\\ 25\\ 10\\ 3\\ 11\\ 10\\ 8\\ 11\\ 7\\ 7\\ 5\\ 4\\ 10\\ 22\\ \end{array}$	1002 1000 1110 1000 3224 3332 3444 2110 2212 3222 3333 3211 2112 6655 2222 3111 2112 2224 3122 3333 3234 2132	1231 2012 0121 0111 1213 4354 4322 3342 1323 4433 2134 5443 1123 5667 5423 1333 1221 2323 4222 5434 3422 3432	$\begin{array}{c} 6 \\ 7 \\ 4 \\ 10 \\ 27 \\ 22 \\ 27 \\ 13 \\ 21 \\ 19 \\ 28 \\ 14 \\ 30 \\ 36 \\ 18 \\ 12 \\ 16 \\ 20 \\ 24 \\ 23 \\ 24 \\ 20 \end{array}$
$\begin{array}{c} 01 \\ 02 \\ 03 \\ 04 \\ 05 \\ 06 \\ 07 \\ 08 \\ 09 \\ 10 \\ 11 \\ 12 \\ 13 \\ 14 \\ 15 \\ 16 \\ 17 \\ 18 \\ 19 \\ 20 \\ 21 \\ 22 \\ 23 \\ 24 \end{array}$	$\begin{array}{c} 1100\\ 0010\\ 0000\\ 0112\\ 3343\\ 2222\\ 1112\\ 1010\\ 0000\\ 2101\\ 0111\\ 1324\\ 1111\\ 1113\\ 0111\\ 0000\\ 0000\\ 0000\\ 0000\\ 0000\\ 0000\\ 0000\\ 0000\\ 0000\\ 0000\\ 0000\\ 0000\\ 0000\\ 0000\\ 1121\\ \end{array}$	$\begin{array}{c} 1010\\ 0000\\ 0010\\ 3234\\ 2332\\ 1321\\ 3310\\ 0010\\ 0112\\ 3431\\ 2222\\ 4221\\ 2000\\ 4532\\ 2011\\ 0010\\ 1110\\ 0110\\ 0000\\ 0001\\ 1100\\ 3311\\ \end{array}$	$\begin{array}{c} 1 \\ 1 \\ 16 \\ 23 \\ 15 \\ 12 \\ 3 \\ 4 \\ 15 \\ 11 \\ 19 \\ 6 \\ 20 \\ 7 \\ 1 \\ 3 \\ 2 \\ 0 \\ 2 \\ 0 \\ 2 \\ 3 \\ 13 \end{array}$	2234 1223 2100 1000 1100 0011 3345 2333 1113 1000 1211 1111 0000 00 0000 0020 1232 2113 4421 2122 2234 1220 1100	4311 2113 1021 0000 0100 1200 4431 2321 3123 0022 2210 2321 00 0111 1000 1122 2212 6556 1322 2333 4530 0111 1320	$ \begin{array}{c} 15\\7\\1\\3\\5\\27\\19\\15\\5\\10\\12\\-\\-\\1\\8\\15\\29\\19\\18\\23\\8\\8\end{array} $	3122 2111 2121 3433 1123 1121 1120 1100 1001 1000 2113 3234 2233 1010 0001 0000 1111 4334	3444 3333 2211 2332 2331 4221 3311 1011 0000 1221 2101 1121 2020 1011 0000 1111 4142 4342 3221 0120 1101 0010 1235 4231	$\begin{array}{c} 17\\12\\23\\16\\14\\13\\5\\2\\9\\14\\11\\11\\9\\1\\5\\18\\25\\18\\5\\4\\1\\15\\24\end{array}$	4333 1122 2212 1001 1000 0011 1000 2122 1110 1000 2110 1001 2244 3223 1111 1001 2233 1111 1001 2233 3223 2221 1001 121	3322 3321 3212 1322 2121 1001 2324 2121 0012 2111 3312 3254 3443 2331 3212 1110 0022 1100 4443 3432 3332 1112 2132	$\begin{array}{c} 15\\ 15\\ 10\\ 7\\ 4\\ 12\\ 13\\ 6\\ 4\\ 9\\ 11\\ 26\\ 24\\ 18\\ 12\\ 6\\ 5\\ 4\\ 25\\ 22\\ 18\\ 7\\ 13 \end{array}$	1101 2011 2114 2221 1122 1000 1000 1000	3222 2342 4220 1222 2211 1012 0001 2334 5343 4433 2101 0001 1223 1112 0111 3211 1101 2001 1001 2122 4433 3222	15 16 14 12 5 2 3 13 29 25 10 3 11 10 8 11 7 7 5 4 10 22 22	1002 1000 1110 1000 3224 3332 3444 2110 2212 3222 3333 3211 2112 6655 2222 3111 2112 2224 3122 3333 3234 2122	1231 2012 0121 0111 1213 4354 4322 3342 1323 4433 2134 5443 1123 5667 5423 1333 1221 2323 4222 5434 3422 3432 3332	$\begin{array}{c} 6 \\ 7 \\ 4 \\ 10 \\ 27 \\ 22 \\ 27 \\ 13 \\ 21 \\ 19 \\ 28 \\ 14 \\ 30 \\ 36 \\ 18 \\ 12 \\ 16 \\ 20 \\ 24 \\ 23 \\ 24 \\ 20 \\ 18 \end{array}$
$\begin{array}{c} 01\\ 02\\ 03\\ 04\\ 05\\ 06\\ 07\\ 08\\ 09\\ 10\\ 11\\ 12\\ 13\\ 14\\ 15\\ 16\\ 17\\ 18\\ 19\\ 20\\ 21\\ 22\\ 23\\ 24\\ 25\\ \end{array}$	$\begin{array}{c} 1100\\ 0010\\ 0000\\ 0112\\ 3343\\ 2222\\ 1112\\ 1010\\ 0000\\ 2101\\ 0111\\ 1324\\ 1111\\ 1113\\ 0111\\ 0000\\ 0000\\ 0000\\ 0000\\ 0000\\ 0000\\ 0000\\ 0000\\ 0000\\ 0000\\ 0000\\ 0000\\ 0112\\ 1121\\ 1110\\ \end{array}$	$\begin{array}{c} 1010\\ 0000\\ 0010\\ 3234\\ 2332\\ 1321\\ 3310\\ 0010\\ 0112\\ 3431\\ 2222\\ 4221\\ 2000\\ 4532\\ 2011\\ 0010\\ 1110\\ 0110\\ 0000\\ 0001\\ 1100\\ 3311\\ 1112\\ \end{array}$	$\begin{array}{c}1\\1\\16\\23\\15\\12\\3\\4\\15\\11\\19\\6\\20\\7\\1\\3\\2\\0\\2\\0\\2\\3\\13\\8\end{array}$	2234 1223 2100 1000 1100 0011 3345 2333 1113 1000 1211 1111 0000 00 0000 0020 1232 2113 4421 2122 2234 1220 1100 0000	4311 2113 1021 0000 0100 1200 4431 2321 3123 0022 2210 2321 00 0111 1000 1122 2212 6556 1322 2333 4530 0111 1320 0010	$ \begin{array}{c} 15\\7\\1\\3\\5\\27\\19\\15\\5\\10\\12\\-\\-\\1\\8\\15\\29\\19\\18\\23\\8\\8\\1\end{array} $	3122 2111 2121 3433 1123 1121 1100 1100 1011 3322 1122 1222 113 1000 2113 3234 2233 1010 0001 0001 1111 4334 2114	3444 3333 2211 2332 2331 4221 3311 1011 0000 1221 2101 1121 2020 1011 0000 1111 4142 4342 3221 0120 1101 0010 1235 4231 3112	$\begin{array}{c} 17\\12\\23\\16\\14\\13\\5\\2\\9\\14\\11\\11\\9\\1\\5\\18\\25\\18\\5\\4\\1\\15\\24\\15\end{array}$	4333 1122 2212 1001 1000 0011 1000 2122 1110 1000 2110 1001 2244 3223 1111 1001 2233 3223 2221 1001 2233 3223 2221 1001 2121 1001	3322 3321 3212 1322 2121 1001 2324 2121 0021 0012 2111 3312 3254 3443 2331 3212 1110 0022 1100 4443 3432 3332 1112 2132 1201	$\begin{array}{c} 15\\ 15\\ 10\\ 7\\ 4\\ 12\\ 13\\ 6\\ 4\\ 9\\ 11\\ 26\\ 24\\ 18\\ 12\\ 6\\ 5\\ 4\\ 25\\ 22\\ 18\\ 7\\ 13\\ 9\end{array}$	$\begin{array}{c} 1101\\ 2011\\ 2011\\ 2114\\ 2221\\ 1122\\ 1000\\ 1000\\ 1000\\ 1000\\ 3434\\ 3233\\ 2112\\ 1010\\ 1101\\ 2111\\ 3110\\ 2101\\ 1011\\ 1111\\ 1010\\ 2000\\ 0012\\ 1133\\ 3334\\ 2122 \end{array}$	3222 2342 4220 1222 2211 1012 0001 0011 2334 5343 4433 2101 0001 1223 1112 0111 3211 1101 2001 1001 2122 4433 3222 3442	$\begin{array}{c} 15\\ 16\\ 14\\ 12\\ 5\\ 2\\ 3\\ 13\\ 29\\ 25\\ 10\\ 3\\ 11\\ 10\\ 8\\ 11\\ 7\\ 7\\ 5\\ 4\\ 10\\ 22\\ 22\\ 20\\ \end{array}$	1002 1000 1110 1000 1002 3224 3332 3444 2110 3222 3333 3211 2112 6655 2222 3111 2112 2224 3121 2122 3111 2112 3234 2122 1131	$\begin{array}{c} 1231\\ 2012\\ 0121\\ 0111\\ 1213\\ 4354\\ 4322\\ 3342\\ 1323\\ 4433\\ 2134\\ 5443\\ 1123\\ 5667\\ 5423\\ 1333\\ 1221\\ 2323\\ 4222\\ 5434\\ 3422\\ 3432\\ 4332\\ 3332\\ 2312\\ \end{array}$	$\begin{array}{c} 6 \\ 7 \\ 4 \\ 10 \\ 27 \\ 22 \\ 27 \\ 13 \\ 21 \\ 19 \\ 28 \\ 14 \\ 30 \\ 36 \\ 18 \\ 12 \\ 16 \\ 20 \\ 24 \\ 23 \\ 24 \\ 20 \\ 18 \\ 14 \end{array}$
$\begin{array}{c} 0\\ 0\\ 0\\ 0\\ 0\\ 0\\ 0\\ 0\\ 0\\ 0\\ 0\\ 0\\ 0\\ $	$\begin{array}{c} 1100\\ 0010\\ 0000\\ 0112\\ 3343\\ 2222\\ 1112\\ 1010\\ 0000\\ 2101\\ 0111\\ 1324\\ 1111\\ 1113\\ 0111\\ 0000\\ 0000\\ 0000\\ 0000\\ 0000\\ 0000\\ 0000\\ 0000\\ 0000\\ 0000\\ 0000\\ 0100\\ 0000\\ 01121\\ 1110\\ 2100\\ \end{array}$	$\begin{array}{c} 1010\\ 0000\\ 0010\\ 3234\\ 2332\\ 1321\\ 3310\\ 0010\\ 0112\\ 3431\\ 2222\\ 4221\\ 2000\\ 4532\\ 2011\\ 0010\\ 1110\\ 0100\\ 1110\\ 0000\\ 0001\\ 1100\\ 3311\\ 1112\\ 0000\\ \end{array}$	$\begin{array}{c}1\\1\\16\\23\\15\\12\\3\\4\\15\\11\\19\\6\\20\\7\\1\\3\\2\\0\\2\\3\\13\\8\\3\end{array}$	$\begin{array}{c} 2234\\ 1223\\ 2100\\ 1000\\ 1100\\ 0011\\ 3345\\ 2333\\ 1113\\ 1000\\ 1211\\ 1111\\ 0000\\\\00\\ 0000\\ 0020\\ 1232\\ 2113\\ 4421\\ 2122\\ 2234\\ 1220\\ 1100\\ 0000\\ 0000\\ 0000\\ \end{array}$	4311 2113 1021 0000 0100 1200 4431 2321 3123 0022 2210 2321 00 0111 1000 1122 2212 6556 1322 2333 4530 0111 1320 0010 0001	$ \begin{array}{c} 15\\7\\1\\3\\5\\27\\19\\15\\5\\10\\12\\-\\-\\1\\8\\15\\29\\19\\18\\23\\8\\8\\1\\1\end{array} $	3122 2111 2121 3433 1123 1121 1100 1100 1011 3322 1122 1122 1122 1222 1113 1000 2113 3234 2233 1010 0001 0000 1111 4334 2114 2211	3444 3333 2211 2332 2331 4221 3311 1011 0000 1221 2101 1121 2020 1011 0000 1111 4142 4342 3221 0120 1101 0010 1235 4231 3112 2222	$\begin{array}{c} 17\\12\\23\\16\\14\\13\\5\\2\\9\\14\\11\\11\\9\\1\\5\\18\\25\\18\\5\\4\\1\\15\\24\\15\\14\end{array}$	4333 1122 2212 1001 1000 0011 1000 2122 1110 1000 2122 1110 1001 2244 3223 1111 1001 2233 3223 2221 1001 2233 3223 2221 1001 1121 2111 1011	3322 3321 3212 1322 2121 1001 2324 2121 0012 2111 3312 3254 3443 2331 3212 1110 0022 1100 4443 3432 3332 1112 2132 1201	$\begin{array}{c} 15\\ 15\\ 10\\ 7\\ 4\\ 12\\ 13\\ 6\\ 4\\ 9\\ 11\\ 26\\ 24\\ 18\\ 12\\ 6\\ 5\\ 4\\ 25\\ 22\\ 18\\ 7\\ 13\\ 9\\ 7\end{array}$	$\begin{array}{c} 1101\\ 2011\\ 2114\\ 2221\\ 1122\\ 1000\\ 1000\\ 1000\\ 1000\\ 3434\\ 3233\\ 2112\\ 1010\\ 1101\\ 2111\\ 3110\\ 2101\\ 1011\\ 1111\\ 1010\\ 2000\\ 0012\\ 1133\\ 3334\\ 2122\\ 3212\\ \end{array}$	3222 2342 4220 1222 2211 1012 0001 0011 2334 5343 4433 2101 0001 1223 1112 0111 3211 1101 2001 1001 2122 4433 3222 3442 3132	$\begin{array}{c} 15\\ 16\\ 14\\ 12\\ 5\\ 2\\ 3\\ 13\\ 29\\ 25\\ 10\\ 3\\ 11\\ 10\\ 8\\ 11\\ 7\\ 7\\ 5\\ 4\\ 10\\ 22\\ 20\\ 17\\ \end{array}$	1002 1000 1110 1000 1002 3224 3332 3444 2110 2212 3333 3211 2112 6655 2222 3111 2112 2655 3224 3121 2122 3333 3234 2122 1131 2111	$\begin{array}{c} 1231\\ 2012\\ 0121\\ 0111\\ 1213\\ 4354\\ 4322\\ 3342\\ 1323\\ 4433\\ 2134\\ 5443\\ 1123\\ 5667\\ 5423\\ 1333\\ 1221\\ 2323\\ 4222\\ 5434\\ 3422\\ 3432\\ 3332\\ 2312\\ 2211\\ \end{array}$	$\begin{array}{c} 6 \\ 7 \\ 4 \\ 10 \\ 27 \\ 22 \\ 27 \\ 13 \\ 21 \\ 19 \\ 28 \\ 14 \\ 30 \\ 36 \\ 18 \\ 12 \\ 16 \\ 20 \\ 24 \\ 23 \\ 24 \\ 20 \\ 18 \\ 14 \\ 11 \end{array}$
$\begin{array}{c} 01\\ 02\\ 03\\ 04\\ 05\\ 06\\ 07\\ 08\\ 09\\ 10\\ 11\\ 12\\ 13\\ 14\\ 15\\ 16\\ 17\\ 18\\ 19\\ 20\\ 21\\ 22\\ 23\\ 24\\ 25\\ 26\\ 27\\ \end{array}$	$\begin{array}{c} 1100\\ 0010\\ 0000\\ 0112\\ 3343\\ 2222\\ 1112\\ 1010\\ 0000\\ 2101\\ 0111\\ 1324\\ 1111\\ 1132\\ 0111\\ 0000\\ 0000\\ 0000\\ 0000\\ 0000\\ 0000\\ 0000\\ 0000\\ 0000\\ 0000\\ 0000\\ 0000\\ 0000\\ 0100\\ 0000\\ 1121\\ 1110\\ 2100\\ 1000\\ 0000\\ 0000\\ 0000\\ 0001\\ 0001\\ 0001\\ 0001\\ 0001\\ 0001\\ 0001\\ 0001\\ 0000\\ 000\\ 0000\\ 000$	$\begin{array}{c} 1010\\ 0000\\ 0010\\ 3234\\ 2332\\ 1321\\ 3310\\ 0010\\ 0112\\ 3431\\ 2222\\ 4221\\ 2000\\ 4532\\ 2011\\ 0010\\ 1110\\ 0100\\ 1110\\ 0000\\ 0001\\ 1100\\ 3311\\ 1112\\ 0000\\ 2233\\ \end{array}$	$\begin{array}{c}1\\1\\1\\6\\23\\15\\12\\3\\4\\15\\11\\19\\6\\20\\7\\1\\3\\2\\0\\2\\0\\2\\3\\13\\8\\3\\11\end{array}$	2234 1223 2100 1000 1100 0011 3345 2333 1113 1000 1211 1111 0000 00 0000 0020 1232 2113 4421 2122 2234 1220 1100 0000 0000 1112	4311 2113 1021 0000 0100 1200 4431 2321 3123 0022 2210 2321 00 0111 1000 1122 2212 6556 1322 2333 4530 0111 1320 0010 00011 3434	$ \begin{array}{c} 15\\7\\1\\3\\5\\27\\19\\15\\5\\10\\12\\-\\-\\1\\8\\15\\29\\19\\18\\23\\8\\8\\1\\1\\19\end{array} $	3122 2111 2121 3433 1123 1121 1100 1100 1011 3322 1122 1222 113 1000 2113 3234 2233 1010 0001 0000 1111 4334 2114 2111	3444 3333 2211 2332 2331 4221 3311 1011 0000 1221 2101 1121 2020 1011 0000 1111 4142 4342 3221 0120 1101 0010 1235 4231 3112 2222 0210	$\begin{array}{c} 17\\12\\23\\16\\14\\13\\5\\2\\9\\14\\11\\11\\9\\1\\5\\18\\25\\18\\5\\4\\1\\15\\24\\15\\14\\8\end{array}$	4333 1122 2212 1001 1000 0011 1000 2122 1110 1000 2122 1110 1001 2244 3223 1111 1001 2233 3223 2221 1001 10233 3223 2221 1001 1121 2111 1001	3322 3321 3212 1322 2121 1001 2324 2121 0012 2111 3312 3254 3443 2331 3212 1110 0022 1100 4443 3432 3332 1112 2132 1201 1123	$\begin{array}{c} 15\\ 15\\ 10\\ 7\\ 4\\ 12\\ 13\\ 6\\ 4\\ 9\\ 11\\ 26\\ 24\\ 18\\ 12\\ 6\\ 5\\ 4\\ 25\\ 22\\ 18\\ 7\\ 13\\ 9\\ 7\\ 9\end{array}$	$\begin{array}{c} 1101\\ 2011\\ 2114\\ 2221\\ 1122\\ 1000\\ 1000\\ 1000\\ 1000\\ 3434\\ 3233\\ 2112\\ 1010\\ 1101\\ 2111\\ 3110\\ 2101\\ 1011\\ 1111\\ 1010\\ 2000\\ 0012\\ 1133\\ 3334\\ 2122\\ 3212\\ 2223\\ \end{array}$	3222 2342 4220 1222 2211 1012 0001 0011 2334 5343 4433 2101 0001 1223 1112 0111 3211 1101 2001 1001 2122 4433 3222 3442 3132 2331	$\begin{array}{c} 15\\ 16\\ 14\\ 12\\ 5\\ 2\\ 3\\ 13\\ 29\\ 25\\ 10\\ 3\\ 11\\ 10\\ 8\\ 11\\ 7\\ 7\\ 5\\ 4\\ 10\\ 22\\ 20\\ 17\\ 18 \end{array}$	1002 1000 1110 1000 1002 3224 3332 3444 2110 2212 3333 3211 2112 6655 2222 3111 2112 6655 2222 3111 2112 2244 3122 3333 3234 2122 1131 2111 1010	1231 2012 0121 0111 1213 4354 4322 3342 1323 4433 2134 5443 1123 5667 5423 1333 1221 2323 4222 5434 3422 3432 3322 2312 2312 2211 0100	$\begin{array}{c} 6 \\ 7 \\ 4 \\ 10 \\ 27 \\ 22 \\ 27 \\ 13 \\ 21 \\ 19 \\ 28 \\ 14 \\ 30 \\ 36 \\ 18 \\ 12 \\ 16 \\ 20 \\ 24 \\ 23 \\ 24 \\ 20 \\ 18 \\ 14 \\ 11 \\ 3 \end{array}$
$\begin{array}{c} 01\\ 02\\ 03\\ 04\\ 05\\ 06\\ 07\\ 08\\ 09\\ 10\\ 11\\ 12\\ 13\\ 14\\ 15\\ 16\\ 17\\ 18\\ 19\\ 20\\ 21\\ 22\\ 23\\ 24\\ 25\\ 26\\ 27\\ 28\\ \end{array}$	$\begin{array}{c} 1100\\ 0010\\ 0000\\ 0112\\ 3343\\ 2222\\ 1112\\ 1010\\ 0000\\ 2101\\ 0111\\ 1324\\ 1111\\ 1132\\ 0111\\ 0000\\ 0000\\ 0000\\ 0000\\ 0000\\ 0000\\ 0000\\ 0000\\ 0000\\ 0000\\ 0000\\ 0000\\ 0100\\ 0000\\ 01121\\ 1110\\ 2100\\ 1000\\ 5434 \end{array}$	$\begin{array}{c} 1010\\ 0000\\ 0010\\ 3234\\ 2332\\ 1321\\ 3310\\ 0010\\ 0112\\ 3431\\ 2222\\ 4221\\ 2000\\ 4532\\ 2011\\ 0010\\ 1110\\ 0100\\ 1110\\ 0000\\ 0001\\ 1100\\ 3311\\ 1112\\ 0000\\ 2233\\ 3301\\ \end{array}$	$\begin{array}{c} 1 \\ 1 \\ 1 \\ 6 \\ 23 \\ 15 \\ 12 \\ 3 \\ 4 \\ 15 \\ 11 \\ 19 \\ 6 \\ 20 \\ 7 \\ 1 \\ 3 \\ 2 \\ 0 \\ 2 \\ 3 \\ 13 \\ 8 \\ 3 \\ 11 \\ 23 \end{array}$	2234 1223 2100 1000 1100 0011 3345 2333 1113 1000 1211 1111 0000 00 0000 0020 1232 2113 4421 2122 2234 1220 1100 0000 0000 1112 3331	4311 2113 1021 0000 0100 1200 4431 2321 3123 0022 2210 2321 00 0111 1000 1122 2212 6556 1322 2333 4530 0111 1320 0010 0001 3434 2433	$ \begin{array}{c} 15\\7\\1\\3\\5\\27\\19\\15\\5\\10\\12\\-\\-\\1\\8\\15\\29\\19\\18\\23\\8\\8\\1\\1\\19\\22\end{array} $	3122 2111 2121 3433 1123 1121 1100 1100 1011 3322 1122 1222 113 1000 2113 3234 2233 1010 0001 0001 0001 0000 1111 2111 2111	3444 3333 2211 2332 2331 4221 3311 1011 0000 1221 2101 1121 2020 1011 0000 1111 4142 4342 3221 0120 1101 0010 1235 4231 3112 2222 0210 1011	$\begin{array}{c} 17\\12\\23\\16\\14\\13\\5\\2\\9\\14\\11\\11\\9\\1\\5\\18\\25\\18\\5\\4\\1\\15\\24\\15\\14\\8\\8\end{array}$	4333 1122 2212 1001 1000 0011 1000 2122 1110 1000 2122 1110 1001 2244 3223 2211 1001 2233 3223 2221 1001 2233 3223 2221 1001 1121 2111 1001 2123	3322 3321 3212 1322 2121 1001 2324 2121 0012 2111 3312 3254 3443 2331 3212 1110 0022 1100 4443 3432 3332 1112 2121 1201 1123 4333	$\begin{array}{c} 15\\ 15\\ 10\\ 7\\ 4\\ 12\\ 13\\ 6\\ 4\\ 9\\ 11\\ 26\\ 24\\ 18\\ 12\\ 6\\ 5\\ 4\\ 25\\ 22\\ 18\\ 7\\ 13\\ 9\\ 7\\ 9\\ 21 \end{array}$	$\begin{array}{c} 1101\\ 2011\\ 2011\\ 2114\\ 2221\\ 1122\\ 1000\\ 1000\\ 1000\\ 1000\\ 3434\\ 3233\\ 2112\\ 1010\\ 1101\\ 2111\\ 3110\\ 2101\\ 1011\\ 1111\\ 1010\\ 2000\\ 0012\\ 1133\\ 3334\\ 2122\\ 3212\\ 2223\\ 1102\\ \end{array}$	3222 2342 4220 1222 2211 1012 0001 2334 5343 4433 2101 0001 1223 1112 0111 3211 1101 2001 1001 2122 4433 3222 3442 3132 2331 2212	$\begin{array}{c} 15\\ 16\\ 14\\ 12\\ 5\\ 2\\ 3\\ 13\\ 29\\ 25\\ 10\\ 3\\ 11\\ 10\\ 8\\ 11\\ 7\\ 7\\ 5\\ 4\\ 10\\ 22\\ 20\\ 17\\ 18\\ 11\\ \end{array}$	1002 1000 1100 1000 3224 3332 3444 2110 2212 3333 3211 2112 6655 2222 3111 2112 6655 2222 3111 2112 2244 3122 3333 3234 2122 1131 2111 1010 1000	1231 2012 0121 0111 1213 4354 4322 3342 1323 4433 2134 5443 1123 5667 5423 1333 1221 2323 4222 5434 3422 3432 3322 2312 2312 2211 0100 0011	$\begin{array}{c} 6 \\ 7 \\ 4 \\ 10 \\ 27 \\ 22 \\ 27 \\ 13 \\ 21 \\ 19 \\ 28 \\ 14 \\ 30 \\ 36 \\ 18 \\ 12 \\ 16 \\ 20 \\ 24 \\ 23 \\ 24 \\ 20 \\ 18 \\ 14 \\ 11 \\ 3 \\ 3 \end{array}$
$\begin{array}{c} 01\\ 02\\ 03\\ 04\\ 05\\ 06\\ 07\\ 08\\ 09\\ 10\\ 11\\ 12\\ 13\\ 14\\ 15\\ 16\\ 17\\ 18\\ 19\\ 20\\ 21\\ 22\\ 23\\ 24\\ 25\\ 26\\ 27\\ 28\\ 29\\ \end{array}$	$\begin{array}{c} 1100\\ 0010\\ 0000\\ 0112\\ 3343\\ 2222\\ 1112\\ 1010\\ 0000\\ 2101\\ 0111\\ 1324\\ 1111\\ 1132\\ 0111\\ 0000\\ 0000\\ 0000\\ 0000\\ 0000\\ 0000\\ 0000\\ 0000\\ 0000\\ 0000\\ 0000\\ 0000\\ 0100\\ 0000\\ 0100\\ 0000\\ 0100\\ 0000\\ 0100\\ 0000\\ 0100\\ 0000\\ 0100\\ 0000\\ 0100\\ 0000\\ 0100\\ 0000\\ 0100\\ 0000\\ 0100\\ 0000\\ 0100\\ 000\\ 000\\ 000\\ 000\\ 000\\ 0000\\ 0000\\ 0000\\ 0000\\ 0000\\ 0000\\ 000\\$	$\begin{array}{c} 1010\\ 0000\\ 0010\\ 3234\\ 2332\\ 1321\\ 3310\\ 0010\\ 0112\\ 3431\\ 2222\\ 4221\\ 2000\\ 4532\\ 2011\\ 0010\\ 1110\\ 0100\\ 1110\\ 0000\\ 0001\\ 1100\\ 3311\\ 1112\\ 0000\\ 2233\\ 3301\\ 0010\\ \end{array}$	$\begin{array}{c}1\\1\\1\\6\\23\\15\\12\\3\\4\\15\\11\\19\\6\\20\\7\\1\\3\\2\\0\\2\\3\\13\\8\\3\\11\\23\\4\end{array}$	$\begin{array}{c} 2234\\ 1223\\ 2100\\ 1000\\ 1100\\ 0011\\ 3345\\ 2333\\ 1113\\ 1000\\ 1211\\ 1111\\ 0000\\\\00\\ 0000\\ 0020\\ 1232\\ 2113\\ 4421\\ 2122\\ 2234\\ 1220\\ 1100\\ 0000\\ 0000\\ 1112\\ 3331\\ 2123\\ \end{array}$	4311 2113 1021 0000 0100 1200 4431 2321 3123 0022 2210 2321 00 0111 1000 1122 2212 6556 1322 2333 4530 0111 1320 0010 0001 3434 2433 2321	$ \begin{array}{c} 15\\7\\1\\3\\5\\27\\19\\15\\5\\10\\12\\-\\-\\1\\8\\15\\29\\19\\18\\23\\8\\8\\1\\1\\19\\22\\16\end{array} $	3122 2111 2121 3433 1123 1121 1100 1100 1011 3322 1122 1222 113 1000 2113 3234 2233 1010 0001 0000 1111 4334 2114 2111 1010	3444 3333 2211 2332 2331 4221 3311 1011 0000 1221 2101 1121 2020 1011 0000 1111 4142 4342 3221 0120 1101 0010 1235 4231 3112 2222 0210 1011 1121	$\begin{array}{c} 17\\12\\23\\16\\14\\13\\5\\2\\9\\14\\11\\11\\9\\1\\5\\18\\25\\18\\5\\4\\1\\15\\24\\15\\14\\8\\8\\7\end{array}$	4333 1122 2212 1001 1000 0011 1000 2122 1110 1000 2122 1110 1001 2244 3223 2211 1001 2233 3223 2221 1001 2233 3223 2221 1001 1213 4232	3322 3321 3212 1322 2121 1001 2324 2121 0012 2111 3312 3254 3443 2331 3212 1110 0022 1100 4443 3432 3332 1112 2101 1123 4333 3244	$\begin{array}{c} 15\\ 15\\ 10\\ 7\\ 4\\ 12\\ 13\\ 6\\ 4\\ 9\\ 11\\ 26\\ 24\\ 18\\ 12\\ 6\\ 5\\ 4\\ 25\\ 22\\ 18\\ 7\\ 13\\ 9\\ 7\\ 9\\ 21\\ 24 \end{array}$	$\begin{array}{c} 1101\\ 2011\\ 2011\\ 2114\\ 2221\\ 1122\\ 1000\\ 1000\\ 1000\\ 1000\\ 3434\\ 3233\\ 2112\\ 1010\\ 1101\\ 2111\\ 3110\\ 2101\\ 1011\\ 1111\\ 1010\\ 2000\\ 0012\\ 1133\\ 3334\\ 2122\\ 3212\\ 2223\\ 1102\\ 1212\\ \end{array}$	3222 2342 4220 1222 2211 1012 0001 0011 2334 5343 4433 2101 0001 1223 1112 0111 3211 1101 2001 1001 2122 4433 3222 3442 3132 2331 2212 1112	$\begin{array}{c} 15\\ 16\\ 14\\ 12\\ 5\\ 2\\ 3\\ 13\\ 29\\ 25\\ 10\\ 3\\ 11\\ 10\\ 8\\ 11\\ 7\\ 7\\ 5\\ 4\\ 10\\ 22\\ 20\\ 17\\ 18\\ 11\\ 11\\ \end{array}$	1002 1000 1110 1000 3224 3332 3444 2110 2212 3333 3211 2112 6655 2222 3111 2112 6655 2222 3111 2112 2655 2222 3111 2112 2244 3122 3333 3234 2122 1131 2111 1010 1000 1001	1231 2012 0121 0111 1213 4354 4322 3342 1323 4433 2134 5443 1123 5667 5423 1333 1221 2323 4222 5434 3422 3432 3322 2312 2312 2211 0100 0011 0111	$\begin{array}{c} 6 \\ 7 \\ 4 \\ 10 \\ 27 \\ 22 \\ 27 \\ 13 \\ 21 \\ 19 \\ 28 \\ 14 \\ 30 \\ 36 \\ 18 \\ 12 \\ 16 \\ 20 \\ 24 \\ 23 \\ 24 \\ 20 \\ 18 \\ 14 \\ 11 \\ 3 \\ 3 \\ 5 \end{array}$
$\begin{array}{c} 01\\ 02\\ 03\\ 04\\ 05\\ 06\\ 07\\ 08\\ 09\\ 10\\ 11\\ 12\\ 13\\ 14\\ 15\\ 16\\ 17\\ 18\\ 19\\ 20\\ 21\\ 22\\ 23\\ 24\\ 25\\ 26\\ 27\\ 28 \end{array}$	$\begin{array}{c} 1100\\ 0010\\ 0000\\ 0112\\ 3343\\ 2222\\ 1112\\ 1010\\ 0000\\ 2101\\ 0111\\ 1324\\ 1111\\ 1132\\ 0111\\ 0000\\ 0000\\ 0000\\ 0000\\ 0000\\ 0000\\ 0000\\ 0000\\ 0000\\ 0000\\ 0000\\ 0000\\ 0100\\ 0000\\ 01121\\ 1110\\ 2100\\ 1000\\ 5434 \end{array}$	$\begin{array}{c} 1010\\ 0000\\ 0010\\ 3234\\ 2332\\ 1321\\ 3310\\ 0010\\ 0112\\ 3431\\ 2222\\ 4221\\ 2000\\ 4532\\ 2011\\ 0010\\ 1110\\ 0100\\ 1110\\ 0000\\ 0001\\ 1100\\ 3311\\ 1112\\ 0000\\ 2233\\ 3301\\ \end{array}$	$\begin{array}{c}1\\1\\1\\6\\23\\15\\12\\3\\4\\15\\11\\19\\6\\20\\7\\1\\3\\2\\0\\2\\3\\11\\23\\8\\3\\11\\23\\4\\4\end{array}$	2234 1223 2100 1000 1100 0011 3345 2333 1113 1000 1211 1111 0000 00 0000 0020 1232 2113 4421 2122 2234 1220 1100 0000 0000 1112 3331	4311 2113 1021 0000 0100 1200 4431 2321 3123 0022 2210 2321 00 0111 1000 1122 2212 6556 1322 2333 4530 0111 1320 0010 0001 3434 2433 2321	$ \begin{array}{c} 15\\7\\1\\3\\5\\27\\19\\15\\5\\10\\12\\-\\-\\1\\8\\15\\29\\19\\18\\23\\8\\8\\1\\1\\19\\22\\16\\11\end{array} $	3122 2111 2121 3433 1123 1121 1100 1100 1011 3322 1122 1222 113 1000 2113 3234 2233 1010 0001 0001 0001 0000 1111 2111 2111	3444 3333 2211 2332 2331 4221 3311 1011 0000 1221 2101 1121 2020 1011 0000 1111 4142 4342 3221 0120 1101 0010 1235 4231 3112 2222 0210 1011	$\begin{array}{c} 17\\12\\23\\16\\14\\13\\5\\2\\9\\14\\11\\11\\9\\1\\5\\18\\25\\18\\5\\4\\1\\15\\24\\15\\14\\8\\8\end{array}$	4333 1122 2212 1001 1000 0011 1000 2122 1110 1000 2122 1110 1001 2244 3223 2211 1001 2233 3223 2221 1001 2233 3223 2221 1001 1121 2111 1001 2123	3322 3321 3212 1322 2121 1001 2324 2121 0012 2111 3312 3254 3443 2331 3212 1110 0022 1100 4443 3432 3332 1112 2121 1201 1123 4333	$\begin{array}{c} 15\\ 15\\ 10\\ 7\\ 4\\ 12\\ 13\\ 6\\ 4\\ 9\\ 11\\ 26\\ 24\\ 18\\ 12\\ 6\\ 5\\ 4\\ 25\\ 22\\ 18\\ 7\\ 13\\ 9\\ 7\\ 9\\ 21\\ 24 \end{array}$	$\begin{array}{c} 1101\\ 2011\\ 2011\\ 2114\\ 2221\\ 1122\\ 1000\\ 1000\\ 1000\\ 1000\\ 3434\\ 3233\\ 2112\\ 1010\\ 1101\\ 2111\\ 3110\\ 2101\\ 1011\\ 1111\\ 1010\\ 2000\\ 0012\\ 1133\\ 3334\\ 2122\\ 3212\\ 2223\\ 1102\\ \end{array}$	3222 2342 4220 1222 2211 1012 0001 2334 5343 4433 2101 0001 1223 1112 0111 3211 1101 2001 1001 2122 4433 3222 3442 3132 2331 2212	$\begin{array}{c} 15\\ 16\\ 14\\ 12\\ 5\\ 2\\ 3\\ 13\\ 29\\ 25\\ 10\\ 3\\ 11\\ 10\\ 8\\ 11\\ 7\\ 7\\ 5\\ 4\\ 10\\ 22\\ 20\\ 17\\ 18\\ 11\\ 11\\ \end{array}$	1002 1000 1100 1000 3224 3332 3444 2110 2212 3333 3211 2112 6655 2222 3111 2112 6655 2222 3111 2112 2244 3122 3333 3234 2122 1131 2111 1010 1000	1231 2012 0121 0111 1213 4354 4322 3342 1323 4433 2134 5443 1123 5667 5423 1333 1221 2323 4222 5434 3422 3432 3322 2312 2312 2211 0100 0011	$\begin{array}{c} 6 \\ 7 \\ 4 \\ 10 \\ 27 \\ 22 \\ 27 \\ 13 \\ 21 \\ 19 \\ 28 \\ 14 \\ 30 \\ 36 \\ 18 \\ 12 \\ 16 \\ 20 \\ 24 \\ 23 \\ 24 \\ 20 \\ 18 \\ 14 \\ 11 \\ 3 \\ 3 \end{array}$

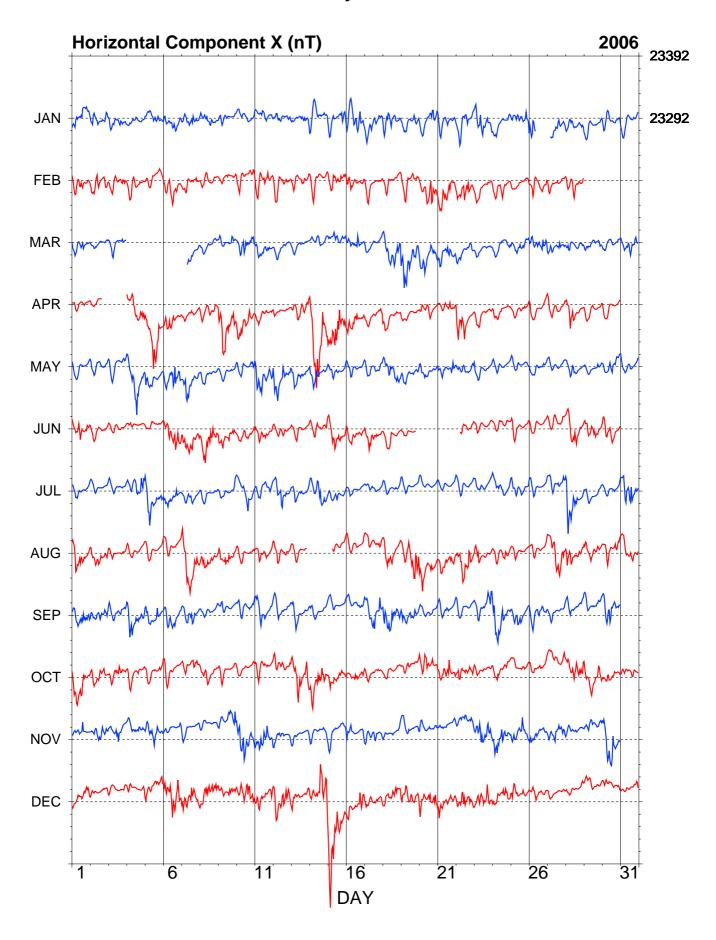
Table 5.6. K indices and daily K sums measured at Gnangara in 2006.

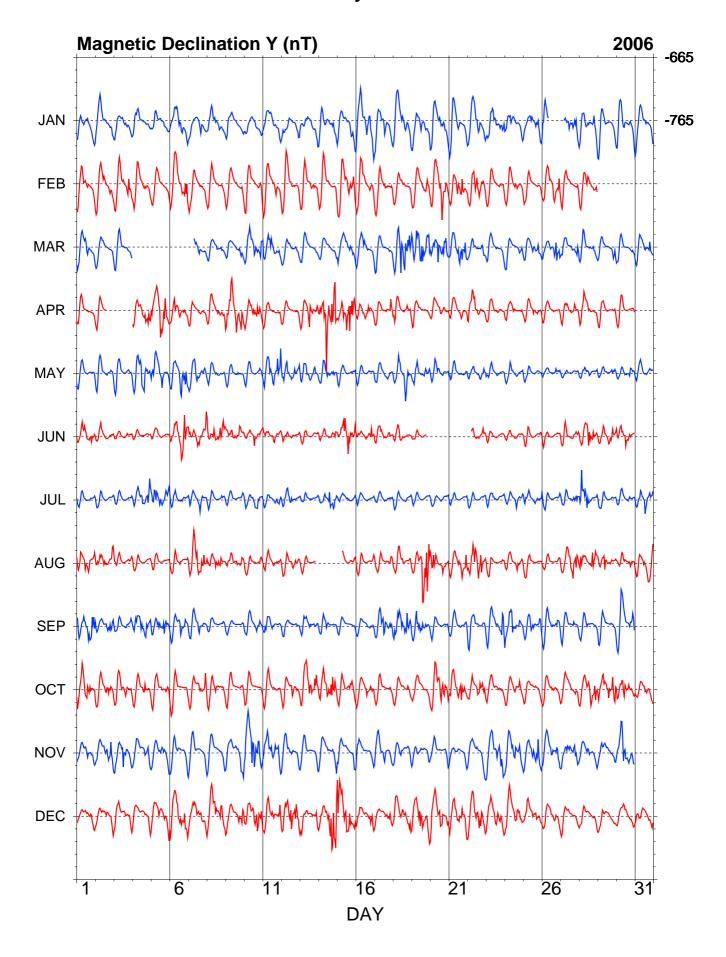
Commencement			t	SSC-amplitudes		Maximum 3hr K indices St			orm Ran		End		
Mth	Day	Hr	Mn	D(')	H(nT) Z(nT)	Day (3hr Periods)	K	D(')	H(nT)	Z(nT)	Mth	Day	Hr
Feb	20	05	58			20(5,6)	5	18.3	60.2	93.1	Feb	20	21
Mar	18	06	00			18(4,6),19(4),20(4)	5	17.0	86.7	111.3	Mar	20	21
Apr	05	09	00			5(5)	7	29.3	132.9	184.7	Apr	05	22
	14	03	00			14(4,6,8)	6	34.4	189.1	227.6		16	03
May	06	12	00			6(5,6)	5	19.7	119.1	83.1	May	08	14
Aug	19	10	57			19(5,8)	6	7.9	53.6	38.6	Aug	20	10
Dec	14	14	14	2.7	61.65 27.67	14(8)	7	26.3	191.1	165.6	Dec	15	17

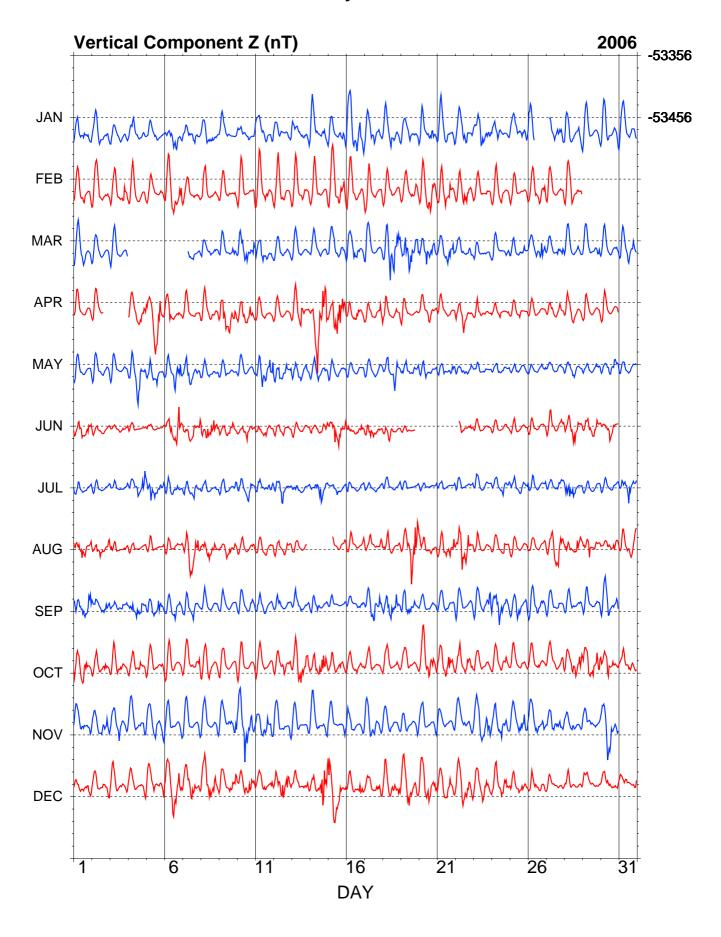
 Table 5.7.
 Principal magnetic storms observed at Gnangara in 2006.

UT Date				Type & Q	uality	Chief movement (nT)				
Mth	Day	Hr	Mn	ssc/ssc*	A,B,Ċ	H(x)	D(y)	Z		
Jul	09	21	37	ssc	а	4.13	13.14	9.31		
	27	13	53	ssc	а	9.68	5.68	6.8		
Aug	17	07	21	ssc	а	12.31	18.12	13.74		
Dec	14	14	14	ssc	а	61.65	18.23	27.67		
Mth	Day	U Sta		iovement Iax End	Amplitude (nT) Confirmati H(x) D(y) Z					
May	02	06:	30 06	5:37 06:49	3.6	1.2 6	.0	solar		

Table 5.8.Sudden storm commencements and solar flare effectsobserved at Gnangara in 2006.







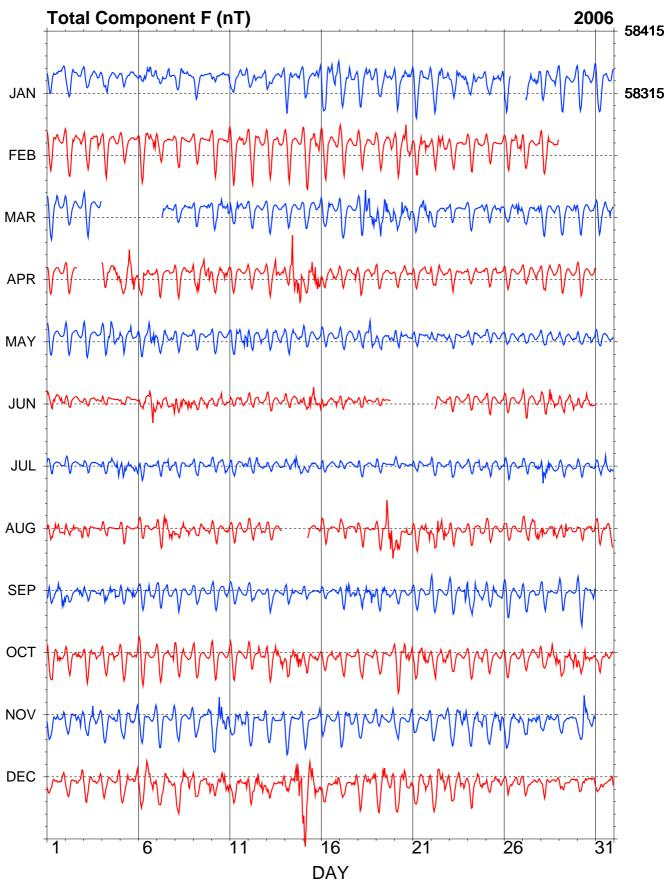


Figure 5.3. Hourly mean values in X, Y, Z and F measured at Gnangara.

6. Canberra

The Canberra magnetic observatory is the principal observatory in the Australian geomagnetic observatory network. It is located in the Australian Capital Territory, approximately 30 km to the east of the city of Canberra.

The observatory is on an 8 hectare site and comprises:

- a Recorder House;
- a Variometer House 85 m NW of the Recorder House;
- a Secondary Variometer House some 70 m to the west of the Recorder House;
- an Absolute House 60 m NE of the Recorder House;
- a Comparison House 12 m west of the Absolute House;
- a Test House some 210 m north of the Recorder House;
- the Geoscience Australia Magnetometer Calibration Facility some 100 m SE of the Recorder House;
- a sheltered external observation site;
- four azimuth pillars, and;
- two seismic vaults.

Variometers

The variometers used during 2006 are described in Table 6.2.

During 2006, the principal variometer, a Narod ring-core fluxgate, operated on a pier in the eastern room of the Variometer House. Total intensity variations were monitored in the western room of the Variometer House. A LEMI 3-component fluxgate variometer, housed in the Secondary Variometer House, served as a backup instrument.

Absolute instruments

The principal absolute magnetometers used at Canberra and their adopted corrections for 2006 are described in Table 6.3.

The absolute instruments used at Canberra also served as the Australian observatory reference instruments. Intercomparison of various DIMs at the 11th IAGA workshop in Kakioka, Japan resulted in corrections to D of 0.0' and I of -0.15' for the DI0048.

International comparison via a travelling reference PPM to other nations' PPMs and frequency standards has shown that no F correction is necessary.

These instrument corrections have not been applied to the 2006 Canberra data as the uncertainty in the I correction is the same magnitude as the correction itself. The F and D corrections adopted corrections are zero.

At the 2006 mean magnetic field values at Canberra these D, I, and F corrections translate to corrections of:

 $\Delta X = -3.0 \text{ nT}$ $\Delta Y = -0.7 \text{ nT}$ $\Delta Z = -1.4 \text{ nT}$

These corrections have been applied to all Canberra 2006 final data.

Baselines

Without any correction, the Narod baseline drifts were in the range of 8 nT, 9 nT and 3 nT in X, Y and Z during 2006. Drift patterns of three channels have very similar seasonal dependence to those of previous years.

With drift corrections applied, the mean value and standard deviation in the difference of absolute observations from a final variometer model were

IAGA code:	CNB		
Commenced operation:	1978		
Geographic latitude:	35°	18'	52.6" S
Geographic longitude:	149°	21'	45.4" E
Geomagnetic latitude:	-42.48	0	
Geomagnetic longitude:	226.92	<u>2</u> °	
K 9 index lower limit:	450 n 🛛	Г	
Principal pier:	Pier A	W	
Pier elevation (top):	859 m	AMSL	
Principal reference mark:	NW p	illar	
Reference mark azimuth:	328°	37'	03"
Reference mark distance:	137.3	m	
Observer:	L. Wa	ng	

Table 6.1. Key observatory data. Geographic coordinates are derived using the Geodetic Datum of Australia 1994 (GDA 94); geomagnetic coordinates are based on the IGRF 2005.0 model updated to 2006.5.

3-component variometer:	Narod (Primary)
Serial number:	9004-2
Type:	ring-core fluxgate
Orientation:	NW, NE, Z
Acquisition interval:	1 s
Resolution:	0.025 nT
3-component variometer:	LEMI (Secondary)
Serial number:	004_A
Type:	linear fluxgate
Orientation:	NW, NE, Z
Acquisition interval:	1 s
Total-field variometer:	GEM Systems GSM-90
Serial number:	803810/81225
Type:	Overhauser effect
Acquisition interval:	10 s
Resolution:	0.01 nT
Data acquisition system:	GDAP: PC-104 computer, QNX OS
Timing:	Trimble GPS clock
Communications:	Radio link
Table 6.2 Magnetic varion	natars

Table 6.2. Magnetic variometers.

-	
DI fluxgate:	DMI
Serial number:	DI0048
Theodolite:	Zeiss 020B
Serial number:	353756
Resolution:	0.1'
D correction:	0.0'
I correction:	-0.15'
Total-field magnetometer:	GEM Systems GSM-90
Serial number:	905926/21867
Туре:	Overhauser effect
Resolution:	0.01 nT
Correction:	0.0 nT

Table 6.3. Absolute magnetometers and their adopted corrections for 2006. Instrument corrections are applied in the sense Standard = Instrument + correction.

	σ		σ
Х	1.6 nT	D	11"
Y	1.2 nT	Ι	6"
Ζ	0.7 nT	F	0.3 nT

There was less than 1.0 nT variation throughout the year in the FCheck.

Observed and adopted baseline values in X, Y and Z are shown in Figure 6.1.

Operations

Weekly absolute observations were performed by staff of the Geomagnetism Project. Other duties included computer assisted hand scaling and monitoring database and data delivery programs.

Data from the Narod RCF variometer were acquired on a computer at the observatory and were automatically retrieved to head office via a telemetry link every 10 minutes.

Data losses at Canberra in 2006 are identified in Table A.6.

When required, data from the backup LEMI variometer were used to in fill gaps in the primary variometer record. Data acquired from the LEMI for this purpose are identified in Table B.1.

Significant events

- 2006-02-13 23:12 Commenced real-time data delivery to ftp.ips.gov.au/incoming/mag/ga,gov.au.
- 2006-03-27 The LEMI (CN1) variometer failed battery ran flat. Noticed the baselines changed several hours before power supply failed. It is a worry that the power failure caused a baseline shift.
- 2006-04-23 Week 17 13 April, both GNA and CNB K index were delivered through subscription application
- 2006-05-17 06:00 Commenced INTERMAGNET filtering of 1 minute RT data delivery.
- 2006-06-28 Fence construction work was carried out by ACT Forest at S-W corner of the outside of our observatory. The work takes about a week.
- 2006-06-30 Noticed GPS (CN1) had not locked for the past week or more.

Restarted GdapClock several times without success. Logs indicated GPS failed during 16 June, and no signal since then. CN1 system Clock was about 0.5s slow using pips. Restarted at about 02:25. Clock started up ok after restart. CN1 correction +1.029s after restart, and pips method of checking seemed to be ok.

- 2006-07-05 At 00:00 Commenced delivery of 1-second RT data to IPS (switch off 1 minute delivery to IPS)
- 2006-07-25 DIM B0610H/160459 reading on x10 scale varies about 0.010 from previous to next. There were not much variations on Narod data (k =1). Battery was charged over the weekend. See cnb06206.obs for more details.
- 2006-07-18 DIM B0610H/160459 reading on x10 scale was ok.
- 2006-08-01 DIM B0610H/160459 reading on x10 scale is normal today.
- 2006-08-15 The minute reading for North-Up(nu) was 34 in the first set of observations. The second set it was 40, so were the third and fourth set. Declination diff from this week obs between CNB absolute DMI and DIM B0610H/160459 is small.
- 2006-08-18 Commenced CNB data delivery to GeoForschungsZentrum Potsdam at every 3 hours at UT 03:00 for a test purpose.

- 2006-08-22 The minute reading for North-Np(nu) was 34 in the first set of observations. The second set it was 40, so were the third and fourth set. (see 15 Aug note). Declination diff from this week obs between CNB absolute DMI and DIM B0610H/160459 is small.
- 2006-08-28 Finished the delivery test to GeoForschungsZentrum Potsdam. The test went ok without any problem. Waiting for an instruction from Potsdam.
- 2006-08-29 AML and AAD trainees entered primary and secondary variometer hut (probably between 01 and 02UT)
- 2006-09-01 Terry Smith entered secondary variometer hut at about 02:39
- 2006-09-06 Installed new Fibre/Copper switches in Control, MagCal, Top, Seismic. Replaced Fibre/copper 10M converters in Primary and Secondary variometers with ADAM (1xF,4xTP) 10/100M converters. Disconnected all serial/fibre converters and associated stuff. Changed UPS power supply and outlets. Could not confirm that the MagCal was working with new TCP/IP servers on ga-cnb-mag2 and ga-cnb-magcald, but a test client program worked OK. All seems to work OK, and Control Hut somewhat tidier than before, although cabling could still be better labelled. Trimble GPS attached to gacnb-magcald.
- 2006-09-07 disk drive failed on NGL computer, no data after 19:20 until 2006-09-08 02:27. AML/PGC investigated, installed Wafer5823 destined for exactly that location, although it had not been completely configured or tested. But it worked ok, Need to reconfigure it for MagCal operations. Wafer 5823 in enclosure EBC-1000/ACE-890V Ver 0.06 s/n WA05C00347

Tried MagCal - GdapCALs is not producing the correct format for MagCal, but used cable 8 for analogue data and seemed ok. Could replace Switch with ADAM as for variometer huts.

Later - configured ga-cnb-mag2 for MagCal operations (services, inetd.conf, .blv, .con). Still need to fix GdapCALs format.

- 2006-09-08 Commenced FTP delivery of CNB Real-time data and daily data to ftpisgi.cetp.ipsl.fr/minute_data/Canberra at 06:00 UT. E-mail R-T delivery to ISGI continues, but e-mail delivery may cease at a later date.
- 2006-09-15 AML tested new networking at MagCal. Noticed MagCal attempted break-in and Seismic vault damage. The break-in happened probably at 2-3pm, 2006-09-10 Sunday local time, as evidenced from seismic signal. No apparent damage elsewhere noticed so far. Steve Read to attend Friday afternoon. LEMI ADAM network (TP,F) had fallen off the wall. Drill two cable access holes in MAGCAL instrument bench.
- 2006-09-26 ~02:30 Replaced all broken light globes in primary variometer hut. ~02:45 Moved heater and controller from secondary var hut to comparison hut and installed replacement heater and controller in secondary var hut - heater has two IR globes and two "lizard" warmers. Set Controller to "SUMMER" = 25 degs. IR globes on controller, lizard warmers on mains power.
- 2006-10-26 Contractor Steve Elliot and Excavator Tony Brucic to be working this weekend on ATWS installation.

Switched one lizard warmer to "controller" or	n
secondary variometer heater.	

2006-10-28	(Saturday) Digging equipment working on excavation for tsunami equipment
2006-10-31	Replaced 10 m absolute PPM sensor cable with a 5m sensor cable for absolute observation - Today's Obs used the 5 m cable.
2006-12-05	Switched all elements on heater in secondary hut (LEMI) to "controlled"

2006-12-21 Skilled Maintenance Team at Observatory - Repair to tiles on variometer hut and MagCal

Data distribution

Recipient	Status	Sent
1-second values		
IPS Radio and Space Services	preliminary	real time
1-minute values		
INTERMAGNET	preliminary	real time
INTERMAGNET	definitive	2007
ISGI, France	preliminary	real time
ISGI, France	preliminary	daily
GeoForschungsZentrum, Germany	preliminary	3-hourly
Monthly mean values		
Ørsted Satellite Project	preliminary	monthly
K indices		
IPS Radio and Space Services		weekly
University of Newcastle		weekly
British Geological Survey		weekly
CLS, CNES, France		weekly
ISGI, France		weekly
Centre de Physique du Globe, Belgi	um	weekly
GeoForschungsZentrum, Germany		semi-monthly
Observatori de l'Ebre, Spain		monthly
Principal magnetic storms and rapid	d variations	
WDC-A		monthly
WDC-C2		monthly
Table 6.4. Distribution of 2006 data	a.	

Table 0.4. Distribution of 2000 data

Annual mean values

The annual mean values for Canberra are set out in Table 6.5 and displayed with the secular variation in Figure 6.2.

Hourly mean values

Plots of the hourly mean values for Canberra 2006 data are shown in Figure 6.3.

K indices

K indices for Canberra have been derived using a computerassisted method developed at Geoscience Australia and based on the IAGA-accepted LRNS algorithm. Canberra K indices contribute to the global Kp and aa indices, the southern hemisphere Ks index, and all their derivatives. K indices measured in 2006 are listed in Table 6.6.

Principal magnetic storms observed at Canberra are listed in Table 6.7 and other rapid variation phenomena in Table 6.8.

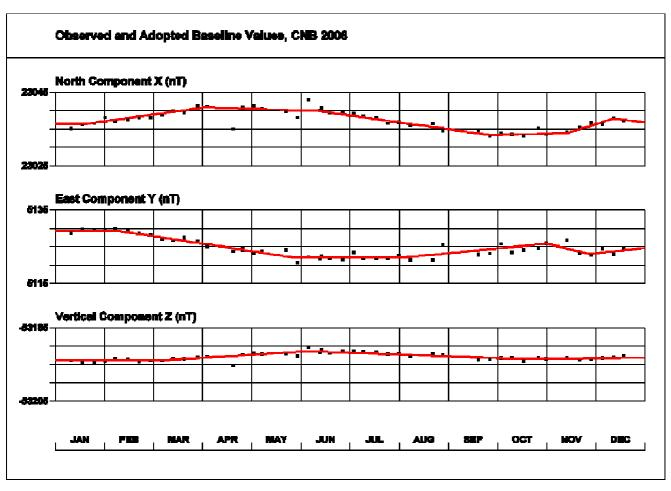


Figure 6.1. Canberra baseline plots.

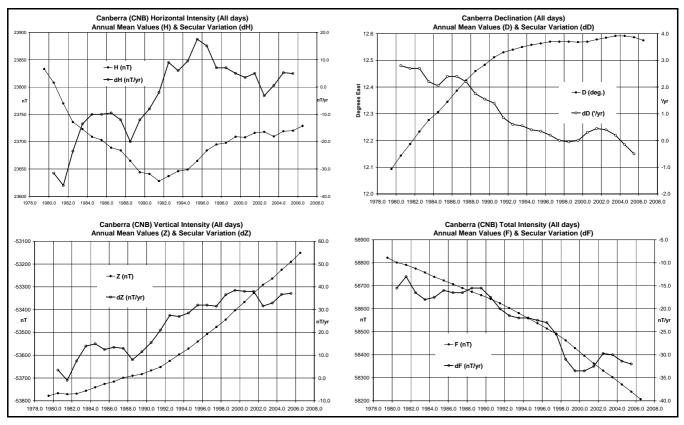


Figure 6.2. Annual mean values and secular variation for H, D, Z and F measured at Canberra.

Year	Days		D		I	Н	X	Y	Z	F	Elements
I Cal	Days	(°	י י)	(°	')	(nT)	(nT)	(nT)	(nT)	(nT)	Elements
1979.5	А	12	05.6	-66	05.9	23833	23305	4993	-53778	58822	DFI
1980.5	А	12	08.6	-66	06.9	23808	23275	5009	-53767	58801	DFI
1981.5	А	12	11.2	-66	09.1	23770	23234	5018	-53771	58791	DFI
1982.5	А	12	14.0	-66	10.8	23736	23197	5030	-53769	58775	DFI
1983.5	А	12	16.6	-66	11.3	23723	23180	5044	-53756	58758	DFI
1984.5	Α	12	18.4	-66	11.7	23709	23164	5054	-53741	58739	DFI
1985.5	Α	12	20.7	-66	11.6	23703	23155	5067	-53726	58723	DFI
1986.5	Α	12	23.2	-66	12.1	23689	23137	5081	-53716	58707	DFI
1987.5	Α	12	25.5	-66	12.0	23684	23129	5096	-53699	58690	DFI
1988.5	Α	12	27.6	-66	12.8	23665	23107	5106	-53690	58674	DFI
1989.5	А	12	29.0	-66	13.8	23644	23085	5111	-53683	58659	DFI
1990.5	А	12	30.7	-66	13.6	23641	23079	5121	-53667	58643	DFI
1991.5	А	12	31.8	-66	13.9	23628	23066	5126	-53652	58624	DFI
1992.5	А	12	32.4	-66	12.8	23637	23073	5132	-53625	58603	DFI
1993.5	A	12	33.0	-66	11.6	23646	23081	5138	-53597	58581	DFI
1994.5	A	12	33.5	-66	10.8	23649	23083	5142	-53571	58559	DFI
1995.5	A	12	33.8	-66	09.2	23665	23098	5148	-53540	58537	DFI
1996.5	A	12	34.2	-66	07.4	23684	23116	5154	-53507	58514	ABZ
1997.5	А	12	34.2	-66	06.1	23695	23127	5157	-53476	58491	ABZ
1998.5	A	12	34.2	-66	05.2	23698	23130	5157	-53444	58463	ABZ
1999.5	A	12	34.1	-66	03.7	23709	23140	5159	-53403	58429	ABZ
2000.5	A	12	34.2	-66	02.9	23708	23139	5160	-53367	58396	ABZ
2001.5	А	12	34.7	-66	01.5	23716	23146	5164	-53327	58362	ABZ
2002.5	А	12	35.1	-66	00.5	23718	23148	5168	-53291	58331	ABZ
2003.5	A	12	35.5	-66	00.3	23710	23139	5169	-53264	58303	ABZ
2004.5	A	12	35.5	-65	58.8	23719	23149	5171	-53225	58271	ABZ
2005.5	A	12	35.2	-65	57.9	23720	23150	5169	-53190	58240	ABZ
2006.5	А	12	34.5	-65	56.5	23729	23160	5166	-53151	58207	ABZ
1979.5	Q	12	05.5	-66	05.3	23844	23315	4995	-53775	58824	DFI
1980.5	Q	12	08.6	-66	06.8	23813	23280	5010	-53769	58806	DFI
1981.5	Q	12	11.4	-66	08.3	23783	23246	5022	-53767	58792	DFI
1982.5	Q	12	14.1	-66	10.1	23749	23210	5033	-53766	58778	DFI
1983.5	Q	12	16.5	-66	10.7	23734	23191	5046	-53753	58760	DFI
1984.5	Q	12	18.5	-66	11.1	23719	23174	5056	-53739	58741	DFI
1985.5	Q	12	20.7	-66	11.1	23713	23164	5070	-53724	58724	DFI
1986.5	Q	12	23.2	-66	11.6	23697	23146	5083	-53714	58709	DFI
1987.5	Q	12	25.5	-66	11.6	23690	23136	5097	-53698	58691	DFI
1988.5	Q	12	27.7	-66	12.2	23675	23118	5109	-53687	58676	DFI
1989.5	Q	12	29.1	-66	13.0	23657	23098	5114	-53680	58662	DFI
1990.5	Q	12	30.8	-66	12.8	23653	23092	5125	-53663	58645	DFI
1991.5	Q	12	31.8	-66	12.9	23645	23082	5130	-53647	58627	DFI
1992.5	Q	12	32.5	-66	12.1	23649	23085	5135	-53622	58605	DFI
1993.5	Q	12	33.0	-66	11.1	23655	23090	5140	-53594	58583	DFI
1994.5	Q	12	33.6	-66	10.2	23661	23095	5145	-53568	58561	DFI
1995.5	Q	12	33.9	-66	08.7	23675	23108	5150	-53537	58538	DFI
1996.5	Q	12	34.2	-66	07.2	23689	23121	5155	-53506	58515	ABZ
1997.5	Q	12	34.2	-66	05.6	23703	23135	5159	-53474	58492	ABZ
1998.5	Q	12	34.3	-66	04.8	23706	23137	5159	-53443	58464	ABZ
1999.5	Q	12	34.1	-66	03.2	23716	23148	5161	-53400	58430	ABZ
2000.5	Q	12	34.3	-66	02.2	23718	23149	5162	-53365	58398	ABZ
2001.5	Q	12	34.7	-66	00.9	23726	23156	5167	-53324	58364	ABZ
2002.5	Q	12	35.1	-65	59.8	23730	23159	5171	-53289	58334	ABZ
2003.5	Q	12	35.6	-65	59.5	23723	23152	5172	-53261	58306	ABZ
2004.5	Q	12	35.5	-65	58.3	23728	23157	5173	-53223	58273	ABZ
2005.5	Q	12	35.2	-65	57.4	23730	23159	5171	-53188	58242	ABZ
2006.5	Q	12	34.5	-65	56.1	23736	23166	5167	-53149	58208	ABZ
1979.5	D	12	05.6	-66	06.9	23816	23287	4990	-53782	58819	DFI
1980.5	D	12	08.4	-66	07.8	23792	23260	5004	-53770	58798	DFI
1981.5	D	12	11.1	-66	10.3	23750	23215	5013	-53776	58787	DFI
1982.5	D	12	13.7	-66	12.4	23710	23172	5022	-53773	58769	DFI
1983.5	D	12	16.6	-66	12.1	23706	23163	5040	-53760	58754	DFI
1984.5	D	12	18.4	-66	12.7	23691	23146	5049	-53745	58735	DFI
1985.5	D	12	20.5	-66	12.4	23690	23142	5064	-53729	58719	DFI
1986.5	D	12	23.3	-66	12.9	23675	23123	5079	-53717	58703	DFI
1987.5	D	12	25.5	-66	12.6	23674	23120	5094	-53701	58688	DFI
	-		20.0	00				0071		20000	2.11

1988.5	D	12	27.5	-66	13.8	23647	23091	5102	-53693	58670	DFI
1989.5	D	12	29.0	-66	15.5	23615	23057	5105	-53690	58654	DFI
1990.5	D	12	30.5	-66	14.8	23619	23059	5116	-53671	58639	DFI
1991.5	D	12	31.6	-66	15.5	23600	23038	5119	-53658	58618	DFI
1992.5	D	12	32.3	-66	14.1	23615	23052	5127	-53630	58600	DFI
1993.5	D	12	33.0	-66	12.7	23628	23064	5134	-53601	58578	DFI
1994.5	D	12	33.4	-66	11.8	23633	23068	5138	-53574	58555	DFI
1995.5	D	12	33.8	-66	10.0	23652	23086	5145	-53542	58533	DFI
1996.5	D	12	34.2	-66	07.9	23676	23108	5152	-53508	58512	ABZ
1997.5	D	12	34.1	-66	06.9	23683	23115	5154	-53479	58488	ABZ
1998.5	D	12	34.2	-66	06.4	23678	23110	5153	-53450	58459	ABZ
1999.5	D	12	34.1	-66	04.6	23692	23124	5156	-53407	58427	ABZ
2000.5	D	12	34.2	-66	04.2	23685	23117	5155	-53372	58392	ABZ
2001.5	D	12	34.6	-66	02.7	23695	23126	5159	-53331	58358	ABZ
2002.5	D	12	35.2	-66	01.6	23700	23130	5165	-53296	58328	ABZ
2003.5	D	12	35.4	-66	01.5	23688	23118	5163	-53266	58295	ABZ
2004.5	D	12	35.3	-65	59.8	23702	23132	5166	-53229	58267	ABZ
2005.5	D	12	35.2	-65	58.9	23704	23135	5165	-53194	58236	ABZ
2006.5	D	12	34.6	-65	57.2	23717	23148	5164	-53153	58204	ABZ

Table 6.5. Annual mean values calculated using the monthly mean values over **All** days, the 5 International **Quiet** days and the 5 International **Disturbed** days in each month. Plots of these data with secular variation in H, D, Z and F are shown in Figure 6.2.

Day	Jan	uary		Febr	uarv		Ma	rch		Δr	oril		M	av		Ju	ne	
$\frac{Day}{01}$	1122	3221	14	0221	2121	11	1122	4201	13	0000	1100	2	0011	ay 0000	2	0224	2221	15
02	2332	1222	17	1112	1122	11	1111	1001	6	0000	0000	$\frac{2}{0}$	1010	1100	4	2212	0220	11
03	1011	2200	7	3112	2122	14	0101	1111	6	0000	0000	1	1010	0011	4	1110	1100	5
04	1110	1000	4	1221	2200	10	1111	0100	5	1222	2223	16	0034	5321	18	0000	0000	0
05	1111	2100	7	0211	0112	8	0010	0000	1	2235	5441	26	2222	3200	13	0000	0010	1
06	0122	3221	13	1232	3323	19	0122	3333	17	1143	3111	15	1222	5533	23	1134	3442	22
07	1221	2310	12	1211	1111	9	2323	2101	14	0001	2101	5	2344	3221	21	2334	3323	23
08	0112	2201	9	1011	1000	4	1001	2111	7	0012	2101	7	2222	1000	9	3353	3333	26
09	1110	0000	3	0011	2011	6	0100	0111	4	3454	4433	30	1002	0201	6	2223	2221	16
10	0110	1201	6	1011	1012	7	2323	3212	18	2343	2321	20	0000	0012	3	2122	3211	14
11	0002	2210	7	1221	2310	12	2234	2222	19	2111	1102	9	2334	3122	20	1112	2201	10
12	1220	0011	7	2221	2100	10	0211	2010	7	0100	0000	1	3332	3212	19	1001	2200	6
13	1110	1201	7	0110	2201	7	0000	0001	1	1323	4312	19	3323	2221	18	0000	0000	0
14 15	$\frac{1111}{1110}$	1121 0222	9 9	0110 1223	1002 2323	5 18	0001 2222	2002 2220	5 14	3567 2345	5644 4432	40 27	2312 0112	1111 1100	12	1021 2244	1213 5322	11 24
15	1333	3442	23	2233	2323	18	1223	1311	14	2343	3211	27 17	1000	1000	6 2	2244	2222	24 16
17	2233	3212	23 18	1121	2111	10	0102	1011	6	1111	0102	7	1100	1100	6	1133	2210	13
18	1224	1312	16	0211	2001	7	1234	3433	23	2210	0102	6	1133	2331	17	0134	1000	9
19	2112	3112	13	2321	2001	, 14	5445	5333	32	0001	0000	1	2221	1111	11	1000	0000	1
20	1112	3212	13	1233	4532	23	3344	3332	25	0112	3100	8	1123	0110	9	0000	1000	1
21	2101	2000	6	2144	4332	23	2322	4322	20	0101	2311	9	1012	0121	8	0000	0100	1
22	0012	3312	12	2124	4411	19	2221	1221	13	3334	3201	19	1011	2122	10	0112	1110	7
23	1333	3222	19	1111	1011	7	1101	1000	4	1131	0101	8	2110	1100	6	0000	0000	0
24	2221	1102	11	1103	2200	9	1001	1011	5	1012	1000	5	0011	1100	4	0000	1010	2
25	2222	1122	14	1111	0000	4	0112	3210	10	1100	2100	5	0101	0011	4	1002	0000	3
26	3323	4434	26	1311	2311	13	1202	2231	13	0001	0000	1	0000	2010	3	0000	0000	0
27	2223	3212	17	1000	2001	4	2200	1302	10	1110	1111	7	1000	0000	1	0001	2111	6
28	1122	2111	11	0113	3111	11	1321	1110	10	2243	2001	14	1112	2100	8	2233	4132	20
29	2100	0001	4				1101	0101	5	0000	0000	0	0000	0010	1	1212	3321	15
30	1101	1100	5				1001	1101	5	1000	0000	1	0002	3220	9	1121	4210	12
31	1000	1101	4				1012	3120	10				1011	1110	6			
Day 01	J u 0111	uly 2010	(Aug 1234	gust 4311	10	Septe 2133	mber 3333	21	Oct 0	ober 4211	21	Nove 0101	mber 3211	9	Dece:	mber 1111	7
01	0000	0000	6		4311	19	21.3.3	3333	21			21						/
02	0000		0			14												
			0	1132	2212	14 6	1111	2221	11	1122	3121	13	1112	2321	13	0110	2000	4
	0001	0000	1	1132 1101	2212 1011	6	1111 1111	2221 2101	11 8	1122 1112	3121 2201	13 10	1112 1213	2321 4210	13 14	0110 1110	2000 0211	4 7
04	0001 0011	0000 3233	1 13	1132 1101 0000	2212 1011 0000	6 0	1111 1111 3433	2221 2101 2331	11 8 22	1122 1112 1100	3121 2201 1200	13 10 5	1112 1213 1322	2321 4210 1212	13 14 14	0110 1110 0000	2000 0211 0000	4 7 0
04 05	0001 0011 3342	0000 3233 2222	1 13 20	1132 1101 0000 1100	2212 1011 0000 0000	6 0 2	1111 1111 3433 1123	2221 2101 2331 2310	11 8 22 13	1122 1112 1100 0110	3121 2201 1200 1020	13 10 5 5	1112 1213 1322 0123	2321 4210 1212 3201	13 14 14 12	0110 1110 0000 0002	2000 0211 0000 1312	4 7 0 9
04	0001 0011	0000 3233 2222 1220	1 13 20 15	1132 1101 0000 1100 0011	2212 1011 0000 0000 2100	6 0 2 5	1111 1111 3433	2221 2101 2331	11 8 22 13 13	1122 1112 1100 0110 0122	3121 2201 1200	13 10 5 5 8	1112 1213 1322	2321 4210 1212 3201 0011	13 14 14	0110 1110 0000 0002 3234	2000 0211 0000	4 7 0 9 25
04 05 06	0001 0011 3342 2233	0000 3233 2222	1 13 20	1132 1101 0000 1100	2212 1011 0000 0000	6 0 2	1111 1111 3433 1123 1113	2221 2101 2331 2310 3310	11 8 22 13	1122 1112 1100 0110	3121 2201 1200 1020 1011	13 10 5 5	1112 1213 1322 0123 0011	2321 4210 1212 3201	13 14 14 12 4	0110 1110 0000 0002	2000 0211 0000 1312 4333	4 7 0 9
04 05 06 07	0001 0011 3342 2233 0112	0000 3233 2222 1220 3310	1 13 20 15 11	1132 1101 0000 1100 0011 2446	2212 1011 0000 0000 2100 4321	6 0 2 5 26	1111 1111 3433 1123 1113 1121	2221 2101 2331 2310 3310 3310	11 8 22 13 13 12	1122 1112 1100 0110 0122 1100	3121 2201 1200 1020 1011 2322	13 10 5 5 8 11	1112 1213 1322 0123 0011 0000	2321 4210 1212 3201 0011 0000 0000 2333	13 14 14 12 4 0 0 11	0110 1110 0000 0002 3234 3343	2000 0211 0000 1312 4333 4312	4 7 9 25 23 24 13
04 05 06 07 08	0001 0011 3342 2233 0112 0011	0000 3233 2222 1220 3310 0000 0112 3421	1 13 20 15 11 2	1132 1101 0000 1100 0011 2446 1233 1214 1000	2212 1011 0000 2100 4321 2210 2211 1012	6 0 2 5 26 14 14 5	1111 1111 3433 1123 1113 1121 0111	2221 2101 2331 2310 3310 3310 1000	11 8 22 13 13 12 4 2 7	1122 1112 1100 0110 0122 1100 2123	3121 2201 1200 1020 1011 2322 2111	13 10 5 5 8 11 13	1112 1213 1322 0123 0011 0000 0000	2321 4210 1212 3201 0011 0000 0000 2333 4322	13 14 14 12 4 0 0 11 28	0110 1110 0000 0002 3234 3343 2444	2000 0211 0000 1312 4333 4312 3223 1223 3423	4 7 9 25 23 24 13 21
04 05 06 07 08 09 10 11	0001 0011 3342 2233 0112 0011 0000 2111 0111	0000 3233 2222 1220 3310 0000 0112 3421 2221	1 13 20 15 11 2 4 15 10	1132 1101 0000 1100 0011 2446 1233 1214 1000 1112	2212 1011 0000 2100 4321 2210 2211 1012 2210	6 0 2 5 26 14 14 5 10	1111 1111 3433 1123 1113 1121 0111 1100 1001 1333	2221 2101 2331 2310 3310 3310 1000 0000 1211 3110	11 8 22 13 13 12 4 2 7 15	1122 1112 1100 0110 0122 1100 2123 1210 1100 1112	3121 2201 1200 1020 1011 2322 2111 0011 00	13 10 5 5 8 11 13 6 4 9	1112 1213 1322 0123 0011 0000 0000 0000	2321 4210 1212 3201 0011 0000 0000 2333 4322 3322	13 14 14 12 4 0 0 11 28 22	0110 1110 0000 0002 3234 3343 2444 1310 2322 2332	2000 0211 0000 1312 4333 4312 3223 1223 3423 2123	4 7 0 9 25 23 24 13 21 18
04 05 06 07 08 09 10 11 12	0001 0011 3342 2233 0112 0011 0000 2111 0111 1224	0000 3233 2222 1220 3310 0000 0112 3421 2221 4110	1 13 20 15 11 2 4 15 10 15	1132 1101 0000 1100 0011 2446 1233 1214 1000 1112 1211	2212 1011 0000 2100 4321 2210 2211 1012 2210 2321	6 0 2 5 26 14 14 5 10 13	1111 1111 3433 1123 1113 1121 0111 1100 1001 1333 1122	2221 2101 2331 2310 3310 3310 1000 0000 1211 3110 1010	11 8 22 13 13 12 4 2 7 15 8	1122 1112 1100 0110 0122 1100 2123 1210 1100 1112 1002	3121 2201 1200 1020 1011 2322 2111 0011 2101 2202	13 10 5 5 8 11 13 6 4 9 9	1112 1213 1322 0123 0011 0000 0000 0000	2321 4210 1212 3201 0011 0000 0000 2333 4322 3322 2111	13 14 14 12 4 0 0 11 28 22 11	0110 1110 0000 3234 3343 2444 1310 2322 2332 2343	2000 0211 0000 1312 4333 4312 3223 1223 3423 2123 4432	4 7 0 9 25 23 24 13 21 18 25
04 05 06 07 08 09 10 11 12 13	0001 0011 3342 2233 0112 0011 0000 2111 0111 1224 0111	0000 3233 2222 1220 3310 0000 0112 3421 2221 4110 2000	$ \begin{array}{c} 1\\ 13\\ 20\\ 15\\ 11\\ 2\\ 4\\ 15\\ 10\\ 15\\ 5\\ \end{array} $	1132 1101 0000 1100 0011 2446 1233 1214 1000 1112 1211 0001	2212 1011 0000 2100 4321 2210 2211 1012 2210 2321 0000	6 0 2 5 26 14 14 5 10 13 1	1111 1111 3433 1123 1113 1121 0111 1100 1001 1333 1122 2322	2221 2101 2331 2310 3310 3310 1000 0000 1211 3110 1010 2010	11 8 22 13 13 12 4 2 7 15 8 12	1122 1112 1100 0110 0122 1100 2123 1210 1100 1112 1002 1355	3121 2201 1200 1020 1011 2322 2111 0011 2101 2202 3233	13 10 5 5 8 11 13 6 4 9 9 25	1112 1213 1322 0123 0011 0000 0000 0000	2321 4210 1212 3201 0011 0000 0000 2333 4322 3322 2111 0001	13 14 14 12 4 0 0 11 28 22 11 2	0110 1110 0000 0002 3234 3343 2444 1310 2322 2332 2343 4211	2000 0211 0000 1312 4333 4312 3223 1223 3423 2123 4432 1112	4 7 0 9 25 23 24 13 21 18 25 13
04 05 06 07 08 09 10 11 12 13 14	0001 0011 3342 2233 0112 0011 0000 2111 0111 1224 0111 1112	0000 3233 2222 1220 3310 0000 0112 3421 2221 4110 2000 4431	$ \begin{array}{c} 1\\ 13\\ 20\\ 15\\ 11\\ 2\\ 4\\ 15\\ 10\\ 15\\ 5\\ 17\\ \end{array} $	1132 1101 0000 1100 0011 2446 1233 1214 1000 1112 1211 0001 0000	2212 1011 0000 0000 2100 4321 2210 2211 1012 2210 2321 0000 1000	$ \begin{array}{c} 6\\ 0\\ 2\\ 5\\ 26\\ 14\\ 14\\ 5\\ 10\\ 13\\ 1\\ 1 \end{array} $	1111 1111 3433 1123 1113 1121 0111 1100 1001 1333 1122 2322 0113	2221 2101 2331 2310 3310 3310 0000 1211 3110 1010 2010 1000	11 8 22 13 13 12 4 2 7 15 8 12 6	1122 1112 1100 0110 0122 1100 2123 1210 1100 1112 1002 1355 2334	3121 2201 1200 1020 1011 2322 2111 0011 2101 2202 3233 3433	13 10 5 5 8 11 13 6 4 9 9 25 25	$\begin{array}{c} 1112\\ 1213\\ 1322\\ 0123\\ 0011\\ 0000\\ 0000\\ 0000\\ 3545\\ 3243\\ 1122\\ 0100\\ 0111\\ \end{array}$	2321 4210 1212 3201 0011 0000 2333 4322 3322 2111 0001 2111	$ \begin{array}{c} 13\\14\\14\\12\\4\\0\\0\\11\\28\\22\\11\\2\\8\end{array} $	0110 1110 0000 3234 3343 2444 1310 2322 2332 2343 4211 1213	2000 0211 0000 1312 4333 4312 3223 1223 3423 2123 4432 1112 5647	4 7 0 9 25 23 24 13 21 18 25 13 29
04 05 06 07 08 09 10 11 12 13 14 15	0001 0011 3342 2233 0112 0011 0000 2111 0111 1224 0111 1112 0111	0000 3233 2222 1220 3310 0000 0112 3421 2221 4110 2000 4431 2000	$ \begin{array}{c} 1\\ 13\\ 20\\ 15\\ 11\\ 2\\ 4\\ 15\\ 10\\ 15\\ 5\\ 17\\ 5\\ \end{array} $	$\begin{array}{c} 1132\\ 1101\\ 0000\\ 1100\\ 0011\\ 2446\\ 1233\\ 1214\\ 1000\\ 1112\\ 1211\\ 0001\\ 0000\\ 0000\\ 0000\\ \end{array}$	2212 1011 0000 2100 4321 2210 2211 1012 2210 2321 0000 1000 1	$ \begin{array}{c} 6\\ 0\\ 2\\ 5\\ 26\\ 14\\ 14\\ 5\\ 10\\ 13\\ 1\\ 1\\ 2\\ \end{array} $	1111 1111 3433 1123 1113 1121 0111 1100 1001 1333 1122 2322 0113 1000	2221 2101 2331 2310 3310 3310 0000 1211 3110 1010 2010 1000 0000	11 8 22 13 13 12 4 2 7 15 8 12 6 1	1122 1112 1100 0110 0122 1100 2123 1210 1100 1112 1002 1355 2334 1223	3121 2201 1200 1020 1011 2322 2111 0011 2101 2202 3233 3433 1221	13 10 5 5 8 11 13 6 4 9 9 25 25 14	$\begin{array}{c} 1112\\ 1213\\ 1322\\ 0123\\ 0011\\ 0000\\ 0000\\ 0000\\ 3545\\ 3243\\ 1122\\ 0100\\ 0111\\ 1222\\ \end{array}$	2321 4210 1212 3201 0011 0000 2333 4322 3322 2111 0001 2111 1112	13 14 14 12 4 0 0 11 28 22 11 2 8 12	0110 1110 0000 0002 3234 3343 2444 1310 2322 2332 2343 4211 1213 6555	2000 0211 0000 1312 4333 4312 3223 1223 3423 2123 4432 1112 5647 5322	4 7 0 9 25 23 24 13 21 18 25 13 29 33
$\begin{array}{c} 04 \\ 05 \\ 06 \\ 07 \\ 08 \\ 09 \\ 10 \\ 11 \\ 12 \\ 13 \\ 14 \\ 15 \\ 16 \end{array}$	0001 0011 3342 2233 0112 0011 0000 2111 0111 1224 0111 1112 0111 0000	0000 3233 2222 1220 3310 0000 0112 3421 2221 4110 2000 4431 2000 0000	$ \begin{array}{c} 1\\ 13\\ 20\\ 15\\ 11\\ 2\\ 4\\ 15\\ 10\\ 15\\ 5\\ 17\\ 5\\ 0\\ \end{array} $	$\begin{array}{c} 1132\\ 1101\\ 0000\\ 1100\\ 0011\\ 2446\\ 1233\\ 1214\\ 1000\\ 1112\\ 1211\\ 0001\\ 0000\\ 0000\\ 0000\\ 0000\\ 0000\\ \end{array}$	2212 1011 0000 2100 4321 2210 2211 1012 2210 2321 0000 1000 1	$ \begin{array}{c} 6\\ 0\\ 2\\ 5\\ 26\\ 14\\ 14\\ 5\\ 10\\ 13\\ 1\\ 1\\ 2\\ 1 \end{array} $	1111 1111 3433 1123 1113 1121 0111 1100 1001 1333 1122 2322 0113 1000 1000	2221 2101 2331 2310 3310 3310 1000 0000 1211 3110 1010 2010 1000 0000 1110	11 8 22 13 13 12 4 2 7 15 8 12 6 1 4	1122 1112 1100 0110 0122 1100 2123 1210 1100 1112 1002 1355 2334 1223 1122	3121 2201 1200 1020 1011 2322 2111 0011 2101 2202 3233 3433 1221 2211	13 10 5 5 8 11 13 6 4 9 9 25 25 14 12	$\begin{array}{c} 1112\\ 1213\\ 1322\\ 0123\\ 0011\\ 0000\\ 0000\\ 0000\\ 3545\\ 3243\\ 1122\\ 0100\\ 0111\\ 1222\\ 1220\\ \end{array}$	2321 4210 1212 3201 0000 2333 4322 3322 2111 0001 2111 1112 1011	$ \begin{array}{c} 13\\14\\14\\12\\4\\0\\0\\11\\28\\22\\11\\2\\8\\12\\8\end{array} $	0110 1110 0000 0002 3234 3343 2444 1310 2322 2332 2343 4211 1213 6555 2322	2000 0211 0000 1312 4333 4312 3223 1223 3423 2123 4432 1112 5647 5322 1233	4 7 0 9 25 23 24 13 21 18 25 13 29 33 18
$\begin{array}{c} 04 \\ 05 \\ 06 \\ 07 \\ 08 \\ 09 \\ 10 \\ 11 \\ 12 \\ 13 \\ 14 \\ 15 \\ 16 \\ 17 \end{array}$	0001 0011 3342 2233 0112 0011 0000 2111 0111 1224 0111 1112 0111 0000 0001	0000 3233 2222 1220 3310 0000 0112 3421 2221 4110 2000 4431 2000 0000 1100	$ \begin{array}{c} 1\\ 13\\ 20\\ 15\\ 11\\ 2\\ 4\\ 15\\ 10\\ 15\\ 5\\ 17\\ 5\\ 0\\ 3\end{array} $	$\begin{array}{c} 1132\\ 1101\\ 0000\\ 1100\\ 0011\\ 2446\\ 1233\\ 1214\\ 1000\\ 1112\\ 1211\\ 0001\\ 0000\\ 0000\\ 0000\\ 0021\\ \end{array}$	2212 1011 0000 2100 4321 2210 2211 1012 2210 2321 0000 1000 1	$\begin{array}{c} 6 \\ 0 \\ 2 \\ 5 \\ 26 \\ 14 \\ 14 \\ 5 \\ 10 \\ 13 \\ 1 \\ 1 \\ 2 \\ 1 \\ 7 \end{array}$	1111 1111 3433 1123 1113 1121 0111 1100 1001 1333 1122 2322 0113 1000 1000	2221 2101 2331 2310 3310 3310 1000 0000 1211 3110 1010 2010 1000 0000 1110 4232	11 8 22 13 13 12 4 2 7 15 8 12 6 1 4 19	1122 1112 1100 0110 0122 1100 2123 1210 1100 1112 1002 1355 2334 1223 1122 0101	3121 2201 1200 1020 1011 2322 2111 0011 2101 2202 3233 3433 1221 2211 1000	13 10 5 5 8 11 13 6 4 9 9 25 25 14 12 3	$\begin{array}{c} 1112\\ 1213\\ 1322\\ 0123\\ 0011\\ 0000\\ 0000\\ 0000\\ 3545\\ 3243\\ 1122\\ 0100\\ 0111\\ 1222\\ 1220\\ 1201\\ \end{array}$	2321 4210 1212 3201 0000 2333 4322 3322 2111 0001 2111 1112 1011 3200	13 14 14 12 4 0 0 11 28 22 11 2 8 12 8 9	0110 1110 0000 0002 3234 3343 2444 1310 2322 2332 2343 4211 1213 6555 2322 2221	2000 0211 0000 1312 4333 4312 3223 1223 3423 2123 4432 1112 5647 5322 1233 1111	4 7 0 9 25 23 24 13 21 18 25 13 29 33 18 11
$\begin{array}{c} 04 \\ 05 \\ 06 \\ 07 \\ 08 \\ 09 \\ 10 \\ 11 \\ 12 \\ 13 \\ 14 \\ 15 \\ 16 \\ 17 \\ 18 \end{array}$	0001 0011 3342 2233 0112 0011 0000 2111 0111 1224 0111 1112 0111 0000 0001 0000	0000 3233 2222 1220 3310 0000 0112 3421 2221 4110 2000 4431 2000 0000 1100 0100	$ \begin{array}{c} 1\\ 13\\ 20\\ 15\\ 11\\ 2\\ 4\\ 15\\ 10\\ 15\\ 5\\ 17\\ 5\\ 0\\ 3\\ 1 \end{array} $	$\begin{array}{c} 1132\\ 1101\\ 0000\\ 1100\\ 0011\\ 2446\\ 1233\\ 1214\\ 1000\\ 1112\\ 1211\\ 0001\\ 0000\\ 0000\\ 0000\\ 0000\\ 0021\\ 2232 \end{array}$	2212 1011 0000 2100 4321 2210 2211 1012 2210 2321 0000 1000 1	$\begin{array}{c} 6 \\ 0 \\ 2 \\ 5 \\ 26 \\ 14 \\ 14 \\ 5 \\ 10 \\ 13 \\ 1 \\ 1 \\ 2 \\ 1 \\ 7 \\ 17 \end{array}$	1111 1111 3433 1123 1113 1121 0111 1100 1001 1333 1122 2322 0113 1000 1000	2221 2101 2331 3310 3310 1000 0000 1211 3110 1010 2010 1000 0000 1110 4232 3232	$ \begin{array}{c} 11\\ 8\\ 22\\ 13\\ 13\\ 12\\ 4\\ 2\\ 7\\ 15\\ 8\\ 12\\ 6\\ 1\\ 4\\ 19\\ 24\\ \end{array} $	1122 1112 1100 0110 0122 1100 2123 1210 1100 1112 1002 1355 2334 1223 1122 0101 0002	3121 2201 1200 1020 1011 2322 2111 0011 2101 2202 3233 3433 1221 2211 1000 0000	13 10 5 5 8 11 13 6 4 9 9 25 25 14 12 3 2	$\begin{array}{c} 1112\\ 1213\\ 1322\\ 0123\\ 0011\\ 0000\\ 0000\\ 0000\\ 3545\\ 3243\\ 1122\\ 0100\\ 0111\\ 1222\\ 1220\\ 1201\\ 0011\\ \end{array}$	2321 4210 1212 3201 0000 2333 4322 3322 2111 0001 2111 1112 1011 3200 1001	13 14 14 12 4 0 0 11 28 22 11 2 8 12 8 9 4	0110 1110 0000 0002 3234 3343 2444 1310 2322 2332 2343 4211 1213 6555 2322 2221 0212	2000 0211 0000 1312 4333 4312 3223 1223 3423 2123 4432 1112 5647 5322 1233 1111 2323	4 7 0 9 25 23 24 13 21 18 25 13 29 33 18 11 15
$\begin{array}{c} 04 \\ 05 \\ 06 \\ 07 \\ 08 \\ 09 \\ 10 \\ 11 \\ 12 \\ 13 \\ 14 \\ 15 \\ 16 \\ 17 \\ 18 \\ 19 \end{array}$	0001 0011 3342 2233 0112 0011 0000 2111 0111 1224 0111 1112 0111 0000 0001 0000 0000	0000 3233 2222 1220 3310 0000 0112 3421 2221 4110 2000 4431 2000 0000 1100 0100 0000	$ \begin{array}{c} 1\\13\\20\\15\\11\\2\\4\\15\\10\\15\\5\\17\\5\\0\\3\\1\\0\end{array} $	$\begin{array}{c} 1132\\ 1101\\ 0000\\ 1100\\ 0011\\ 2446\\ 1233\\ 1214\\ 1000\\ 1112\\ 1211\\ 0001\\ 0000\\ 0000\\ 0000\\ 0000\\ 0021\\ 2232\\ 1213\\ \end{array}$	2212 1011 0000 2100 4321 2210 2211 1012 2210 2321 0000 1000 1	$\begin{array}{c} 6 \\ 0 \\ 2 \\ 5 \\ 26 \\ 14 \\ 14 \\ 5 \\ 10 \\ 13 \\ 1 \\ 1 \\ 2 \\ 1 \\ 7 \\ 17 \\ 27 \end{array}$	1111 1111 3433 1123 1113 1121 0111 1100 1001 1333 1122 2322 0113 1000 1000	2221 2101 2331 3310 3310 1000 0000 1211 3110 1010 2010 1000 0000 1110 4232 3232 3211	$ \begin{array}{c} 11\\ 8\\ 22\\ 13\\ 13\\ 12\\ 4\\ 2\\ 7\\ 15\\ 8\\ 12\\ 6\\ 1\\ 4\\ 19\\ 24\\ 20\\ \end{array} $	1122 1112 1100 0110 0122 1100 2123 1210 1100 1112 1002 1355 2334 1223 1122 0101 0002 0102	3121 2201 1200 1020 1011 2322 2111 0011 2101 2202 3233 3433 1221 2211 1000 0000 1000	13 10 5 5 8 11 13 6 4 9 9 25 25 14 12 3 2 4	$\begin{array}{c} 1112\\ 1213\\ 1322\\ 0123\\ 0011\\ 0000\\ 0000\\ 0000\\ 3545\\ 3243\\ 1122\\ 0100\\ 0111\\ 1222\\ 1220\\ 1201\\ 0011\\ 1212 \end{array}$	2321 4210 1212 3201 0000 2333 4322 3322 2111 0001 2111 1112 1011 3200 1001 1001	13 14 14 12 4 0 0 11 28 22 11 2 8 12 8 9 4 8	0110 1110 0000 3234 3343 2444 1310 2322 2332 2343 4211 1213 6555 2322 2221 0212 2224	2000 0211 0000 1312 4333 4312 3223 1223 3423 2123 4432 1112 5647 5322 1233 1111 2323 3222	4 7 0 9 25 23 24 13 21 18 25 13 29 33 18 11 15 19
$\begin{array}{c} 04 \\ 05 \\ 06 \\ 07 \\ 08 \\ 09 \\ 10 \\ 11 \\ 12 \\ 13 \\ 14 \\ 15 \\ 16 \\ 17 \\ 18 \end{array}$	0001 0011 3342 2233 0112 0011 0000 2111 0111 1224 0111 1112 0111 0000 0001 0000	0000 3233 2222 1220 3310 0000 0112 3421 2221 4110 2000 4431 2000 0000 1100 0100	$ \begin{array}{c} 1\\ 13\\ 20\\ 15\\ 11\\ 2\\ 4\\ 15\\ 10\\ 15\\ 5\\ 17\\ 5\\ 0\\ 3\\ 1 \end{array} $	$\begin{array}{c} 1132\\ 1101\\ 0000\\ 1100\\ 0011\\ 2446\\ 1233\\ 1214\\ 1000\\ 1112\\ 1211\\ 0001\\ 0000\\ 0000\\ 0000\\ 0000\\ 0021\\ 2232 \end{array}$	2212 1011 0000 2100 4321 2210 2211 1012 2210 2321 0000 1000 1	$\begin{array}{c} 6 \\ 0 \\ 2 \\ 5 \\ 26 \\ 14 \\ 14 \\ 5 \\ 10 \\ 13 \\ 1 \\ 1 \\ 2 \\ 1 \\ 7 \\ 17 \\ 27 \\ 19 \end{array}$	1111 1111 3433 1123 1113 1121 0111 1100 1001 1333 1122 2322 0113 1000 1000	2221 2101 2331 3310 3310 1000 0000 1211 3110 1010 2010 1000 0000 1110 4232 3232	$ \begin{array}{c} 11\\ 8\\ 22\\ 13\\ 13\\ 12\\ 4\\ 2\\ 7\\ 15\\ 8\\ 12\\ 6\\ 1\\ 4\\ 19\\ 24\\ \end{array} $	1122 1112 1100 0110 0122 1100 2123 1210 1100 1112 1002 1355 2334 1223 1122 0101 0002	3121 2201 1200 1020 1011 2322 2111 0011 2101 2202 3233 3433 1221 2211 1000 0000 1000 4433	13 10 5 5 8 11 13 6 4 9 9 25 25 14 12 3 2 4 24	$\begin{array}{c} 1112\\ 1213\\ 1322\\ 0123\\ 0011\\ 0000\\ 0000\\ 0000\\ 3545\\ 3243\\ 1122\\ 0100\\ 0111\\ 1222\\ 1220\\ 1201\\ 0011\\ \end{array}$	2321 4210 1212 3201 0000 2333 4322 3322 2111 0001 2111 1112 1011 3200 1001 1001	13 14 14 12 4 0 0 11 28 22 11 2 8 12 8 9 4	0110 1110 0000 0002 3234 3343 2444 1310 2322 2332 2343 4211 1213 6555 2322 2221 0212	2000 0211 0000 1312 4333 4312 3223 1223 3423 2123 4432 1112 5647 5322 1233 1111 2323	4 7 0 9 25 23 24 13 21 18 25 13 29 33 18 11 15
$\begin{array}{c} 04 \\ 05 \\ 06 \\ 07 \\ 08 \\ 09 \\ 10 \\ 11 \\ 12 \\ 13 \\ 14 \\ 15 \\ 16 \\ 17 \\ 18 \\ 19 \\ 20 \end{array}$	0001 0011 3342 2233 0112 0011 0000 2111 0111 1224 0111 1112 0111 0000 0001 0000 0000	0000 3233 2222 1220 3310 0000 0112 3421 2221 4110 2000 4431 2000 0000 1100 0100 0000 0000	$ \begin{array}{c} 1\\ 13\\ 20\\ 15\\ 11\\ 2\\ 4\\ 15\\ 10\\ 15\\ 5\\ 17\\ 5\\ 0\\ 3\\ 1\\ 0\\ 1 \end{array} $	$\begin{array}{c} 1132\\ 1101\\ 0000\\ 1100\\ 0011\\ 2446\\ 1233\\ 1214\\ 1000\\ 1112\\ 1211\\ 0001\\ 0000\\ 0000\\ 0000\\ 0000\\ 0021\\ 2232\\ 1213\\ 4431\\ \end{array}$	2212 1011 0000 2100 4321 2210 2211 1012 2210 2321 0000 1000 1	$\begin{array}{c} 6\\ 0\\ 2\\ 5\\ 26\\ 14\\ 14\\ 5\\ 10\\ 13\\ 1\\ 1\\ 2\\ 1\\ 7\\ 17\\ 27\\ 19\\ 18 \end{array}$	1111 1111 3433 1123 1113 1121 0111 1100 1001 1333 1122 2322 0113 1000 1000	2221 2101 2331 3310 3310 1000 0000 1211 3110 1010 2010 1000 0000 1110 4232 3232 3211 0000	$ \begin{array}{c} 11\\ 8\\ 22\\ 13\\ 12\\ 4\\ 2\\ 7\\ 15\\ 8\\ 12\\ 6\\ 1\\ 4\\ 19\\ 24\\ 20\\ 1\\ \end{array} $	1122 1112 1100 0110 0122 1100 2123 1210 1100 1112 1002 1355 2334 1223 1122 0101 0002 0102 2233	3121 2201 1200 1020 1011 2322 2111 0011 2101 2202 3233 3433 1221 2211 1000 0000 1000	$\begin{array}{c} 13\\ 10\\ 5\\ 5\\ 8\\ 11\\ 13\\ 6\\ 4\\ 9\\ 9\\ 25\\ 25\\ 14\\ 12\\ 3\\ 2\\ 4\\ 24\\ 21\\ \end{array}$	$\begin{array}{c} 1112\\ 1213\\ 1322\\ 0123\\ 0011\\ 0000\\ 0000\\ 0000\\ 3545\\ 3243\\ 1122\\ 0100\\ 0111\\ 1222\\ 1220\\ 1201\\ 0011\\ 1212\\ 0110\\ \end{array}$	2321 4210 1212 3201 0000 2333 4322 3322 2111 0001 2111 1112 1011 3200 1001 1001	$\begin{array}{c} 13 \\ 14 \\ 14 \\ 12 \\ 4 \\ 0 \\ 0 \\ 11 \\ 28 \\ 22 \\ 11 \\ 2 \\ 8 \\ 12 \\ 8 \\ 9 \\ 4 \\ 8 \\ 4 \end{array}$	0110 1110 0000 0002 3234 3343 2444 1310 2322 2332 2343 4211 1213 6555 2322 2221 0212 2224 2223	2000 0211 0000 1312 4333 4312 3223 1223 3423 2123 4432 1112 5647 5322 1233 1111 2323 3222 4323	4 7 0 9 25 23 24 13 21 18 25 13 29 33 18 11 15 19 21
$\begin{array}{c} 04\\ 05\\ 06\\ 07\\ 08\\ 09\\ 10\\ 11\\ 12\\ 13\\ 14\\ 15\\ 16\\ 17\\ 18\\ 19\\ 20\\ 21\\ \end{array}$	0001 0011 3342 2233 0112 0011 0000 2111 0111 1224 0111 1112 0111 0000 0001 0000 0000	0000 3233 2222 1220 3310 0000 0112 3421 2221 4110 2000 4431 2000 0000 1100 0100 0000 0000 0000	$ \begin{array}{c} 1\\13\\20\\15\\11\\2\\4\\15\\10\\15\\5\\17\\5\\0\\3\\1\\0\\1\\0\end{array} $	$\begin{array}{c} 1132\\ 1101\\ 0000\\ 1100\\ 0011\\ 2446\\ 1233\\ 1214\\ 1000\\ 1112\\ 1211\\ 0001\\ 0000\\ 0000\\ 0000\\ 0000\\ 0021\\ 2232\\ 1213\\ 4431\\ 1222 \end{array}$	2212 1011 0000 2100 4321 2210 2211 1012 2210 2321 0000 1000 1	$\begin{array}{c} 6\\ 0\\ 2\\ 5\\ 26\\ 14\\ 14\\ 5\\ 10\\ 13\\ 1\\ 1\\ 2\\ 1\\ 7\\ 17\\ 27\\ 19\\ 18\\ 23\\ \end{array}$	1111 1111 3433 1123 1113 1121 0111 1100 1001 1333 1122 2322 0113 1000 1000	2221 2101 2331 2310 3310 3310 1000 0000 1211 3110 1010 2010 1000 0000 1110 4232 3232 3211 0000 2000	$ \begin{array}{c} 11\\ 8\\ 22\\ 13\\ 12\\ 4\\ 2\\ 7\\ 15\\ 8\\ 12\\ 6\\ 1\\ 4\\ 19\\ 24\\ 20\\ 1\\ 4\\ \end{array} $	1122 1112 1100 0110 0122 1100 2123 1210 1100 1112 1002 1355 2334 1223 1122 0101 0002 0102 2233 2233	3121 2201 1200 1020 1011 2322 2111 0011 2101 2202 3233 3433 1221 2211 1000 0000 1000 4433 3422	$\begin{array}{c} 13\\ 10\\ 5\\ 5\\ 8\\ 11\\ 13\\ 6\\ 4\\ 9\\ 9\\ 25\\ 25\\ 14\\ 12\\ 3\\ 2\\ 4\\ 24\\ 21\\ \end{array}$	$\begin{array}{c} 1112\\ 1213\\ 1322\\ 0123\\ 0011\\ 0000\\ 0000\\ 0000\\ 3545\\ 3243\\ 1122\\ 0100\\ 0111\\ 1222\\ 1220\\ 1201\\ 0011\\ 1212\\ 0110\\ 1000\\ \end{array}$	2321 4210 1212 3201 0000 2333 4322 3322 2111 0001 2111 1112 1011 3200 1001 1001	$\begin{array}{c} 13 \\ 14 \\ 14 \\ 12 \\ 4 \\ 0 \\ 0 \\ 11 \\ 28 \\ 22 \\ 11 \\ 2 \\ 8 \\ 12 \\ 8 \\ 9 \\ 4 \\ 8 \\ 4 \\ 2 \end{array}$	0110 1110 0000 0002 3234 3343 2444 1310 2322 2332 2343 4211 1213 6555 2322 2221 0212 2224 2223 3333	2000 0211 0000 1312 4333 4312 3223 1223 3423 2123 4432 1112 5647 5322 1233 1111 2323 3222 4323 3322	4 7 0 9 25 23 24 13 21 18 25 13 29 33 18 11 15 19 21 22 22
$\begin{array}{c} 04 \\ 05 \\ 06 \\ 07 \\ 08 \\ 09 \\ 10 \\ 11 \\ 12 \\ 13 \\ 14 \\ 15 \\ 16 \\ 17 \\ 18 \\ 19 \\ 20 \\ 21 \\ 22 \end{array}$	0001 0011 3342 2233 0112 0011 0000 2111 0111 1224 0111 1112 0111 0000 0001 0000 0000	0000 3233 2222 1220 3310 0000 0112 3421 2221 4110 2000 4431 2000 0000 1100 0100 0000 0000 0000 00	$ \begin{array}{c} 1\\13\\20\\15\\11\\2\\4\\15\\10\\15\\5\\17\\5\\0\\3\\1\\0\\1\\0\\4\end{array} $	$\begin{array}{c} 1132\\ 1101\\ 0000\\ 1100\\ 0011\\ 2446\\ 1233\\ 1214\\ 1000\\ 1112\\ 1211\\ 0001\\ 0000\\ 0000\\ 0000\\ 0000\\ 0021\\ 2232\\ 1213\\ 4431\\ 1222\\ 2244 \end{array}$	$\begin{array}{c} 2212\\ 1011\\ 0000\\ 0000\\ 2100\\ 4321\\ 2210\\ 2211\\ 1012\\ 2210\\ 2321\\ 0000\\ 1000\\ 1100\\ 1000\\ 1100\\ 1000\\ 1111\\ 3212\\ 5555\\ 1312\\ 3323\\ 4430\\ \end{array}$	$\begin{array}{c} 6\\ 0\\ 2\\ 5\\ 26\\ 14\\ 14\\ 5\\ 10\\ 13\\ 1\\ 1\\ 2\\ 1\\ 7\\ 17\\ 27\\ 19\\ 18\\ 23\\ \end{array}$	1111 1111 3433 1123 1113 1121 0111 1001 1333 1122 2322 0113 1000 1000 1124 4334 3434 0010 1001 0001	2221 2101 2331 2310 3310 3310 1000 0000 1211 3110 1010 2010 1000 0000 1110 4232 3232 3211 0000 2000 0000	$ \begin{array}{c} 11\\ 8\\ 22\\ 13\\ 13\\ 12\\ 4\\ 2\\ 7\\ 15\\ 8\\ 12\\ 6\\ 1\\ 4\\ 19\\ 24\\ 20\\ 1\\ 4\\ 1 \end{array} $	1122 1112 1100 0110 0122 1100 2123 1210 1100 1112 1002 1355 2334 1223 1122 0101 0002 0102 2233 2233 1321	3121 2201 1200 1020 1011 2322 2111 0011 2101 2202 3233 3433 1221 2211 1000 0000 1000 4433 3422 3222	$\begin{array}{c} 13\\ 10\\ 5\\ 5\\ 8\\ 11\\ 13\\ 6\\ 4\\ 9\\ 9\\ 25\\ 25\\ 14\\ 12\\ 3\\ 2\\ 4\\ 24\\ 21\\ 16\\ \end{array}$	$\begin{array}{c} 1112\\ 1213\\ 1322\\ 0123\\ 0011\\ 0000\\ 0000\\ 0000\\ 3545\\ 3243\\ 1122\\ 0100\\ 0111\\ 1222\\ 1220\\ 1201\\ 0011\\ 1212\\ 0110\\ 1000\\ 0022 \end{array}$	2321 4210 1212 3201 0000 2333 4322 3322 2111 0001 2111 1112 1011 3200 1001 1001	$\begin{array}{c} 13 \\ 14 \\ 14 \\ 12 \\ 4 \\ 0 \\ 0 \\ 11 \\ 28 \\ 22 \\ 11 \\ 2 \\ 8 \\ 12 \\ 8 \\ 9 \\ 4 \\ 8 \\ 4 \\ 2 \\ 10 \\ 24 \\ 21 \end{array}$	0110 1110 0000 0002 3234 3343 2444 1310 2322 2332 2343 4211 1213 6555 2322 2221 0212 2224 2223 3333 2334 2233 2222	2000 0211 0000 1312 4333 4312 3223 1223 3423 2123 4432 1112 5647 5322 1233 1111 2323 3222 4323 3322 3322	4 7 0 9 25 23 24 13 21 18 25 13 29 33 18 11 15 19 21 22 22 21 18
04 05 06 07 08 09 10 11 12 13 14 15 16 17 18 19 20 21 22 23 24 25	0001 0011 3342 2233 0112 0011 0000 2111 0111 1224 0111 1112 0111 1112 0000 0000 0000 0100 0000 0111 1001 1001 1001 1001 1001	0000 3233 2222 1220 3310 0000 0112 3421 2221 4110 2000 4431 2000 0000 1100 0000 0000 0000 0000 00	$ \begin{array}{c} 1\\13\\20\\15\\11\\2\\4\\15\\10\\15\\5\\17\\5\\0\\3\\1\\0\\1\\0\\4\\3\\9\\7\end{array} $	$\begin{array}{c} 1132\\ 1101\\ 0000\\ 1100\\ 0011\\ 2446\\ 1233\\ 1214\\ 1000\\ 1112\\ 1211\\ 0001\\ 0000\\ 0000\\ 0000\\ 0000\\ 0021\\ 2232\\ 1213\\ 4431\\ 1222\\ 2244\\ 1331\\ 1100\\ 0001\\ \end{array}$	$\begin{array}{c} 2212\\ 1011\\ 0000\\ 0000\\ 2100\\ 4321\\ 2210\\ 2211\\ 1012\\ 2210\\ 2321\\ 0000\\ 1000\\ 1100\\ 1000\\ 1100\\ 1000\\ 1111\\ 3212\\ 5555\\ 1312\\ 3323\\ 4430\\ 0101\\ 1310\\ 0000\\ \end{array}$	$\begin{array}{c} 6\\ 0\\ 2\\ 5\\ 26\\ 14\\ 14\\ 5\\ 10\\ 13\\ 1\\ 1\\ 2\\ 1\\ 7\\ 17\\ 27\\ 19\\ 18\\ 23\\ 10\\ 7\\ 1\end{array}$	$\begin{array}{c} 1111\\ 1111\\ 3433\\ 1123\\ 1113\\ 1121\\ 0111\\ 1100\\ 1001\\ 1333\\ 1122\\ 2322\\ 0113\\ 1000\\ 1000\\ 1124\\ 4334\\ 3343\\ 0010\\ 1001\\ 1001\\ 1001\\ 1001\\ 1001\\ 1001\\ 3435\\ 1213\\ \end{array}$	2221 2101 2331 3310 3310 1000 0000 1211 3110 1010 2010 1000 0000 1110 4232 3232 3211 0000 2000 0000 1133 4212 3102	$ \begin{array}{c} 11\\ 8\\ 22\\ 13\\ 13\\ 12\\ 4\\ 2\\ 7\\ 15\\ 8\\ 12\\ 6\\ 1\\ 4\\ 19\\ 24\\ 20\\ 1\\ 4\\ 1\\ 11\\ 24\\ 13\end{array} $	1122 1112 1100 0110 0122 1100 2123 1210 1100 1112 1002 1355 2334 1223 1122 0101 0002 2233 2233 1321 0002 2121 1221	3121 2201 1200 1020 1011 2322 2111 0011 2101 2202 3233 3433 1221 2211 1000 0000 1000 4433 3422 3222 1111 2111 0100	$\begin{array}{c} 13\\ 10\\ 5\\ 5\\ 8\\ 11\\ 13\\ 6\\ 4\\ 9\\ 9\\ 25\\ 25\\ 14\\ 12\\ 3\\ 2\\ 4\\ 21\\ 16\\ 6\\ 11\\ 7\end{array}$	$\begin{array}{c} 1112\\ 1213\\ 1322\\ 0123\\ 0011\\ 0000\\ 0000\\ 3545\\ 3243\\ 1122\\ 0100\\ 0111\\ 1222\\ 1220\\ 1201\\ 0011\\ 1212\\ 0110\\ 1000\\ 0022\\ 1244\\ 2433\\ 1222\\ \end{array}$	2321 4210 1212 3201 0000 2333 4322 3322 2111 0001 2111 1112 1011 3200 1001 1001	$\begin{array}{c} 13 \\ 14 \\ 14 \\ 12 \\ 4 \\ 0 \\ 0 \\ 11 \\ 28 \\ 22 \\ 11 \\ 2 \\ 8 \\ 12 \\ 8 \\ 9 \\ 4 \\ 8 \\ 4 \\ 2 \\ 10 \\ 24 \\ 21 \\ 19 \end{array}$	0110 1110 0000 0002 3234 3343 2444 1310 2322 2332 2343 4211 1213 6555 2322 2221 0212 2224 2223 3333 2334 2233 2234	2000 0211 0000 1312 4333 4312 3223 1223 3423 2123 4432 1112 5647 5322 1233 1111 2323 3222 4323 3322 3322 3	$\begin{array}{c} 4 \\ 7 \\ 0 \\ 9 \\ 25 \\ 23 \\ 24 \\ 13 \\ 21 \\ 18 \\ 25 \\ 13 \\ 29 \\ 33 \\ 18 \\ 11 \\ 15 \\ 19 \\ 21 \\ 22 \\ 21 \\ 18 \\ 15 \end{array}$
$\begin{array}{c} 04\\ 05\\ 06\\ 07\\ 08\\ 09\\ 10\\ 11\\ 12\\ 13\\ 14\\ 15\\ 16\\ 17\\ 18\\ 19\\ 20\\ 21\\ 22\\ 23\\ 24\\ 25\\ 26\\ \end{array}$	0001 0011 3342 2233 0112 0011 0000 2111 0111 1224 0111 1112 0111 0000 0001 0000 0100 0000 0100 0000 0111 1001 1011 1110	0000 3233 2222 1220 3310 0000 0112 3421 2221 4110 2000 4431 2000 04431 2000 0000 1100 0100 0000 0000 0000 00	$ \begin{array}{c} 1\\13\\20\\15\\11\\2\\4\\15\\10\\15\\5\\17\\5\\0\\3\\1\\0\\1\\0\\4\\3\\9\\7\\4\end{array} $	$\begin{array}{c} 1132\\ 1101\\ 0000\\ 1100\\ 0011\\ 2446\\ 1233\\ 1214\\ 1000\\ 1112\\ 1211\\ 0001\\ 0000\\ 0000\\ 0000\\ 0000\\ 0021\\ 2232\\ 1213\\ 4431\\ 1222\\ 2244\\ 1331\\ 1100\\ 0001\\ 0000\\ \end{array}$	$\begin{array}{c} 2212\\ 1011\\ 0000\\ 0000\\ 2100\\ 4321\\ 2210\\ 2211\\ 1012\\ 2210\\ 2321\\ 0000\\ 1000\\ 1100\\ 1000\\ 1100\\ 1000\\ 1111\\ 3212\\ 5555\\ 1312\\ 3323\\ 4430\\ 0101\\ 1310\\ 0000\\ 0000\\ 0000\\ \end{array}$	$\begin{array}{c} 6\\ 0\\ 2\\ 5\\ 26\\ 14\\ 14\\ 5\\ 10\\ 13\\ 1\\ 1\\ 2\\ 1\\ 7\\ 17\\ 27\\ 19\\ 18\\ 23\\ 10\\ 7\\ 1\\ 0\\ \end{array}$	$\begin{array}{c} 1111\\ 1111\\ 3433\\ 1123\\ 1113\\ 1121\\ 0111\\ 1100\\ 1001\\ 1333\\ 1122\\ 2322\\ 0113\\ 1000\\ 1000\\ 1124\\ 4334\\ 3343\\ 0010\\ 1001\\ 1001\\ 1001\\ 1001\\ 1001\\ 1001\\ 1001\\ 1001\\ 1101\\ 3435\\ 1213\\ 1211\\ \end{array}$	2221 2101 2331 3310 3310 3310 1000 0000 1211 3110 1010 2010 1000 0000 1110 4232 3232 3211 0000 2000 0000 1133 4212 3102 2211	$ \begin{array}{c} 11\\ 8\\ 22\\ 13\\ 13\\ 12\\ 4\\ 2\\ 7\\ 15\\ 8\\ 12\\ 6\\ 1\\ 4\\ 19\\ 24\\ 20\\ 1\\ 4\\ 1\\ 11\\ 24\\ 13\\ 11\end{array} $	1122 1112 1100 0110 0122 1100 2123 1210 1100 1112 1002 1355 2334 1223 1122 0101 0002 2233 2233 1321 0002 2121 1221 1012	3121 2201 1200 1020 1011 2322 2111 0011 2101 2202 3233 3433 1221 2211 1000 0000 1000 4433 3422 3222 1111 2111 0100 2100	$\begin{array}{c} 13\\ 10\\ 5\\ 5\\ 8\\ 11\\ 13\\ 6\\ 4\\ 9\\ 9\\ 25\\ 25\\ 14\\ 12\\ 3\\ 2\\ 4\\ 21\\ 16\\ 6\\ 11\\ 7\\ 7\end{array}$	$\begin{array}{c} 1112\\ 1213\\ 1322\\ 0123\\ 0011\\ 0000\\ 0000\\ 3545\\ 3243\\ 1122\\ 0100\\ 0111\\ 1222\\ 1220\\ 1201\\ 0011\\ 1212\\ 0110\\ 1000\\ 0022\\ 1244\\ 2433\\ 1222\\ 1232\\ \end{array}$	2321 4210 1212 3201 0000 2333 4322 3322 2111 0001 2111 1112 1011 3200 1001 1001	$\begin{array}{cccccccccccccccccccccccccccccccccccc$	0110 1110 0000 0002 3234 3343 2444 1310 2322 2332 2343 4211 1213 6555 2322 2221 0212 2224 2223 3333 2334 2233 2234 2232 2334	2000 0211 0000 1312 4333 4312 3223 1223 3423 2123 4432 1112 5647 5322 1233 1111 2323 3222 4323 3322 3322 3	$\begin{array}{c} 4 \\ 7 \\ 0 \\ 9 \\ 25 \\ 23 \\ 24 \\ 13 \\ 21 \\ 18 \\ 25 \\ 13 \\ 29 \\ 33 \\ 18 \\ 11 \\ 15 \\ 19 \\ 21 \\ 22 \\ 22 \\ 21 \\ 18 \\ 15 \\ 11 \end{array}$
$\begin{array}{c} 04\\ 05\\ 06\\ 07\\ 08\\ 09\\ 10\\ 11\\ 12\\ 13\\ 14\\ 15\\ 16\\ 17\\ 18\\ 19\\ 20\\ 21\\ 22\\ 23\\ 24\\ 25\\ 26\\ 27\\ \end{array}$	0001 0011 3342 2233 0112 0011 0000 2111 0111 1224 0111 1112 0111 1112 0000 0001 0000 0100 0000 0100 0000 0111 1001 1011 1110 1101 0000	0000 3233 2222 1220 3310 0000 0112 3421 2221 4110 2000 4431 2000 04431 2000 0000 1100 0100 0000 0000 0000 00	$ \begin{array}{c} 1\\13\\20\\15\\11\\2\\4\\15\\10\\15\\5\\17\\5\\0\\3\\1\\0\\1\\0\\4\\3\\9\\7\\4\\8\end{array} $	$\begin{array}{c} 1132\\ 1101\\ 0000\\ 1100\\ 0011\\ 2446\\ 1233\\ 1214\\ 1000\\ 1112\\ 1211\\ 0001\\ 0000\\ 0000\\ 0000\\ 0000\\ 0021\\ 2232\\ 1213\\ 4431\\ 1222\\ 2244\\ 1331\\ 1100\\ 0001\\ 0000\\ 0134 \end{array}$	2212 1011 0000 2100 4321 2210 2211 1012 2210 2321 0000 1000 1	$\begin{array}{c} 6\\ 0\\ 2\\ 5\\ 26\\ 14\\ 14\\ 5\\ 10\\ 13\\ 1\\ 1\\ 2\\ 1\\ 7\\ 17\\ 27\\ 19\\ 18\\ 23\\ 10\\ 7\\ 1\\ 0\\ 20\\ \end{array}$	1111 1111 1113 1123 1113 1121 0111 1100 1001 1333 1122 2322 0113 1000 1000 1000 1124 4334 3435 1001 0001 1101 3435 1213 1211	2221 2101 2331 2310 3310 3310 1000 0000 1211 3110 1010 2010 1000 0000 1110 4232 3232 3211 0000 2000 0000 1133 4212 3102 2211 0210	$ \begin{array}{c} 11\\ 8\\ 22\\ 13\\ 13\\ 12\\ 4\\ 2\\ 7\\ 15\\ 8\\ 12\\ 6\\ 1\\ 4\\ 19\\ 24\\ 20\\ 1\\ 4\\ 1\\ 11\\ 24\\ 13\\ 11\\ 9\end{array} $	1122 1112 1100 0110 0122 1100 2123 1210 1100 1112 1002 1355 2334 1223 1121 0002 0102 2233 1321 0002 2121 1221 1012 1101	3121 2201 1200 1020 1011 2322 2111 0011 2101 2202 3233 3433 1221 2211 1000 0000 1000 4433 3422 3222 1111 2111 0100 2100 2012	$\begin{array}{c} 13\\ 10\\ 5\\ 5\\ 8\\ 11\\ 13\\ 6\\ 4\\ 9\\ 9\\ 25\\ 25\\ 14\\ 12\\ 3\\ 2\\ 4\\ 24\\ 21\\ 16\\ 6\\ 11\\ 7\\ 7\\ 8\end{array}$	$\begin{array}{c} 1112\\ 1213\\ 1322\\ 0123\\ 0011\\ 0000\\ 0000\\ 3545\\ 3243\\ 1122\\ 0100\\ 0111\\ 1222\\ 1220\\ 1201\\ 0011\\ 1212\\ 0110\\ 1000\\ 0022\\ 1244\\ 2433\\ 1222\\ 1232\\ 2223\\ \end{array}$	2321 4210 1212 3201 0000 2333 4322 3322 2111 0001 2111 1112 1011 3200 1001 1001	$\begin{array}{cccccccccccccccccccccccccccccccccccc$	0110 1110 0000 0002 3234 3343 2444 1310 2322 2332 2343 4211 1213 6555 2322 2221 0212 2224 2223 3333 2334 2233 2234 2233 2234	2000 0211 0000 1312 4333 4312 3223 1223 3423 2123 4432 1112 5647 5322 1233 1111 2323 3222 4323 3222 3322 33	$\begin{array}{c} 4 \\ 7 \\ 0 \\ 9 \\ 25 \\ 23 \\ 24 \\ 13 \\ 21 \\ 18 \\ 25 \\ 13 \\ 29 \\ 33 \\ 18 \\ 11 \\ 15 \\ 19 \\ 21 \\ 22 \\ 22 \\ 21 \\ 18 \\ 15 \\ 11 \\ 4 \end{array}$
$\begin{array}{c} 04\\ 05\\ 06\\ 07\\ 08\\ 09\\ 10\\ 11\\ 12\\ 13\\ 14\\ 15\\ 16\\ 17\\ 18\\ 19\\ 20\\ 21\\ 22\\ 23\\ 24\\ 25\\ 26\\ 27\\ 28 \end{array}$	0001 0011 3342 2233 0112 0011 0000 2111 0111 1224 0111 1112 0111 1112 0000 0000 0000 0100 0000 0111 1001 1001 1001 1001 1001 1001 1001 1000 00000 0000 00000 0000 0000 0000 0000 0000 0000 0000 0000	0000 3233 2222 1220 3310 0000 0112 3421 2221 4110 2000 4431 2000 04431 2000 0000 1100 0100 0000 0000 0000 00	$\begin{array}{c}1\\13\\20\\15\\11\\2\\4\\15\\10\\15\\5\\17\\5\\0\\3\\1\\0\\1\\0\\4\\3\\9\\7\\4\\8\\23\end{array}$	$\begin{array}{c} 1132\\ 1101\\ 0000\\ 1100\\ 0011\\ 2446\\ 1233\\ 1214\\ 1000\\ 1112\\ 1211\\ 0001\\ 0000\\ 0000\\ 0000\\ 0000\\ 0021\\ 2232\\ 1213\\ 4431\\ 1222\\ 2244\\ 1331\\ 1100\\ 0001\\ 0000\\ 0134\\ 3332 \end{array}$	2212 1011 0000 2100 4321 2210 2211 1012 2210 2321 0000 1000 1	$\begin{array}{c} 6\\ 0\\ 2\\ 5\\ 26\\ 14\\ 14\\ 5\\ 10\\ 13\\ 1\\ 1\\ 2\\ 1\\ 7\\ 17\\ 27\\ 19\\ 18\\ 23\\ 10\\ 7\\ 1\\ 0\\ 20\\ 21\\ \end{array}$	1111 1111 1113 1123 1113 1121 0111 1100 1001 1333 1122 2322 0113 1000 1000 1000 1124 4334 3435 1001 0001 1101 3435 1213 1211 1102	2221 2101 2331 2310 3310 3310 1000 0000 1211 3110 1010 2010 1000 0000 1110 4232 3232 3211 0000 2000 0000 1133 4212 3102 2211 0210 1000	$\begin{array}{c} 11\\ 8\\ 22\\ 13\\ 13\\ 12\\ 4\\ 2\\ 7\\ 15\\ 8\\ 12\\ 6\\ 1\\ 4\\ 19\\ 24\\ 20\\ 1\\ 4\\ 1\\ 11\\ 24\\ 13\\ 11\\ 9\\ 5 \end{array}$	1122 1112 1100 0110 0122 1100 2123 1210 1100 1112 1002 1355 2334 1223 1121 0002 2233 1321 0002 2121 1221 1012 1101 1123	3121 2201 1200 1020 1011 2322 2111 0011 2101 2202 3233 3433 1221 2211 1000 0000 1000 4433 3422 3222 1111 2111 0100 2100 2012 4423	$\begin{array}{c} 13\\ 10\\ 5\\ 5\\ 8\\ 11\\ 13\\ 6\\ 4\\ 9\\ 9\\ 25\\ 25\\ 14\\ 12\\ 3\\ 2\\ 4\\ 21\\ 16\\ 6\\ 11\\ 7\\ 7\\ 8\\ 20\\ \end{array}$	$\begin{array}{c} 1112\\ 1213\\ 1322\\ 0123\\ 0011\\ 0000\\ 0000\\ 3545\\ 3243\\ 1122\\ 0100\\ 0111\\ 1222\\ 1220\\ 1201\\ 0011\\ 1212\\ 0110\\ 1000\\ 0022\\ 1244\\ 2433\\ 1222\\ 1232\\ 2223\\ 2212\\ \end{array}$	2321 4210 1212 3201 0000 2333 4322 3322 2111 0001 2111 1112 1011 3200 1001 1001	$\begin{array}{cccccccccccccccccccccccccccccccccccc$	0110 1110 0000 0002 3234 3343 2444 1310 2322 2332 2343 4211 1213 6555 2322 2221 0212 2224 2223 3333 2334 2233 2234 2233 2234 2232 2111 1110 0000	2000 0211 0000 1312 4333 4312 3223 1223 3423 2123 4432 1112 5647 5322 1233 1111 2323 3222 4323 3322 3322 3	$\begin{array}{c} 4 \\ 7 \\ 0 \\ 9 \\ 25 \\ 23 \\ 24 \\ 13 \\ 21 \\ 18 \\ 25 \\ 13 \\ 29 \\ 33 \\ 18 \\ 11 \\ 15 \\ 19 \\ 21 \\ 22 \\ 21 \\ 18 \\ 15 \\ 11 \\ 4 \\ 1 \end{array}$
$\begin{array}{c} 04\\ 05\\ 06\\ 07\\ 08\\ 09\\ 10\\ 11\\ 12\\ 13\\ 14\\ 15\\ 16\\ 17\\ 18\\ 19\\ 20\\ 21\\ 22\\ 23\\ 24\\ 25\\ 26\\ 27\\ 28\\ 29 \end{array}$	0001 0011 3342 2233 0112 0011 0000 2111 0111 1224 0111 1122 0111 0000 0001 0000 0100 0000 0100 0000 0111 1001 1001 1001 1001 1001 1001 1001 1000 00000 0000 0000 0000 0000 00000 0000 0000 0000 0000 0000	0000 3233 2222 1220 3310 0000 0112 3421 2221 4110 2000 4431 2000 04431 2000 04431 2000 0100 0100 0000 0000 0000 0000 00	$\begin{array}{c}1\\13\\20\\15\\11\\2\\4\\15\\10\\15\\5\\17\\5\\0\\3\\1\\0\\1\\0\\4\\3\\9\\7\\4\\8\\23\\3\end{array}$	$\begin{array}{c} 1132\\ 1101\\ 0000\\ 1100\\ 0011\\ 2446\\ 1233\\ 1214\\ 1000\\ 1112\\ 1211\\ 0001\\ 0000\\ 0000\\ 0000\\ 0000\\ 0000\\ 0021\\ 2232\\ 1213\\ 4431\\ 1222\\ 2244\\ 1331\\ 1100\\ 0001\\ 0000\\ 0134\\ 3332\\ 1123\\ \end{array}$	2212 1011 0000 2100 4321 2210 2211 1012 2210 2321 0000 1000 1	$\begin{array}{c} 6\\ 0\\ 2\\ 5\\ 26\\ 14\\ 14\\ 5\\ 10\\ 13\\ 1\\ 1\\ 2\\ 1\\ 7\\ 17\\ 27\\ 19\\ 18\\ 23\\ 10\\ 7\\ 1\\ 0\\ 20\\ 21\\ 13 \end{array}$	1111 1111 1113 1123 1113 1121 0111 1100 1001 1333 1122 2322 0113 1000 1000 1124 4334 3435 1001 0001 1101 3435 1213 1211 1102 0010	2221 2101 2331 2310 3310 3310 1000 0000 1211 3110 1010 2010 1000 0000 1110 4232 3232 3211 0000 2000 0000 1133 4212 3102 2211 0210 1000 1110	$ \begin{array}{c} 11\\8\\22\\13\\12\\4\\2\\7\\15\\8\\12\\6\\1\\4\\19\\24\\20\\1\\4\\1\\11\\24\\13\\11\\9\\5\\4\end{array} $	1122 1112 1100 0110 0122 1100 2123 1210 1100 1112 1002 1355 2334 1223 1122 0101 0002 2233 2233 1321 0002 2121 1221 1012 1101 1123 2232	3121 2201 1200 1020 1011 2322 2111 0011 2101 2202 3233 3433 1221 2211 1000 0000 1000 4433 3422 3222 1111 2111 0100 2100 2012 4423 2222	$\begin{array}{c} 13\\ 10\\ 5\\ 5\\ 8\\ 11\\ 13\\ 6\\ 4\\ 9\\ 9\\ 25\\ 25\\ 14\\ 12\\ 3\\ 2\\ 4\\ 24\\ 21\\ 16\\ 6\\ 11\\ 7\\ 7\\ 8\\ 20\\ 17\\ \end{array}$	$\begin{array}{c} 1112\\ 1213\\ 1322\\ 0123\\ 0011\\ 0000\\ 0000\\ 0000\\ 3545\\ 3243\\ 1122\\ 0100\\ 0111\\ 1222\\ 1220\\ 1201\\ 0011\\ 1212\\ 0110\\ 1000\\ 0022\\ 1244\\ 2433\\ 1222\\ 1232\\ 2223\\ 2212\\ 1322\\ \end{array}$	2321 4210 1212 3201 0000 2333 4322 3322 2111 0001 2111 1112 1011 3200 1001 1001	$\begin{array}{cccccccccccccccccccccccccccccccccccc$	0110 1110 0000 0002 3234 3343 2444 1310 2322 2332 2343 4211 1213 6555 2322 2221 0212 2224 2223 3333 2334 2233 2234 2233 2234 2232 2111 1110 0000 0101	2000 0211 0000 1312 4333 4312 3223 1223 3423 2123 4432 1112 5647 5322 1233 1111 2323 3222 4323 3322 3322 3	$\begin{array}{c} 4 \\ 7 \\ 0 \\ 9 \\ 25 \\ 23 \\ 24 \\ 13 \\ 21 \\ 18 \\ 25 \\ 13 \\ 29 \\ 33 \\ 18 \\ 11 \\ 15 \\ 19 \\ 21 \\ 22 \\ 21 \\ 18 \\ 15 \\ 11 \\ 4 \\ 1 \\ 4 \end{array}$
$\begin{array}{c} 04\\ 05\\ 06\\ 07\\ 08\\ 09\\ 10\\ 11\\ 12\\ 13\\ 14\\ 15\\ 16\\ 17\\ 18\\ 19\\ 20\\ 21\\ 22\\ 23\\ 24\\ 25\\ 26\\ 27\\ 28 \end{array}$	0001 0011 3342 2233 0112 0011 0000 2111 0111 1224 0111 1112 0111 1112 0000 0000 0000 0100 0000 0111 1001 1001 1001 1001 1001 1001 1001 1000 00000 0000 00000 0000 0000 0000 0000 0000 0000 0000 0000	0000 3233 2222 1220 3310 0000 0112 3421 2221 4110 2000 4431 2000 04431 2000 0000 1100 0100 0000 0000 0000 00	$\begin{array}{c}1\\13\\20\\15\\11\\2\\4\\15\\10\\15\\5\\17\\5\\0\\3\\1\\0\\1\\0\\4\\3\\9\\7\\4\\8\\23\end{array}$	$\begin{array}{c} 1132\\ 1101\\ 0000\\ 1100\\ 0011\\ 2446\\ 1233\\ 1214\\ 1000\\ 1112\\ 1211\\ 0001\\ 0000\\ 0000\\ 0000\\ 0000\\ 0021\\ 2232\\ 1213\\ 4431\\ 1222\\ 2244\\ 1331\\ 1100\\ 0001\\ 0000\\ 0134\\ 3332 \end{array}$	$\begin{array}{c} 2212\\ 1011\\ 0000\\ 0000\\ 2100\\ 4321\\ 2210\\ 2211\\ 1012\\ 2210\\ 2321\\ 0000\\ 1000\\ 1100\\ 1000\\ 1100\\ 1000\\ 1100\\ 1000\\ 1100\\ 1000\\ 1111\\ 3212\\ 5555\\ 1312\\ 3323\\ 4430\\ 0101\\ 1310\\ 0000\\ 0000\\ 3333\\ 2332\\ 2220\\ 1211\\ \end{array}$	$\begin{array}{c} 6\\ 0\\ 2\\ 5\\ 26\\ 14\\ 14\\ 5\\ 10\\ 13\\ 1\\ 1\\ 2\\ 1\\ 7\\ 17\\ 27\\ 19\\ 18\\ 23\\ 10\\ 7\\ 1\\ 0\\ 20\\ 21\\ 13 \end{array}$	1111 1111 1113 1123 1113 1121 0111 1100 1001 1333 1122 2322 0113 1000 1000 1000 1124 4334 3435 1001 0001 1101 3435 1213 1211 1102	2221 2101 2331 2310 3310 3310 1000 0000 1211 3110 1010 2010 1000 0000 1110 4232 3232 3211 0000 2000 0000 1133 4212 3102 2211 0210 1000	$ \begin{array}{c} 11\\8\\22\\13\\12\\4\\2\\7\\15\\8\\12\\6\\1\\4\\19\\24\\20\\1\\4\\1\\11\\24\\13\\11\\9\\5\\4\end{array} $	1122 1112 1100 0110 0122 1100 2123 1210 1100 1112 1002 1355 2334 1223 1121 0002 2233 1321 0002 2121 1221 1012 1101 1123	3121 2201 1200 1020 1011 2322 2111 0011 2101 2202 3233 3433 1221 2211 1000 0000 1000 4433 3422 3222 1111 2111 0100 2100 2012 4423	$\begin{array}{c} 13\\ 10\\ 5\\ 5\\ 8\\ 11\\ 13\\ 6\\ 4\\ 9\\ 9\\ 25\\ 25\\ 14\\ 12\\ 3\\ 2\\ 4\\ 24\\ 21\\ 16\\ 6\\ 11\\ 7\\ 7\\ 8\\ 20\\ 17\\ \end{array}$	$\begin{array}{c} 1112\\ 1213\\ 1322\\ 0123\\ 0011\\ 0000\\ 0000\\ 3545\\ 3243\\ 1122\\ 0100\\ 0111\\ 1222\\ 1220\\ 1201\\ 0011\\ 1212\\ 0110\\ 1000\\ 0022\\ 1244\\ 2433\\ 1222\\ 1232\\ 2223\\ 2212\\ \end{array}$	2321 4210 1212 3201 0000 2333 4322 3322 2111 0001 2111 1112 1011 3200 1001 1001	$\begin{array}{cccccccccccccccccccccccccccccccccccc$	0110 1110 0000 0002 3234 3343 2444 1310 2322 2332 2343 4211 1213 6555 2322 2221 0212 2224 2223 3333 2334 2233 2234 2233 2234 2232 2111 1110 0000	2000 0211 0000 1312 4333 4312 3223 1223 3423 2123 4432 1112 5647 5322 1233 1111 2323 3222 4323 3322 3322 3	$\begin{array}{c} 4 \\ 7 \\ 0 \\ 9 \\ 25 \\ 23 \\ 24 \\ 13 \\ 21 \\ 18 \\ 25 \\ 13 \\ 29 \\ 33 \\ 18 \\ 11 \\ 15 \\ 19 \\ 21 \\ 22 \\ 21 \\ 18 \\ 15 \\ 11 \\ 4 \\ 1 \end{array}$

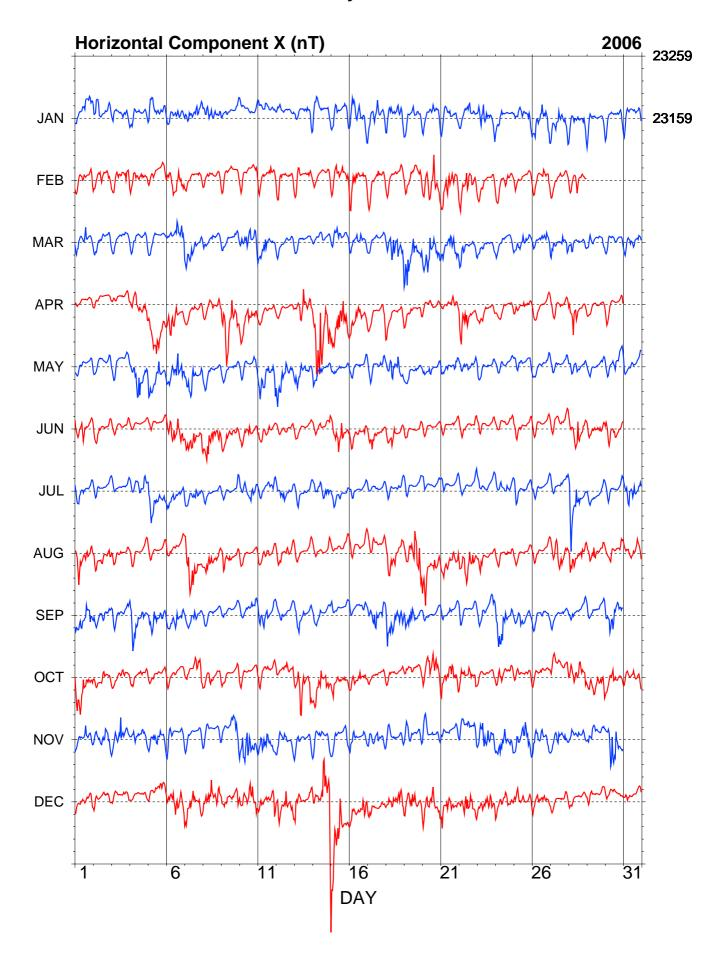
 Table 6.6. K indices and daily K sums measured at Canberra in 2006.

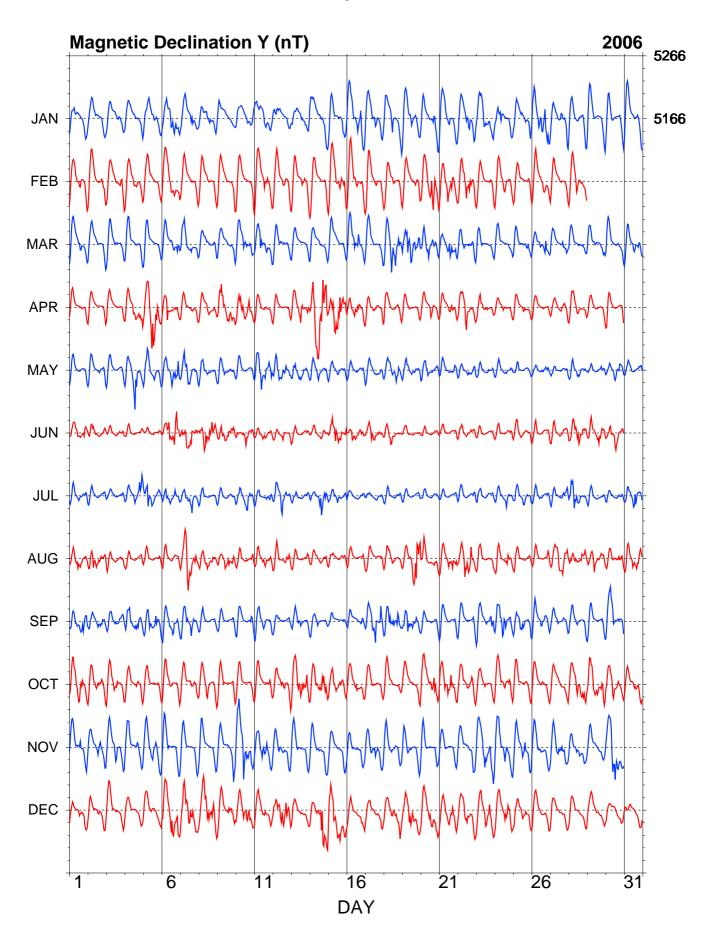
Com	menc	emen	t	SSC	-amplit	udes	Maximum 3hr H	K indices	Sto	orm Ran	iges	End		
Mth	Day	Hr	Mn	D(')	H(nT)	Z(nT)	Day (3hr Period	s) K	D(')	H(nT)	Z(nT)	Mth	Day	Hr
Mar	18	02	00				19(1,4,5)	5	15.9	120.7	46.6	Mar	20	21
Apr	05	06	00				5(4,5)	5	17.1	86.4	32.2	Apr	05	21
	14	03	00				14(4)	7	34.6	211.5	82.7		16	18
May	06	12	00				6(5,6)	5	12.3	114.8	35.4	May	08	14
Jul	27	13	53	0.42	12.84	2.73	28(1,2)	5	10.1	123.4	43.1	Jul	28	16
Aug	07	02	00				7(4)	6	23.2	87.9	57.8	Aug	07	18
	19	11	00				19(5,6,7,8)	5	9.2	73.7	26.6		20	10
Oct	13	02	00				13(3,4)	5	3.6	12.6	6.1	Oct	14	02
Nov	30	03	23				30(3,4,5)	5	17.7	93.6	52.6	Nov	30	21
Dec	14	14	14	1.32	70.63	13.23	14(8)	7	23.6	279.4	96.6	Dec	15	17

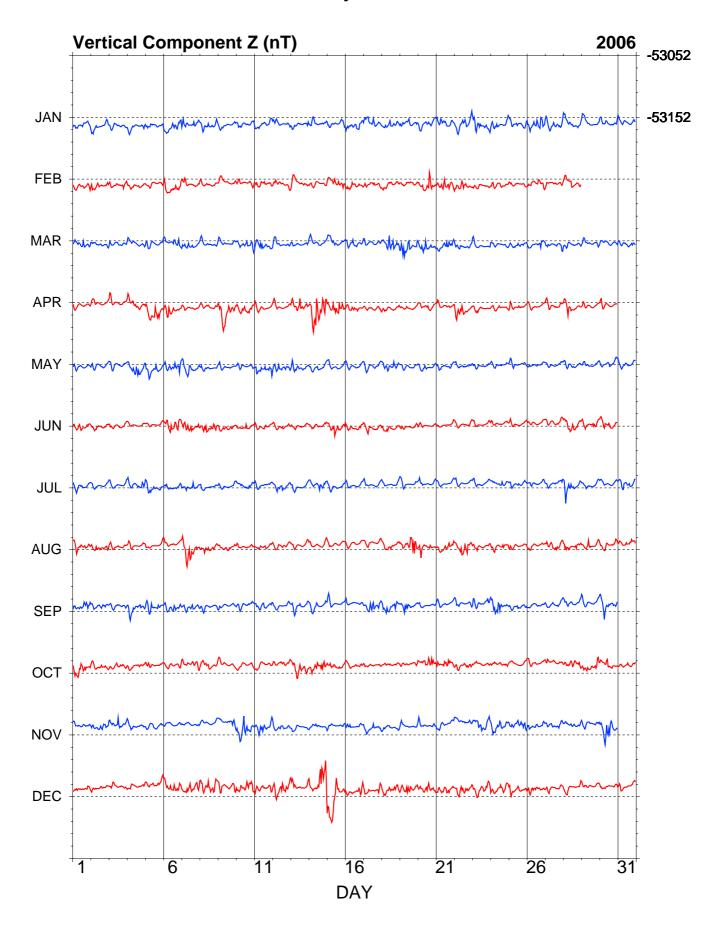
Table 6.7. Principal magnetic storms observed at Canberra in 2006.

UT Date				Type & Q	uality	Chief movement (nT)				
Mth	Day	Hr	Mn	ssc/ssc* A	A,B,C	H(x)	D(y)	Ζ		
Jul	09	21	35	ssc*	а	5.38*	-8.35*	2.33		
	27	13	53	SSC	а	12.84	2.99	2.73		
Aug	17	07	21	SSC	а	13.49	7.89	2.16		
Dec	14	14	14	SSC	a	70.63	9.33	13.23		
Mth	Day	U Sta		10vement Iax End			T) Coi Z	nfirmation		
May	02	06:2	25 06	5:35 06:55	3.6	0.1 0	.0	solar		

Table 6.8. Sudden storm commencements and solar flare effects observedat Canberra in 2006.







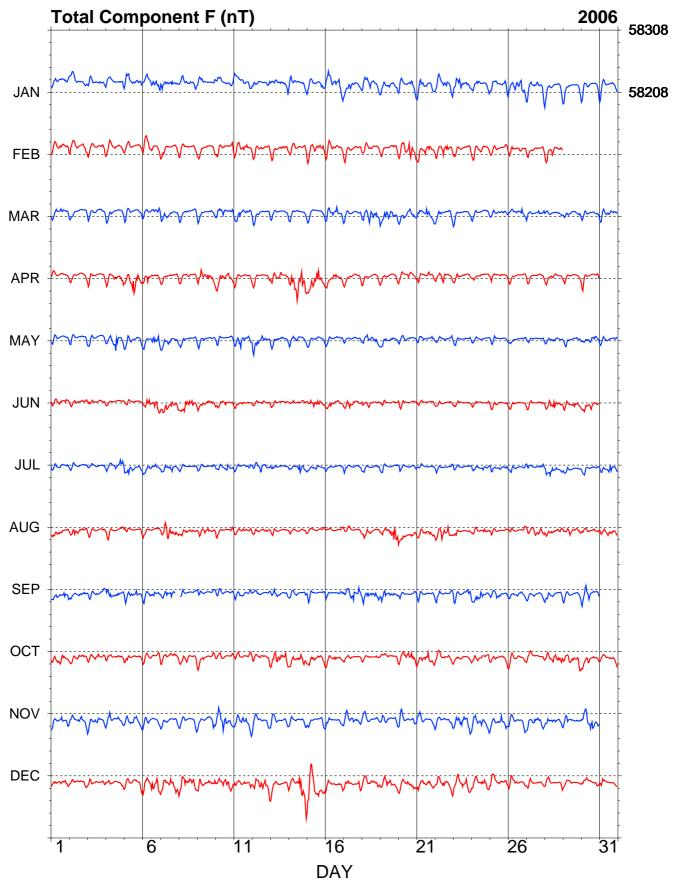


Figure 6.3. Hourly mean values in X, Y, Z and F measured at Canberra.

7. Macquarie Island

Macquarie Island is approximately 1500 km southeast of Tasmania and 1300 km north of the Antarctic coast. The magnetic observatory is part of the Australian Antarctic Division research station located on the isthmus at the northern end of Macquarie Island.

The observatory consists of:

- an office in the station's Science Building;
- a Variometer House 100 m south of the office;
- an Absolute House about 30 m further south, and;
- a PPM House between the Variometer and Absolute Houses.

The area around the observatory is used by elephant seals and other native wildlife. Power to the huts is routed underground and data telemetry is via a wireless link to the station local area network. The Absolute and Variometer Houses are enclosed within non-magnetic protective fences.

Variometers

The variometers used during 2006 are described in Table 7.2.

The primary 3-component variometer sensor was mounted on a marble base in the Variometer House. It was oriented so that the three mutually orthogonal components recorded were of approximately equal magnitudes. At Macquarie Island the magnetic field is approximately 11° off vertical and each of the three orthogonal sensors makes an angle of approximately 55° with the magnetic vector. The electronic console of the primary variometer was situated in the ante-room of the Variometer House. The primary total-field variometer sensor and electronics were located in the sensor room of the Variometer House.

The temperature of the Variometer House was controlled with a heating system for most of the year, however the heating system was not operational from early March until 12 July.

A secondary 3-component variometer was housed in the instrument room of the Variometer House and a secondary total-field variometer was located in the PPM House.

The data acquisition system was situated in the ante-room of the Variometer House and the source of backup power was situated in the office until 03 Apr after which backup power was split between the office (for the Narod RCF and Elsec PPM) and the variometer house ante-room (for the acquisition PC, DMI variometer, and GSM-90 PPM).

Absolute instruments

The principal absolute magnetometers used at Macquarie Island and their adopted corrections for 2006 are described in Table 7.3.

Magnetic absolute measurements were performed nominally weekly in the Absolute House. DIM observations were made on the principal pier AE. PPM observations were performed on pier AW. An HP H4300 personal digital assistant computer was used to communicate with the GSM-90 magnetometers.

A pier difference of:

X = -2.6 nT, Y = +5.1 nT, Z = +4.2 nT (F = -4.1 nT)

was applied to adjust observations performed on pier AW to be equivalent to observations on the principal Pier AE.

A Declination Inclination magnetometer and an Austral PPM (Aust525) were available as back-up absolute instruments and were used occasionally throughout the year, in addition to the primary instruments.

IAGA code:	MCQ
Commenced operation:	1952
Geographic latitude:	54° 30' S
Geographic longitude:	158° 57' E
Geomagnetic latitude:	-59.85°
Geomagnetic longitude:	244.13°
K 9 index lower limit:	1500 nT
Principal pier:	Pier AE
Pier elevation (top):	8 m AMSL
Principal reference mark:	NMI
Reference mark azimuth:	353° 44' 13"
Reference mark distance:	~200 m
Observers:	B. Copley (until 5 April)
	J. Wruck (from 6 April)

Table 7.1. Key observatory data. Geographic coordinates are derived using the Geodetic Datum of Australia 1994 (GDA 94); geomagnetic coordinates are based on the IGRF 2005.0 model updated to 2006.5.

3-component variometer:	Narod (Primary)
Serial number:	9305-1
Type:	ring-core fluxgate
Orientation:	A, B, C
Acquisition interval:	1 s
Resolution:	0.025 nT
3-component variometer:	DMI FGE (Secondary)
Serial number:	E0290/S0250
Type:	suspended; linear fluxgate
Orientation:	NW, NE, Z
Acquisition interval:	1 s
Resolution:	0.3 nT
A/D converter:	ADAM 4017 module (±10V)
Period of use:	until 5 April
3-component variometer:	DMI FGE (Secondary)
Serial number:	E0307/S0262
Type:	suspended; linear fluxgate
Orientation:	NW, NE, Z
Acquisition interval:	1 s
Resolution:	0.3 nT
A/D converter:	ADAM 4017 module (±10V)
Period of use:	from 5 April
Total-field variometer:	GEM Systems GSM-90 (Primary)
Serial number:	4081418/42176
Type:	Overhauser effect
Acquisition interval:	10 s
Resolution:	0.01 nT
Total-field variometer:	Elsec 820 M3 (Secondary)
Serial number:	140
Type:	Proton precession
Acquisition interval:	10 s
Resolution:	0.1 nT
Data acquisition system:	GDAP: PC-104 computer, QNX OS
Timing:	Garmin GPS clock
Communications:	real time telemetry

Table 7.2. Magnetic variometers.

DI fluxgate:	Elsec 810
Serial number:	214
Theodolite:	Zeiss 020B
Serial number:	311847
Resolution:	0.1'
D correction:	0.1'
I correction:	-0.1'
Period of use:	until 23 February
DI fluxgate:	DMI
Serial number:	DI0045
Theodolite:	Zeiss 020B
Serial number:	393911
Resolution:	0.1'
D correction:	0.15'
I correction:	-0.10'
Period of use:	from 24 February
Total-field magnetometer:	GEM Systems GSM-90
Serial number:	3091319/01504
Type:	Overhauser effect
Resolution:	0.01 nT
Correction:	0.0 nT
Period of use:	until 3 April
Total-field magnetometer:	until 3 April GEM Systems GSM-90
	-
Total-field magnetometer:	GEM Systems GSM-90
Total-field magnetometer: Serial number:	GEM Systems GSM-90 5091720/52453
Total-field magnetometer: Serial number: Type:	GEM Systems GSM-90 5091720/52453 Overhauser effect
Total-field magnetometer: Serial number: Type: Resolution:	GEM Systems GSM-90 5091720/52453 Overhauser effect 0.01 nT
Total-field magnetometer: Serial number: Type: Resolution: Correction:	GEM Systems GSM-90 5091720/52453 Overhauser effect 0.01 nT 0.0 nT
Total-field magnetometer: Serial number: Type: Resolution: Correction: Period of use:	GEM Systems GSM-90 5091720/52453 Overhauser effect 0.01 nT 0.0 nT from 4 April
Total-field magnetometer: Serial number: Type: Resolution: Correction: Period of use: Total-field magnetometer:	GEM Systems GSM-90 5091720/52453 Overhauser effect 0.01 nT 0.0 nT from 4 April Austral (backup)

Table 7.3. Absolute magnetometers and their adopted corrections for 2006. Instrument corrections are applied in the sense Standard = Instrument + correction.

Instrument comparisons between the Macquarie Island absolute instruments (E810_214/311847 DIM) and travelling reference instruments (B0806H/100856 DIM) were performed at Macquarie Island on 24 and 26 March 2003. The MCQ absolute total field instrument GSM90_3091319/01504 was compared to the Australian reference at Canberra observatory on 02 December 2003, and to GSM90_5091720/52453 at Macquarie Island on 04 April 2006. DI0045/393911 was compared to the Australian reference at Canberra observatory on 13 and 27 Dec 2005.

These series of instrument comparisons yield the instrument differences listed in Table 7.3. They have been applied to all absolute observations used to calibrate the MCQ 2006 final data.

At the 2006 mean magnetic field values at Macquarie Island these D, I, and F corrections translate to corrections of:

 $\Delta X = -1.8 \text{ nT}$ $\Delta Y = -0.6 \text{ nT}$ $\Delta Z = -0.4 \text{ nT}$

These corrections have been applied to all Macquarie Island 2006 final data.

Baselines

The standard deviations in the difference between the weekly absolute observations and the final adopted variometer model and data were:

	σ		σ
Х	1.2 nT	D	18"
Y	1.1 nT	Ι	4"
Ζ	0.8 nT	F	0.6 nT

The drifts applied to the X, Y, and Z baselines amounted to less than 15 nT throughout 2006, with the X and Y baselines showing most drift. There were two sudden jumps in the baseline throughout 2006, the largest being 9 nT in the Y baseline. Throughout the year there was about 3 nT of variation in the difference between F measured with the vector variometer and the variometer PPM.

Observed and adopted baseline values in X, Y and Z are shown in Figure 7.1.

Operations

The magnetic observers at Macquarie Island in 2006 were members of the Australian National Antarctic Research Expedition and were supported jointly by the Australian Antarctic Division and Geoscience Australia.

The duties of the magnetic observer included maintaining the equipment, performing absolute observations to calibrate the variometers, maintaining the integrity of the observatory and reporting any changes to Geoscience Australia.

During 2006, weekly absolute calibrations were performed on the observation piers in the absolute house by the ANARE communications technical officers: Barry Copley, from March 2005 until 5 April 2006, and Jodi Wruck, from 6 April 2006 until April 2007.

The Narod variometer produced 8 samples per second which were averaged and output as 1-second data. The PPM variometer produced 10-second samples. The 1-second Narod data and 10-second PPM data were recorded on an acquisition PC. Data were transmitted every 10 minutes to Geoscience Australia. Acquisition timing control was provided by a dedicated Garmin GPS clock mounted on the variometer building.

Data losses at Macquarie Island in 2006 are identified in Table A.7.

Significant events

- 2006-01-16 ~22:39 baseline shift and increased noise on Narod. Noise continued throughout 17 Jan. Unknown cause.
 2006-01-30 Power failure approx 1100-1115 UT
 2006-02-07 installed new CheckTimeCorrections cron job -
- accidentally removed /tmp directory at MCQ about 05UT. Recreated it but with loss of log files etc.
- 2006-02-14 Commence real-time one-minute data delivery to IPS Radio and Space Services for MCQ,CNB,MAW,KDU,CTA
- 2006-02-23 Noise on all channels 13:15, 14:45, 16:30,
- 2006-02-24 Barry was in the mag-zone from approx 0250-0300UTC
- 2006-03-04 Variometer heater probably failed sometime in second half of the day
- 2006-03-18 System reboot
- 2006-04-03 Andrew Lewis arrived at MCQ, connected E820 at 9600 baud to QNX, Disconnect DOS/QNX4.

2006-04-04	Start using GSM90_5091720 #52453 as primary
	absolute PPM
2006-04-05	Install DMI suspended system (E0307/S0262), Assist Hiroko Kohta to install Japanese (SERC) MagDas system in variometer hut Install UPS battery box into variometer hut
2006-04-06	Jodi Wruck commenced as Observer-in-charge. Data contamination 00:00 - 02:30, 23:30-23:59
2006-04-13	First magnetic absolute obs from Jodi
2006-05-05	In Mag zone 01 - 01:30 UT to measure for non- magnetic steps for observations.
2006-05-16	Data contamination 22:50 - 23:30
2006-05-17	06:00 commence INTERMAGNET filtering of 1 minute real-time data delivery
2006-05-18	First observation with new non-magnetic steps installed in absolute hut
2006-07-05	00:00 commence delivery of 1-second RT data to IPS Radio and Space Services (switch off 1 minute delivery to IPS)
2006-07-12	00:10 heater re-installed into variometer hut after repair. Some data contamination
2006-07-13	to 07-21 Jodi away from station
2006-09-09	Jodi will be off station for next 9 days, no obs
2006-11-25	Jodi will be off station for radio repairs, no obs
2006-12-15	Observation made during large magnetic storm.
2006-12-20	Power circuit breaker tripped to UPS in Science Building. Narod and E820 PPM stopped 10:32UT Jodi resets and NAROD re-starts ~22:39 E820 does not reset.

2006-12-21 Jodi resets E820 and restarts GdapE820 ~01:00

Data distribution

Recipient	Status	Sent real time real time 2007
1-second values		
IPS Radio and Space Services	preliminary	real time
1-minute values		
INTERMAGNET	preliminary	real time
INTERMAGNET	definitive	2007
Monthly mean values		
Ørsted Satellite Project	preliminary	monthly

Table 7.4. Distribution of 2006 data.

Annual mean values

The annual mean values for Macquarie Island are set out in Table 7.5 and displayed with the secular variation in Figure 7.2.

Hourly mean values

Plots of the hourly mean values for Macquarie Island 2006 data are shown in Figure 7.3.

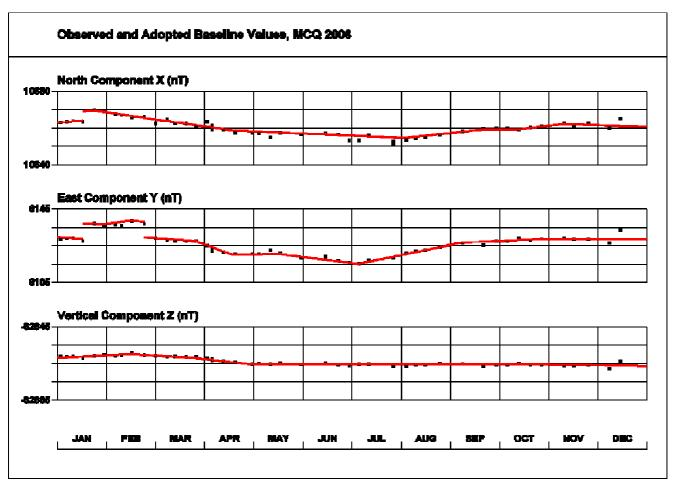


Figure 7.1. Macquarie Island baseline plots.

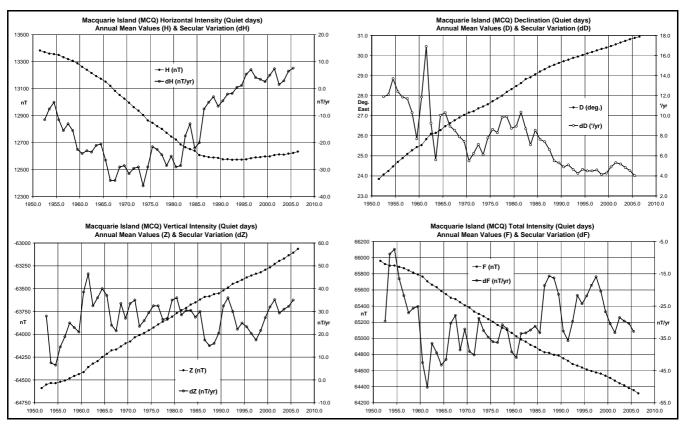
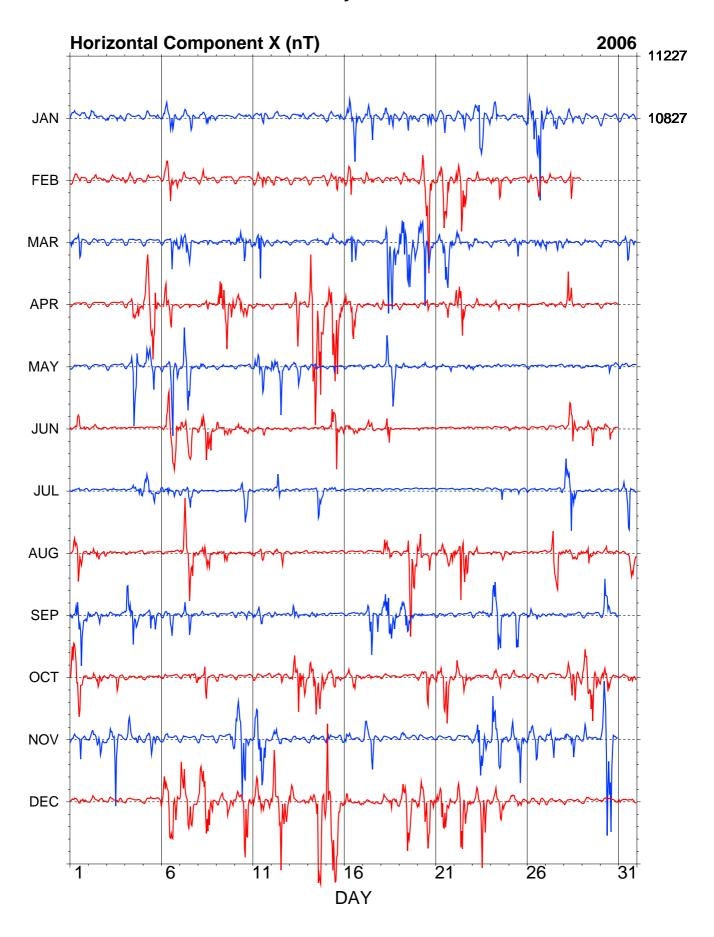


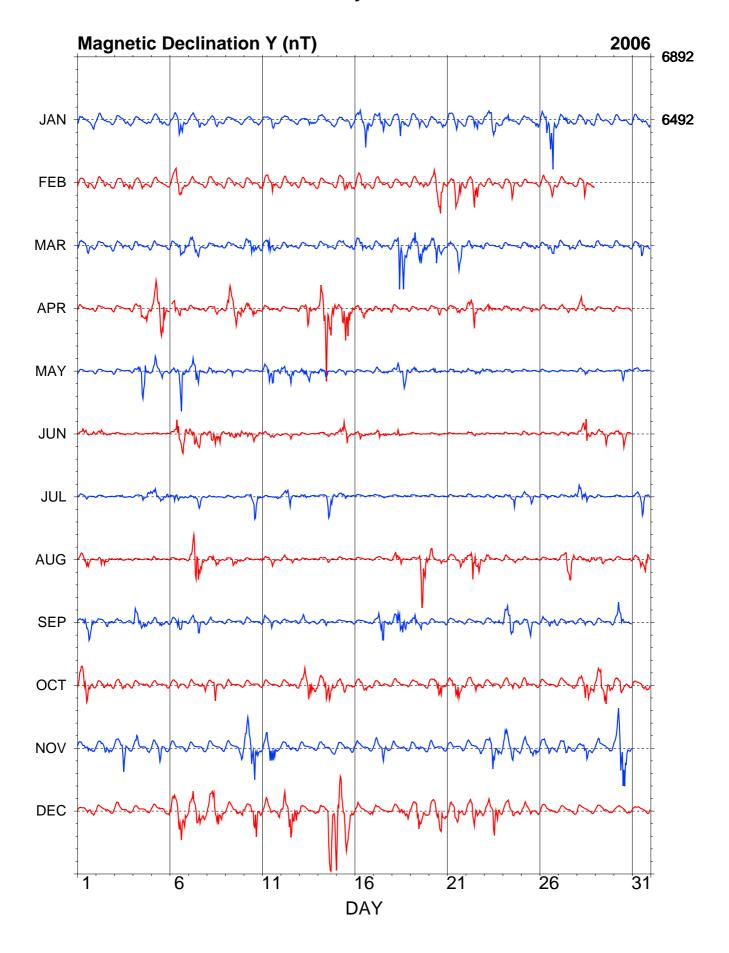
Figure 7.2. Annual mean values and secular variation for H, D, Z and F measured at Macquarie Island.

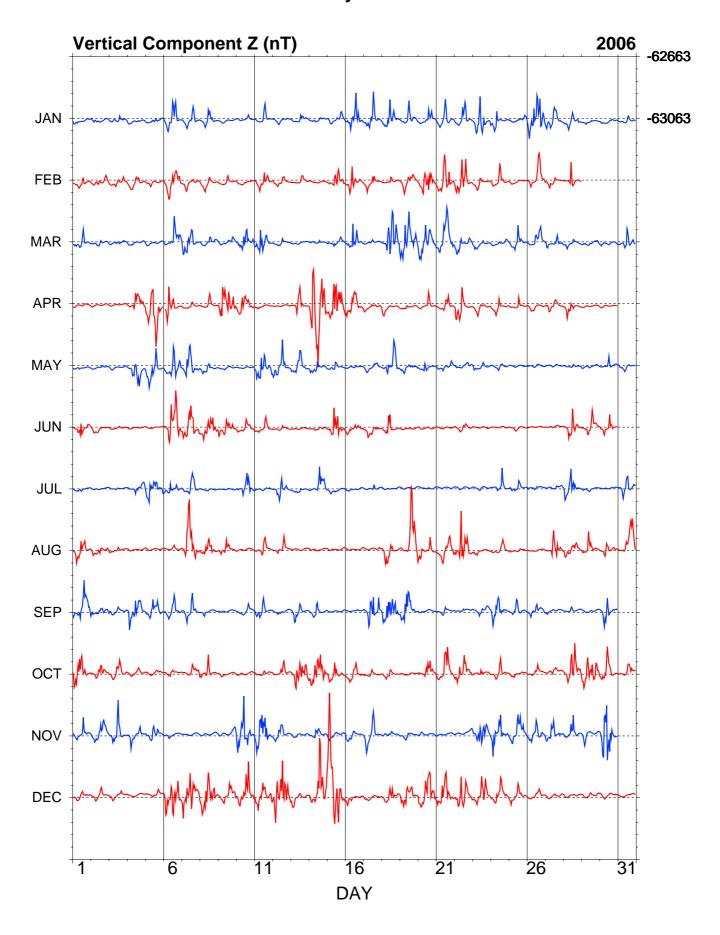
1991.5 A 29 47.7 78 48.9 1253.1 10881 62.37 64.482 64.481 XVZ 1992.5 A 29 57.2 -78 48.1 12558 10888 62.57 -64.49 64.681 XVZ 1995.5 A 30 06.6 -78 47.5 12559 10863 62.81 -64.04 46.63 AUC 1995.5 A 30 15.4 -78 45.9 12580 10887 63.53 -63.336 64.57 ARC 1995.5 A 30 21.6 -78 45.2 12586 10887 63.53 -63.336 64.57 ARC 1995.5 A 30 23.4 -78 45.0 12586 10887 64.32 64.204 ARC 1995.5 A 30 33.5 -78 42.7 120.61 10817 64.53 64.50 ARC 200.5 A 30 33.3	Year	Days	D (°) ')	(°	I ')	H (nT)	X (nT)	Y (nT)	Z (nT)	F (nT)	Elements
1992.5 A 29 53.1 -78 48.3 12557 10888 6227 -63459 64681 XTZ 1994.5 A 30 012.2 -78 48.1 12558 10880 6270 -63428 64639 ARC 1995.5 A 30 01.6 -78 46.4 12574 10870 6322 -63353 64573 ABC 1995.5 A 30 12.6 -78 45.8 12579 10887 6332 -63336 64573 ABC 1995.5 A 30 23.6 -78 45.0 12385 10847 6329 -63336 64573 ABC 2000.5 A 30 28.4 -78 44.0 12585 10817 6434 -6314 64340 ABC 2005.5 A 30 53.3 -78 42.1 12607 10819 6472 -6314 64352 ABC 2005.5 A	1991 5	А					. ,					XYZ
1994.5 A 29 57.2 -78 48.1 12558 10880 6270 -63428 64634 ABC 1995.5 A 30 0.6 -78 47.5 12559 10864 6300 -63376 646048 ABC 1995.5 A 30 15.4 -78 45.9 12580 10866 6339 -63320 64357 ABC 1995.5 A 30 23.6 -78 45.2 12586 10865 6437 -6322 64357 ABC 1995.5 A 30 23.6 -78 45.2 12586 10866 6437 -6322 64437 ABC 2001.5 A 30 33.4 -78 42.7 12607 10813 6443 -6314 ABC 2005 5.4 30 57.0 -78 40.2 10813 6443 -6314 64318 ABC 2005.5 A 30 57.0 -78 40.2<												
1994.5 A 30 00.2 -78 48.3 12549 1986.3 6.281 -63404 64.04 ABC 1995.5 A 30 11.0 -78 46.4 12574 10870 6322 -6335 64573 ABC 1995.5 A 30 12.0 -78 45.9 12580 10886 6337 -63320 64573 ABC 1995.5 A 30 23.6 -78 45.2 12586 10887 6337 -63320 64573 ABC 2001.5 A 30 32.6 -78 45.0 12285 10847 6382 -6332 64473 ABC 2005.5 A 30 35.7 -78 40.8 12625 10882 6493 -6314 64382 ABC 2065.5 A 30 57.0 -78 40.8 12625 10882 6493 -6506 6501 HDZ 1951.5 24 6												
1996.5 A 30 11.0 -78 46.4 12574 10870 6322 -6333 64573 ABC 1995.5 A 30 20.0 -78 45.8 12579 10857 6333 -64336 64577 ABC 2000.5 A 30 28.4 -78 45.2 12585 10846 6404 -63284 64497 ABC 2001.5 A 30 39.1 -78 45.3 12600 10840 6424 -63124 64442 ABC 2005.5 A 30 49.0 -78 42.1 12607 10823 6456 -64134 64380 ABC 2005.5 A 30 57.0 -78 40.8 12205 10823 64545 -64533 65901 HDZ 1951.5 24 04.6 -78 17.8 13333 12204 5486 -64533 65903 HDZ 1955.5 24 42.0	1994.5				-78						64634	
1997.5 A 30 15.4 -78 45.9 12580 10866 6339 -6336 64573 ABC 1998.5 A 30 23.6 -78 45.2 12586 10856 6367 -63294 64534 ABC 2001.5 A 30 33.5 -78 44.1 12595 10846 6444 -63234 64473 ABC 2002.5 A 30 91.78 44.3 12265 10819 64424 -63134 64446 ABC 2004.5 A 30 91.0 -78 42.7 12607 10819 6472 -63134 64416 ABC 2005.5 A 30 53.3 -78 42.1 12607 10819 6443 -64530 65901 HDZ 1951.5 23 0.8 78 17.6 13333 12045 5453 -64530 65901 HDZ 1952.5 24 42.0 -78	1995.5	А	30	06.6	-78	47.5	12559	10864	6300	-63376	64608	ABC
1998.5 A 30 20.0 -78 45.8 12579 10857 6353 6-6324 64557 ABC 2000.5 A 30 28.4 -78 45.0 12585 10847 6382 -63286 64577 ABC 2001.5 A 30 39.1 -78 44.1 12595 10846 6404 -63174 64442 ABC 2001.5 A 30 49.0 -78 42.1 12607 10813 6435 -63174 64442 ABC 2005.5 A 30 57.0 -78 40.8 12625 10828 6493 -65016 64315 ABC 2005.5 A 30 57.0 -78 40.8 12625 10828 6493 -65016 65910 HDZ 1951.5 24 42.6 -78 18.4 13336 12182 5453 -64530 65991 HDZ 1955.5 24 42.0	1996.5	А	30	11.0	-78	46.4		10870		-63353	64589	ABC
1999.5 A 30 23.6 -78 45.0 1258 10847 6382 6457 ABC 2001.5 A 30 33.5 -78 44.1 12955 10846 6404 -63231 64473 ABC 2002.5 A 30 34.6 -78 44.0 12585 10817 64133 -63134 64446 ABC 2004.5 A 30 44.6 -78 42.1 12607 10819 6412 -63134 64352 ABC 2005.5 A 30 53.3 -78 42.1 12607 10819 6417 -63104 64352 ABC 1951.5 23 50.8 -78 17.6 13383 12241 5411 -64530 65901 HDZ 1951.5 24 42.0 -78 18.8 13350 12120 5533 -64520 65870 HDZ 1955.5 24 42.0 -78 18.6												
2000.5 A 30 28.4 -78 45.0 12585 10847 6322 -6328 64477 ABC 2001.5 A 30 39.1 -78 43.5 12660 10840 6424 -63128 64473 ABC 2001.5 A 30 49.0 -78 42.7 12602 10823 6456 -63134 64441 ABC 2005.5 A 30 57.0 -78 42.1 12607 10813 6472 -63104 64380 ABC 2005.5 A 30 57.0 -78 40.8 12241 5411 -64530 65961 HDZ 1951.5 24 41.4 -78 18.4 13350 12122 5453 -64530 65901 HDZ 1955.5 24 42.4 -78 18.4 13330 12129 5573 -64320 65887 HDZ 1956.5 25 16.7 -78 12.0												
2001.5 A 30 31.5 -78 44.1 12995 10846 6404 -6313 64473 ABC 2002.5 A 30 44.6 -78 44.0 12885 10817 6433 -63134 64430 ABC 2005.5 A 30 53.3 -78 42.1 12607 10819 6472 -63144 64430 ABC 2005.5 A 30 53.3 -78 42.1 12607 10819 6472 -63144 64333 65901 HDZ 1951.5 23 50.8 -78 17.6 13383 12241 5411 -64533 65901 HDZ 1955.5 24 44.6 -78 18.2 13360 12182 5460 -6433 65903 HDZ 1955.5 24 53.2 -78 18.6 13330 12062 5649 -64320 65847 HDZ 1955.5 24 53.2 78												
2002.5 A 30 91.1 -78 42.5 12600 10840 6424 -63178 6442 ABC 2003.5 A 30 40.0 -78 42.7 12602 10823 6456 -63134 64380 ABC 2005.5 A 30 57.0 -78 40.8 12625 10828 6493 -63063 64315 ABC 1951.5 23 50.8 -78 17.6 13383 12208 5431 -64530 65920 HDZ 1952.5 24 04.2 -78 18.4 13360 12165 5333 64533 65901 HDZ 1955.5 24 42.0 -78 18.6 13350 12129 571 -64526 65877 HDZ 1955.5 24 42.0 -78 18.8 13319 12062 5649 -64445 65767 HDZ 1955.5 24 52.0 -78 20.1 13370												
2003.5 A 30 44.6 -78 44.0 1285 10817 6433 6417 64416 ABC 2006.5 A 30 53.3 -78 42.1 12607 10819 6472 -63104 64332 ABC 2005.5 A 30 57.0 -78 42.1 12607 108128 6493 -631063 64315 ABC 1951.5 24 04.2 -78 17.8 13360 12182 5484 -64533 65901 HDZ 1955.5 24 42.0 -78 18.6 13350 12129 5533 -64533 65903 HDZ 1955.5 24 32.2 -78 19.3 13333 12025 5641 -64434 65870 HDZ 1955.5 24 32.0 -78 19.9 13333 12005 5611 -64434 65870 HDZ 1967.5 25 16.6 -78 20.1 13367												
2004.5 A 30 49.0 -78 42.7 12607 10819 64476 -63104 64332 ABC 2006.5 A 30 57.0 -78 40.8 12625 10828 6493 -63063 64315 ABC 1951.5 23 50.8 -78 17.6 13383 12241 5441 -64580 65901 HIDZ 1952.5 24 04.2 -78 18.8 13360 12165 5533 64533 65901 HIDZ 1955.5 24 42.0 -78 18.6 13350 12109 5579 -64520 65870 HIDZ 1955.5 24 42.0 -78 19.8 13319 12062 5649 -64436 65870 HIDZ 1955.5 25 13.0 -78 20.1 13307 12033 5682 -64364 65792 HIDZ 1955.5 25 13.0 -78 22.0 13262												
2005.5 A 30 57.0 -78 42.1 12607 10819 6472 -63104 64315 ABC 1951.5 23 50.8 -78 17.6 13383 12241 5411 -64589 65961 HIDZ 1952.5 24 04.2 -78 17.8 13371 12208 5483 -64536 65901 HDZ 1955.5 24 04.2 -78 18.4 13350 12129 5579 -64520 65887 HDZ 1955.5 24 52.7 -78 19.3 13331 12095 5611 -64506 65813 HDZ 1957.5 25 16.6 -78 20.1 13307 12033 5682 -64436 65813 HDZ 1959.5 25 26.3 -78 20.9 13288 12000 5708 -64436 65707 HDZ 1960.5 26 0.6 -78 20.1 13240 11971 7												
2006.5 A 30 57.0 -78 40.8 12625 10828 6493 -63063 64315 ABC 1951.5 23 50.8 -78 17.6 13383 12241 5411 -64550 65920 HDZ 1953.5 24 14.6 -78 18.2 13360 12126 5533 -64535 65903 HDZ 1955.5 24 42.0 -78 18.6 13330 12126 5533 -64450 65870 HDZ 1957.5 25 0.57 -78 19.8 13307 12033 5682 -64442 65815 HDZ 1995.5 25 2.6 -78 20.0 13282 12006 5716 -64413 65765 HDZ 1996.5 25 50.0 -78 22.1 13204 11917 5769 -64350 65707 HDZ 1966.5 26 0.85 -78 24.2 13133 11424 58												
$\begin{array}{c c c c c c c c c c c c c c c c c c c $												
1925.5 24 04.2 -78 17.8 13371 12208 5453 -64533 65901 HDZ 1954.5 24 24.4 -78 18.4 13360 12182 5486 -64533 65901 HDZ 1955.5 24 42.0 -78 18.6 13350 12195 5611 -64520 65887 HDZ 1955.5 24 53.2 -78 19.8 13131 12095 5614 -64520 65815 HDZ 1958.5 25 0.6 -78 20.1 13282 11067 5716 -64436 65765 HDZ 1960.5 25 50.0 -78 22.5 13240 11849 5814 -64321 65645 HDZ 1961.5 26 08.5 -78 24.2 13193 11843 5813 -64249 65645 HDZ 1965.5 26 28.6 -78 25.5 13152 11773 5864 -6424 65864 HDZ 1965.5 26 46.5 -78 25		А										
1954.5 24 24. 7.8 18.4 13356 12156 5533 -64535 65903 HDZ 1955.5 24 53.2 -7.8 19.3 13333 12095 5511 -64506 65887 HDZ 1957.5 25 05.7 -7.8 19.8 13319 12062 5649 -64436 65843 HDZ 1959.5 25 26.3 -7.8 20.9 13228 12000 5708 -64436 65792 HDZ 1960.5 25 32.0 -7.8 22.5 13240 11971 5716 -64414 65763 HDZ 1961.5 26 05.8 -7.8 22.5 13240 11971 5769 -64359 65707 HDZ 1964.5 26 17.0 -7.8 24.7 13173 1184 5814 -64249 65586 HDZ 1965.5 26 37.6 -7.8 28.7 13026 11773 5864 -64175 65503 HDZ 1966.5 26 54.7 -7.8												
1955.5 24 42.0 -78 18.6 1330 12129 5579 -64520 65877 HDZ 1956.5 25 0.5 -78 19.8 1333 12095 5611 -64520 65873 HDZ 1958.5 25 16.6 -78 20.1 13307 12033 5682 -64436 65791 HDZ 1960.5 25 32.0 -78 22.0 13262 11967 5716 -64414 65765 HDZ 1961.5 25 50.0 -78 22.0 13242 11917 5716 -64432 65664 HDZ 1963.5 26 05.8 -78 23.3 13216 11843 5813 -64249 65586 HDZ 1965.5 26 17.0 -78 24.7 13174 11812 5834 -64166 65486 HDZ 1965.5 26 37.6 -78 29.7 13034 11681 5894 -64166 65486 HDZ 1966.5 26 37.6 -78 29.												
1956.5 24 53.2 -78 19.3 13333 12005 5611 -64506 66870 HDZ 1957.5 25 16.6 -78 20.1 13307 12033 5682 -64456 65815 HDZ 1959.5 25 26.3 -78 20.9 13288 12000 5708 -64436 65792 HDZ 1961.5 25 50.0 -78 22.0 13262 11967 5716 -644414 65766 HDZ 1962.5 26 05.8 -78 23.3 1216 11869 5814 -64329 65586 HDZ 1965.5 26 05.8 -78 24.2 13193 11843 5813 -64294 65586 HDZ 1966.5 26 37.6 -78 26.7 13121 11729 5864 -64124 65847 HDZ 1966.5 27 02.3 -78 30.311639 5908 -64166 65446 HDZ 1966.5 27 02.3 -78 32.1 12996												
1957.5 25 0.5.7 -7.8 19.8 13319 12062 5649 -64482 65843 HDZ 1958.5 25 16.6 -7.8 20.9 13288 12000 5708 -64436 65792 HDZ 1960.5 25 32.0 -7.8 22.0 13262 11917 5716 -64435 65792 HDZ 1963.5 26 05.8 -7.8 23.3 13216 11869 5814 -64321 65665 HDZ 1964.5 26 17.0 -7.8 25.5 13152 11773 5864 -64249 65536 HDZ 1965.5 26 37.6 -7.8 26.7 13121 1173 5884 -64175 65503 HDZ 1967.5 26 46.5 -7.8 28.5 13084 11681 5894 -64166 65486 HDZ 1969.5 27 02.3 -7.8 30.8 13026 11602 5921 -64069 65409 HDZ 1970.5 27 02.3 -7.8												
1958.5 25 16.6 -78 20.1 13307 12033 5682 -64436 65815 HDZ 1959.5 25 26.3 -78 20.9 13288 12000 5708 -64436 65792 HDZ 1961.5 25 50.0 -78 22.0 13262 11967 5716 -644359 65707 HDZ 1963.5 26 08.5 -78 23.1 11843 5813 -64294 65586 HDZ 1964.5 26 17.0 -78 24.7 13174 11812 5844 -64244 65586 HDZ 1965.5 26 28.6 -78 25.5 13152 1173 5864 -64124 65546 HDZ 1965.5 26 54.7 -78 29.7 13033 11639 5904 -64132 65447 HDZ 1969.5 27 0.23 -78 32.1 12966 11563 5932 -64078 <												
1959.5 25 26.3 -78 20.9 13288 12000 5776 -64414 65762 HDZ 1960.5 25 32.0 -78 22.5 13240 11917 5769 -64359 65707 HDZ 1962.5 26 05.8 -78 22.5 13240 11917 5769 -64359 65707 HDZ 1963.5 26 05.8 -78 22.5 13124 11849 5813 -64294 65634 HDZ 1965.5 26 17.0 -78 26.7 13121 11729 5881 -64176 65547 HDZ 1965.5 26 46.5 -78 28.7 13084 11681 5894 -64126 65447 HDZ 1967.5 27 02.3 -78 30.8 13026 11602 5921 -64078 65331 HDZ 1970.5 27 02.3 -78 33.1 12963 11553 5932 -64078 65313 HDZ 1971.5 27 27.6 -78												
$\begin{array}{rrrrrrrrrrrrrrrrrrrrrrrrrrrrrrrrrrrr$												
$\begin{array}{cccccccccccccccccccccccccccccccccccc$												
$\begin{array}{rrrrrrrrrrrrrrrrrrrrrrrrrrrrrrrrrrrr$												
$\begin{array}{rrrrrrrrrrrrrrrrrrrrrrrrrrrrrrrrrrrr$	1964.5		26	17.0	-78	24.7	13174	11812	5834	-64249	65586	HDZ
$\begin{array}{rrrrrrrrrrrrrrrrrrrrrrrrrrrrrrrrrrrr$	1965.5		26	28.6	-78	25.5			5864	-64214		HDZ
$\begin{array}{c c c c c c c c c c c c c c c c c c c $										-64175		
$\begin{array}{c c c c c c c c c c c c c c c c c c c $												
$\begin{array}{cccccccccccccccccccccccccccccccccccc$												
$\begin{array}{cccccccccccccccccccccccccccccccccccc$												
$\begin{array}{cccccccccccccccccccccccccccccccccccc$												
$\begin{array}{cccccccccccccccccccccccccccccccccccc$												
$\begin{array}{cccccccccccccccccccccccccccccccccccc$												
$\begin{array}{cccccccccccccccccccccccccccccccccccc$												
$\begin{array}{cccccccccccccccccccccccccccccccccccc$												
$\begin{array}{c ccccccccccccccccccccccccccccccccccc$												
$\begin{array}{cccccccccccccccccccccccccccccccccccc$												
$\begin{array}{c ccccccccccccccccccccccccccccccccccc$												
$\begin{array}{c ccccccccccccccccccccccccccccccccccc$												
$\begin{array}{c ccccccccccccccccccccccccccccccccccc$												
$\begin{array}{cccccccccccccccccccccccccccccccccccc$												
$\begin{array}{cccccccccccccccccccccccccccccccccccc$												
$\begin{array}{cccccccccccccccccccccccccccccccccccc$												
$\begin{array}{cccccccccccccccccccccccccccccccccccc$												
$\begin{array}{cccccccccccccccccccccccccccccccccccc$												
1988.52932.2-7847.812590109546207-6356064795XYZ1989.52937.8-7847.812587109416223-6355264786XYZ1990.52942.8-7848.012577109236234-6351964752XYZ1991.52947.6-7847.612578109156250-6348764721XYZ1992.52953.0-7847.512573109016264-6344764681XYZ1993.5Q2956.9-7847.212575108966277-6342764661ABC1994.5Q3001.5-7847.012574108876292-6340364637ABC1995.5Q3006.2-7846.512577108816308-6337764613ABC1995.5Q3010.5-7845.912585108796326-6335664594ABC1997.5Q3015.2-7845.412591108766344-6333664576ABC1998.5Q3019.7-7845.112593108706359-632164562ABC1999.5Q3023.5-7844.612598108676373-6329364535ABC	1986.5											
$\begin{array}{cccccccccccccccccccccccccccccccccccc$	1987.5		29	26.8	-78	47.8	12593	10966	6191	-63584	64819	XYZ
1990.52942.8-7848.012577109236234-6351964752XYZ1991.52947.6-7847.612578109156250-6348764721XYZ1992.52953.0-7847.512573109016264-6344764681XYZ1993.5Q2956.9-7847.212575108966277-6342764661ABC1994.5Q3001.5-7847.012574108876292-6340364637ABC1995.5Q3006.2-7846.512577108816308-6337764613ABC1996.5Q3010.5-7845.912585108796326-6335664594ABC1997.5Q3015.2-7845.412591108766344-6333664576ABC1998.5Q3019.7-7845.112593108706359-632164562ABC1999.5Q3023.5-7844.612598108676373-6329364535ABC							12590	10954			64795	
1991.52947.6-7847.612578109156250-6348764721XYZ1992.52953.0-7847.512573109016264-6344764681XYZ1993.5Q2956.9-7847.212575108966277-6342764661ABC1994.5Q3001.5-7847.012574108876292-6340364637ABC1995.5Q3006.2-7846.512577108816308-6337764613ABC1996.5Q3010.5-7845.912585108796326-6335664594ABC1997.5Q3015.2-7845.412591108766344-6333664576ABC1998.5Q3019.7-7845.112593108706359-632164562ABC1999.5Q3023.5-7844.612598108676373-6329364535ABC						47.8				-63552	64786	
1992.52953.0-7847.512573109016264-6344764681XYZ1993.5Q2956.9-7847.212575108966277-6342764661ABC1994.5Q3001.5-7847.012574108876292-6340364637ABC1995.5Q3006.2-7846.512577108816308-6337764613ABC1996.5Q3010.5-7845.912585108796326-6335664594ABC1997.5Q3015.2-7845.412591108766344-6333664576ABC1998.5Q3019.7-7845.112593108706359-632164562ABC1999.5Q3023.5-7844.612598108676373-6329364535ABC												
1993.5Q2956.9-7847.212575108966277-6342764661ABC1994.5Q3001.5-7847.012574108876292-6340364637ABC1995.5Q3006.2-7846.512577108816308-6337764613ABC1996.5Q3010.5-7845.912585108796326-6335664594ABC1997.5Q3015.2-7845.412591108766344-6333664576ABC1998.5Q3019.7-7845.112593108706359-632164562ABC1999.5Q3023.5-7844.612598108676373-6329364535ABC												
1994.5Q3001.5-7847.012574108876292-6340364637ABC1995.5Q3006.2-7846.512577108816308-6337764613ABC1996.5Q3010.5-7845.912585108796326-6335664594ABC1997.5Q3015.2-7845.412591108766344-6333664576ABC1998.5Q3019.7-7845.112593108706359-6322164562ABC1999.5Q3023.5-7844.612598108676373-6329364535ABC												
1994.5Q3001.5-7847.012574108876292-6340364637ABC1995.5Q3006.2-7846.512577108816308-6337764613ABC1996.5Q3010.5-7845.912585108796326-6335664594ABC1997.5Q3015.2-7845.412591108766344-6333664576ABC1998.5Q3019.7-7845.112593108706359-6322164562ABC1999.5Q3023.5-7844.612598108676373-6329364535ABC												
1996.5Q3010.5-7845.912585108796326-6335664594ABC1997.5Q3015.2-7845.412591108766344-6333664576ABC1998.5Q3019.7-7845.112593108706359-632164562ABC1999.5Q3023.5-7844.612598108676373-6329364535ABC		Q										
1997.5Q3015.2-7845.412591108766344-6333664576ABC1998.5Q3019.7-7845.112593108706359-632164562ABC1999.5Q3023.5-7844.612598108676373-6329364535ABC		Q										
1998.5Q3019.7-7845.112593108706359-6332164562ABC1999.5Q3023.5-7844.612598108676373-6329364535ABC												
1999.5 Q 30 23.5 -78 44.6 12598 10867 6373 -63293 64535 ABC		Q										
2000.5 Q 30 28.3 -78 44.3 12598 10858 6389 -63266 64509 ABC												
	2000.5	Q	30	28.3	-78	44.3	12598	10858	6389	-63266	64509	ABC

Q	30	33.3	-78	43.4	12608	10857	6409	-63229	64474	ABC
Q	30	38.9	-78	42.8	12613	10851	6429	-63196	64442	ABC
Q	30	43.7	-78	42.6	12611	10841	6444	-63170	64417	ABC
	30	48.5	-78	41.8	12619	10838	6463	-63134	64383	ABC
	30	52.7	-78	41.3	12624	10835	6479	-63106	64356	ABC
Q	30	56.6	-78	40.3	12634	10836	6496	-63064	64317	ABC
D	29	58.5	-78	50.0	12521	10846	6256	-63429	64654	ABC
D	30	03.3	-78	50.2	12514	10831	6267	-63408	64632	ABC
D	30	07.8	-78	49.4	12522	10830	6285	-63376	64601	ABC
D	30	11.9	-78	47.4	12556	10852	6316	-63350	64583	ABC
D	30	16.0	-78	47.3	12555	10843	6328	-63334	64566	ABC
D	30	21.0	-78	47.7	12543	10824	6338	-63320	64550	ABC
D	30	24.3	-78	46.4	12564	10836	6358	-63297	64532	ABC
D	30	29.0	-78	46.7	12554	10819	6368	-63273	64507	ABC
D	30	34.6	-78	46.0	12560	10813	6389	-63238	64473	ABC
D	30	40.0	-78	44.8	12574	10816	6413	-63198	64437	ABC
D	30	46.6	-78	46.8	12534	10769	6413	-63186	64418	ABC
D	30	50.2	-78	45.0	12559	10783	6437	-63136	64374	ABC
D	30	55.2	-78	44.3	12565	10779	6456	-63102	64341	ABC
D	30	58.1	-78	42.0	12601	10805	6484	-63059	64305	ABC
	Q Q Q Q Q Q D D D D D D D D D D D D D D	Q 30 Q 30 Q 30 Q 30 Q 30 D 29 D 30 D 30	$ \begin{array}{cccccccccccccccccccccccccccccccccccc$							

Table 7.5. Annual mean values calculated using the monthly mean values over **All** days, the 5 International **Quiet** days and the 5 International **Disturbed** days in each month. Plots of these data with secular variation in H, D, Z and F are shown in Figure 7.2.







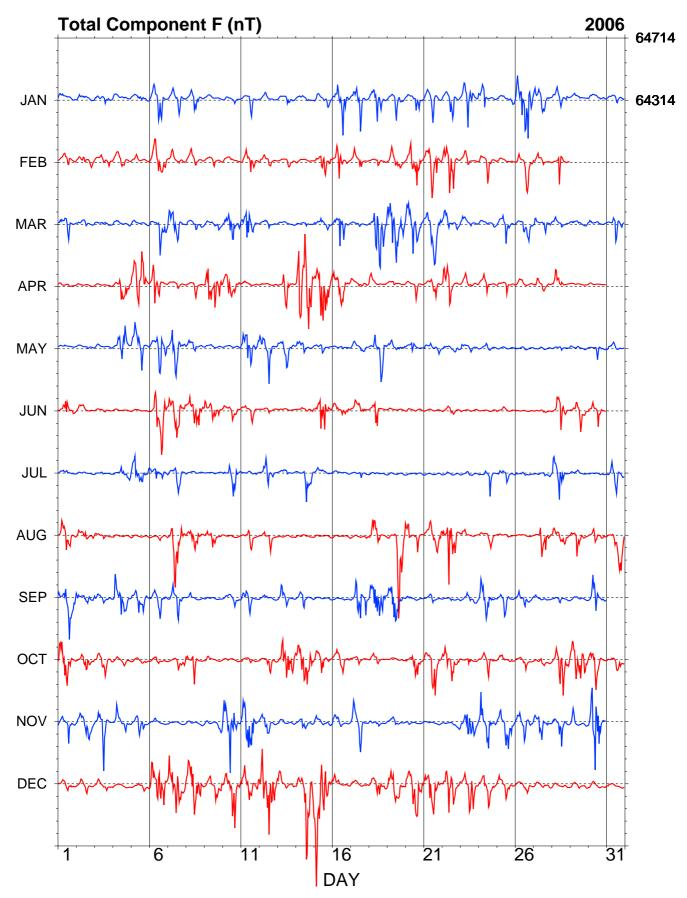


Figure 7.3. Hourly mean values in X, Y, Z and F measured at Macquarie Island.

8. Casey

Casey is situated 3880 km south of Perth and is the Australian Antarctic research station nearest to Australia. The magnetic Absolute Hut is about 120 m south of the tank house, the structure of the modern Casey Station nearest to it. The old Casey station, in use until the late 1980s, lies about 1 km to the northeast of the present Casey.

The crystalline rocks of Casey have unusually high concentrations of magnetic minerals producing high magnetic gradients in and around the Absolute Hut.

Regular magnetic observations have been made at Casey since 1975. A variation station operated from 1988 and from 1991 to 1998 it operated as a magnetic observatory although not to a high standard. Observatory standard absolute control commenced in 1999. A more detailed history of the Casey (and Wilkes) observatory is given in Hopgood (2001, 2002, 2004a, 2004b).

Variometers

The variometers used during 2006 are described in Table 8.2.

No usable magnetic-field data were obtained from Casey in 2006. During the year it became evident that a periodic signal of unknown origin was present in the total-field variations synthesized from the X, Y and Z data recorded by the ADAS system. This signal had approximately a 40 nT amplitude and 30-minute period. Absolute observations indicated it was not a natural field variation.

Further investigation is necessary to ascertain the source of the signal. The ADAS system is still operational at Casey. A new magnetic variometer installed in May 2007 provides an independent source of magnetic-field data. Analysis of the two datasets for the period in which they overlap may help to identify the problem with the ADAS data.

Absolute instruments

The principal absolute magnetometers used at Casey in 2006 are described in Table 8.3.

Baselines

No usable baselines were derived for Casey data in 2006.

Operations

Absolute observations were made periodically throughout the year however baselines were not meaningful due to the periodic signal of unknown origin in the variometer data.

Significant events

- 2006-01-15 Absolute hut was stripped of paint and sealed and painted to repair leaking roof
- 2006-02-16 Absolute Hut Fire: something to do with the heating caught fire and covered everything in the hut with soot, including the magnetometers. Observations deferred until investigation.
- 2006-03-26 AML completed difficult 24hr at CSY far too little time to complete necessary work. It was made difficult by bad weather and it was impossible to get shore-leave for any decent length of time, in fact lucky to get any at all.

Data losses

There is complete data loss for Casey in 2006.

Annual mean values

The annual mean values for Casey are set out in Table 8.4 and displayed with the secular variation in Figure 8.1.

IAGA code:	CSY		
Commenced operation:	1999		
Geographic latitude:	66° 17' S		
Geographic longitude:	110° 32' E		
Geomagnetic latitude:	-76.32°		
Geomagnetic longitude:	184.06°		
K 9 index lower limit:	N/A		
Principal pier:	Pier A		
Pier elevation (top):	40 m AMSL		
Principal reference mark:	Trig station G11		
Reference mark azimuth:	307° 41' 02"		
Reference mark distance:	464 m		
Observer:	T. Taylor		

Table 8.1. Key observatory data. Geographic coordinates are derived using the Geodetic Datum of Australia 1994 (GDA 94); geomagnetic coordinates are based on the IGRF 2005.0 model updated to 2006.5.

3-component variometer:	EDA FM105B
Serial number:	9004-1
Туре:	linear fluxgate
Orientation:	X, Y, Z
Acquisition interval:	10 s
Resolution:	0.2 nT
Data acquisition system:	ADAS
Communications:	ANARESAT

Table 8.2. Magnetic variometers.

DI fluxgate:	Elsec 810
Serial number:	2591
Theodolite:	Zeiss 020B
Serial number:	356514
Resolution:	0.1'
Period of use:	until 13 January
DI fluxgate:	DMI
Serial number:	DI0051
Theodolite:	Zeiss 020B
Serial number:	313888
Resolution:	0.1'
Period of use:	from 14 January
Total-field magnetometer:	Geometrics G816
Serial number:	766
Type:	Proton precession
Resolution:	0.01 nT
Period of use:	until 13 January
Total-field magnetometer:	GEM Systems GSM-90
Serial number:	4081416/42172
Type:	Overhauser effect
Resolution:	0.01 nT
Period of use:	from 14 January

Table 8.3. Absolute magnetometers.

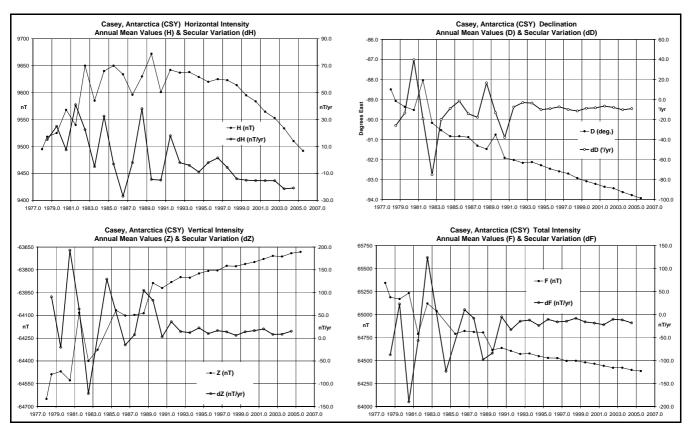


Figure 8.1. Annual mean values and secular variation for H, D, Z and F measured at Casey.

Year	Days		D		Ι	Н	Х	Y	Z	F	Elements
		(°	')	(°	')	(nT)	(nT)	(nT)	(nT)	(nT)	
1977.96	AB	-88	29.6	-81	38.7	9495	250	-9492	-64650	65344	DHZ
1978.5	AB	-89	4.3	-81	36.2	9518	154	-9516	-64488	65187	DHZ
1979.5	AB	-89	21.6	-81	35.7	9525	106	-9524	-64469	65169	DHZ
1980.5	AB	-89	31.5	-81	33.9	9568	79	-9568	-64528	65233	DHZ
1981.5	AB	-88	2.1	-81	32.0	9540	327	-9534	-64083	64789	DHZ
1982.5	AB	-90	10.0	-81	28.4	9650	-28	-9650	-64400	65120	DHZ
1983.5	AB	-90	32.0	-81	31.5	9585	-89	-9585	-64326	65037	DHZ
1984.5	AB	-90	50.0			9640	-140	-9639			DHZ
1985.5	AB	-90	50.0	-81	25.9	9650	-140	-9649	-64067	64790	DHZ
1986.5	AB	-90	52.9	-81	27.2	9634	-148	-9633	-64101	64821	DHZ
1987.5	AB	-91	18.6	-81	29.1	9596	-219	-9593	-64097	64811	DHZ
1988.5	AB	-91	28.4	-81	27.2	9630	-248	-9627	-64086	64805	DHZ
1989.5	AB	-90	45.5	-81	23.5	9672	-128	-9671	-63887	64615	DHZ
1990.5	AB	-91	55.0	-81	27.4	9601	-321	-9596	-63920	64637	DHZ
1991.5	ОМ	-92	1.2	-81	25.0	9642	-340	-9636	-63881	64605	XYZ
1992.5	QМ	-92	10.0	-81	25.0	9637	-364	-9630	-63848	64571	XYZ
1993.5	QМ	-92	7.3	-81	25.0	9638	-357	-9631	-63852	64576	XYZ
1994.5	QM	-92	17.1	-81	25.3	9629	-384	-9621	-63824	64547	XYZ
1995.5	QM	-92	27.5	-81	25.6	9620	-413	-9611	-63807	64528	XYZ
1996.5	QM	-92	35.4	-81	25.3	9625	-435	-9615	-63804	64526	XYZ
1997.5	QM	-92	42.1	-81	25.2	9623	-454	-9612	-63774	64496	XYZ
1998.5	Q	-92	55.4	-81	25.7	9614	-490	-9601	-63777	64497	XYZ
1999.5	Q	-93	4.9	-81	26.5	9595	-516	-9581	-63762	64480	XYZ
2000.5	Q	-93	12.9	-81	27.0	9584	-537	-9568	-63749	64465	XYZ
2000.5	Q	-93	21.6	-81	27.9	9564	-561	-9548	-63729	64443	XYZ
2001.5	Q	-93	26.1	-81	28.3	9553	-572	-9536	-63708	64421	XYZ
2002.5	Q	-93	37.5	-81	20.5	9534	-603	-9514	-63713	64422	XYZ
2003.5	Q	-93	46.5	-81	30.5	9510	-626	-9489	-63691	64397	XYZ
2004.5	Q	-93	55.7	-81	31.3	9492	-650	-9469	-63682	64385	XYZ
1998.5	А	-92	55.4	-81	25.7	9615	-490	-9602	-63785	64505	XYZ
1999.5	А	-93	4.8	-81	26.4	9599	-516	-9585	-63772	64490	XYZ
2000.5	А	-93	13.2	-81	27.0	9587	-538	-9571	-63759	64476	XYZ
2001.5	А	-93	21.6	-81	27.9	9566	-561	-9549	-63733	64447	XYZ
2002.5	А	-93	29.4	-81	28.4	9553	-582	-9535	-63719	64432	XYZ
2003.5	А	-93	39.5	-81	29.5	9535	-608	-9515	-63730	64440	XYZ
2004.5	А	-93	47.0	-81	30.4	9512	-628	-9491	-63701	64408	XYZ
2005.5	А	-93	56.5	-81	31.4	9492	-652	-9470	-63694	64397	XYZ
1998.5	D	-92	58.2	-81	25.8	9615	-498	-9601	-63805	64526	XYZ
1999.5	D	-93	10.7	-81	26.6	9599	-532	-9583	-63796	64514	XYZ
2000.5	D	-93	13.6	-81	27.0	9588	-539	-9572	-63771	64487	XYZ
2001.5	D	-93	19.4	-81	27.8	9570	-555	-9553	-63746	64460	XYZ
2002.5	D	-93	37.4	-81	28.8	9549	-603	-9529	-63747	64458	XYZ
2003.5	D	-93	47.4	-81	30.2	9525	-629	-9503	-63764	64472	XYZ
2004.5	D	-93	47.8	-81	30.5	9513	-630	-9491	-63719	64425	XYZ
2005.5	D	-93	57.2	-81	31.5	9494	-654	-9471	-63715	64419	XYZ

Table 8.4. Annual mean values. Until 1990 these were calculated using the monthly average values of regular absolute observations, denoted by AB. From 1991 they were gained using data from the AAD's fluxgate variometer that was calibrated through regular absolute observations. Until 1997 the means were calculated over the five quietest days at Mawson station, denoted QM. From 1998 monthly means were calculated over All days, the 5 International **Quiet** days and the 5 International **Disturbed** days in each month, denoted A, Q and D respectively. Plots of these data with secular variation in H, D, Z and F are shown in Figure 8.1.

9. Mawson

The magnetic observatory is part of the Mawson scientific research station in MacRobertson Land, Antarctica. The station is on the edge of Horseshoe Harbour and built on bare charnockite basement rock – there is no ice or soil cover. The magnetic observatory comprises:

- the Variometer House, and;
- the Absolute House;

and is situated in a magnetic quiet zone at East Bay on the southeast extremity of the station.

In 1955 the Mawson observatory commenced recording magnetic variations with a three-component analogue magnetograph. The observatory has continuously recorded the geomagnetic field at Mawson since that time. In December 1985 the magnetic observatory was converted to digital recording. It was accepted as an INTERMAGNET observatory at the start of 2006. It is operated by Geoscience Australia as part of the Australian National Antarctic Research Expeditions.

Variometers

The variometers used during 2006 are described in Table 9.2.

The Narod and total-field sensors were located within the sensor (western) room of the Variometer House. Two of the orthogonal sensors were horizontal and oriented so that they were each at an angle of 45° to the direction of the horizontal component of the magnetic field at the time of installation. The third sensor was aligned vertically. The Narod magnetometer produced eight samples per second that were (Gaussian) filtered and output as 1-second data (on the second). The Overhauser magnetometer was configured for 10-second sampling.

A 3-axis DMI suspended linear fluxgate magnetometer continuously monitored the variations from 20 May without the levelling mechanism released and from 9 June with the levelling mechanism released. The DMI sensor was located in the recording (eastern) room.

Two of the orthogonal sensors were horizontal and oriented so that they were each at an angle of 45° to the direction of the horizontal component of the magnetic field at the time of installation. The third sensor was aligned vertically.

The temperatures of the sensors and the electronics of both fluxgate magnetometers were monitored by in-built dual temperature systems.

Temperature within the sensor room was maintained close to 10° C by a fast-cycle heater and monitored by a Doric Trendicator digital thermometer with its sensor on a disused pier. The recorded variometer head and electronics temperatures were about $7.2\pm0.7^{\circ}$ C throughout the year ($7.6\pm0.6^{\circ}$ C in summer and $6.8\pm0.6^{\circ}$ C in winter, with a total range from 5.4° C to 8.5° C). The heater capacity was not sufficient to maintain 10° C in winter. During the months April to September inclusive, 5° C would have been a preferable standard temperature. There was greater shortperiod (period of about 1 week) temperature variation during winter.

The Variometer House also housed a GPS clock, a data acquisition computer, an Ethernet radio link and a standby power supply.

	1		
IAGA code:	MAW		
Commenced operation:	1955		
Geographic latitude:	67° 36' 14" S		
Geographic longitude:	62° 52' 45" Е		
Geomagnetic latitude:	-73.10°		
Geomagnetic longitude:	110.52°		
K 9 index lower limit:	1500 nT		
Principal pier:	Pier A		
Pier elevation (top):	12 m AMSL		
Principal reference mark:	BMR89/1		
Reference mark azimuth:	350° 36.9'		
Reference mark distance:	112 m		
Observers:	D. Taylor (2006)		
	I. McLean (2007)		

Table 9.1. Key observatory data. Geographic coordinates are derived using the Geodetic Datum of Australia 1994 (GDA 94); geomagnetic coordinates are based on the IGRF 2005.0 model updated to 2006.5.

3-component variometer:	Narod (Primary)
Serial number:	9004-1
Туре:	ring-core fluxgate
Orientation:	NW, NE, Z
Acquisition interval:	1 s
Resolution:	0.025 nT
3-component variometer:	DMI FGE (Secondary)
Serial number:	E0291/S0244
Туре:	suspended; linear fluxgate
Orientation:	NW, NE, Z
Acquisition interval:	1 s
Resolution:	0.3 nT
A/D converter:	ADAM 4017 module (±10V)
Period of use:	from 20 May
Total-field variometer:	GEM Systems GSM-90 (Primary)
Serial number:	4081417/42175
Туре:	Overhauser effect
Acquisition interval:	10 s
Resolution:	0.01 nT
Period of use:	until 1 December
Data acquisition system:	GDAP: PC-104 computer, QNX OS
Timing:	Garmin GPS16 clock
Communications:	ANARESAT

Table 9.2. Magnetic variometers.

The Narod variometer parameters changed when the DMI variometer was installed on 20 May. There was a change in the baselines indicated by absolute calibrations at the end of October and beginning of December. There were no absolute calibrations during November – this was a changeover period between observers and station re-supply. The F variometer was removed in mid-November to replace a damaged absolute F instrument. (The absolute sensor had apparently been dropped at some stage, possibly causing it to leak fluid slowly and, consequently, become increasingly erratic.) The concurrence of events made it difficult

to identify the cause of the change in baselines. However it is likely that some temperature effect changed the baselines of both the Narod and DMI variometers during the first week of November. See below. The baselines were accordingly assigned a drift during this period.

The DMI variometer parameters, judged by FCheck results, changed over a short period between 13-14 September. There was a change of about 1 nT in FCheck. Before that time FCheck had a 1 to 2-week periodic nature about 2 nT peak-to-peak. After that time it had an aperiodic nature of about 0.5 nT peak-to-peak. There was also a slow change in FCheck during the first week in November. The changes may have been caused by weather (external temperature) and the inability of the heating system to compensate for changing temperatures. The temperature gradients in the DMI installation may have changed as the sensor and electronics temperatures did not change in harmony.

Absolute instruments

The principal absolute magnetometers used at Mawson and their adopted corrections for 2006 are described in Table 9.3.

DI fluxgate:	DMI
Serial number:	D26035
Theodolite:	Zeiss 020B
Serial number:	311542
Resolution:	0.1'
D correction:	0.0'
I correction:	0.0'
Period of use:	until 21 July and from 1 December
DI fluxgate:	DMI
Serial number:	DI0022
Theodolite:	Zeiss 020B
Serial number:	353758
Resolution:	0.1'
D correction:	0.0'
I correction:	0.0'
Period of use:	from 28 July to 13 November
Total-field magnetometer:	GEM Systems GSM-90
Serial number:	3091315/91378
Type:	Overhauser effect
Resolution:	0.01 nT
Correction:	0.0 nT
Period of use:	until 13 November
Total-field magnetometer:	GEM Systems GSM-90
Serial number:	4081417/42175
Type:	Overhauser effect
Resolution:	0.01 nT
Correction:	0.0 nT
Period of use:	from 1 December
Total-field magnetometer:	Elsec 770 (backup)
Serial number:	210
Type:	Proton precession
Resolution:	1 nT
Correction:	undetermined
Period of use:	until 2 June

Table 9.3. Absolute magnetometers and their adopted corrections for 2006. Instrument corrections are applied in the sense Standard = Instrument + correction.

Theodolite 311542 became unserviceable after 21 July and was not used again until 1 December. The focus mechanism became jammed apparently due to operator error and was corrected by the new operator.

GSM-90 3091315 became unserviceable after 13 November, apparently due to a faulty sensor. The variometer GSM-90 4081417 with sensor 42175 was used as an absolute instrument from 1 December.

All absolute observations were performed on Pier A while the azimuth mark BMR89/1 was used as the declination reference.

Instrument corrections of zero have been adopted for all Mawson absolute instruments for 2006. At the 2006 mean magnetic field values at Mawson these D, I, and F corrections translate to corrections of:

 $\Delta X = 0.0 \text{ nT}$ $\Delta Y = 0.0 \text{ nT}$ $\Delta Z = 0.0 \text{ nT}$

These corrections have been applied to all Mawson 2006 final data.

Baselines

There were many problems with baselines during 2006. Noting that there have been fewer problems in 2007, it seems that the cause may have been insufficient operator training. Many absolute observations were rejected.

Of the remainder of the observations, the standard deviations between the adopted variometer model and data, and the absolute observations, were:

	σ		σ
Х	2.7 nT	D	32"
Y	1.9 nT	Ι	6"
Ζ	0.8 nT	F	0.8 nT

Observed and adopted baseline values in X, Y and Z are shown in Figure 9.1.

Operations

The 2006 Mawson observers were jointly employed by Geoscience Australia and the Australian Antarctic Division. They were members of the Australian National Antarctic Research Expedition. Mawson personnel change over each summer with varying periods of overlap.

The observers were responsible for the continuous operation of the observatory and performed equipment maintenance and installation as required. In 2006 the observers performed absolute observations weekly and forwarded them by e-mail to Geoscience Australia. During the observations the variometer system was also checked. All data processing was performed at Geoscience Australia.

During 2006 data were recorded on a QNX6 acquisition computer which was directly connected to the station's radio network hub. Data were retrieved to Geoscience Australia using rsync over ssh at least every 10 minutes.

Real-time data were processed automatically at Geoscience Australia then distributed, usually within a 2 to 15-minute delay. The QNX6 acquisition computer used a GPS clock (both pulseper-second and absolute-time-code) to set the system time. The clock was checked from Geoscience Australia occasionally to ensure it was working. If not, it was reset remotely or, if necessary, the computer was re-booted.

During 2006, adjustments to the acquisition timing exceeded 10 ms on the following occasions:

2006-02-20	05:44:04	+197ms	GPS program failed
2006-06-30	01:31:31	+585ms	System restart

2006-07-03	03:28:41	+386ms	System restart
2006-08-14	23:26:24	+115ms	GPS program failed
2006-10-09	01:11:12	-17ms	GPS program failed

The recorder room also housed an uninterruptible power supply for power back-up.

In earlier years (particularly 2000) considerable effort was made to isolate the variometer system from static electricity sparks originating from the very dry blown snow during the severe blizzards that are common at Mawson. The sparks occasionally halted the acquisition computer. This effort seems to have improved the situation, but there were still data losses during blizzards in following years. However, there were no losses attributed to blizzards in 2006.

Daily data plots were examined at Geoscience Australia for possible problems, which were usually rectified quickly by the local observer. The final data for the year were reduced and analysed by Geoscience Australia staff.

An application for MAW to be accepted as an INTERMAGNET observatory was lodged in August 2005. Real-time transmission of MAW data to INTERMAGNET began on 24 November 2005. An INTERMAGNET certificate was received on 18 January 2006. The INTERMAGNET-filter was applied to real-time data from 17 May 2006. FINAL INTERMAGNET 1-minute data for 2006 has the INTERMAGNET-filter applied to 1-second data.

Data losses at Mawson in 2006 are identified in Table A.9.

Some vector data were recovered from filtered 1 s backup variometer data in June (404 minutes), July (1644 minutes) and September (13 minutes).

Some data were included that did not fully meet the INTERMAGNET filtering requirements in April (15th 46 minutes, 17th 2 minutes, 19th 6 minutes), June (30th 2 minutes), July (3rd 3 minutes, 8th 108 minutes, 9th 3 minutes), September (13th 16 minutes) and November (26th 2 minutes).

Significant events

- 2006-01-18 Received INTERMAGNET CERTIFICATE for MAW
- 2006-01-31 20:00 GPS clock failed
- 2006-02-03 03:07 Restart GPS clock, 8 ms correction
- 2006-02-17 20:00 GPS clock failed
- 2006-02-20 05:44 Restart GPS clock, +197 ms correction
- 2006-03-11 NGL variometer stalled, GSM90 variometer data still being recorded;
- 2006-03-13 00:02 Reset NGL variometer (qtalk ^C)
- 2006-03-22 NGL variometer stalled ~12:30. Modified NGL driver to lengthen timeout. Restart new driver ~22:40. Then OK. NGL may have been disconnected when DOS computer was removed triggering an infinite reset loop caused by faulty software timeout parameter.
- 2006-04-20 03:00 GPS clock failed
- 2006-04-21 01:39 Restart GPS clock, +3 ms correction
- 2006-05-17 Connected the DMI fluxgate variometer. Initially not set up properly. Commence INTERMAGNET filtering of 1 m real-time INTERMAGNET data.
- 2006-05-18 ~23:00 DMI recording recommenced.
- 2006-05-19 ~08:00 Apparent adjustments to DMI offsets. Noted change in FCheck.
- 2006-05-24 Photos being taken in variometer building.

2006-06-09	Raised the self-levelling mechanism of the DMI
	sensor before absolute observations (after realising
	from photos that the screws had been turned the
	wrong way and removed rather than raising the self-
	levelling mechanism during initial installation.)

- 2006-06-29 NGL not operating correctly. Sparse data only.
- 2006-06-30 Restart the NGL driver at 01:14. QNX Shutdown at 01:27. NGL did not recover.
- 2006-07-03 Restart NGL driver and reset NGL ~01:40. NGL did not recover.~03:30 Power off/on NGL. NGL then OK.
- 2006-07-05 Commence delivery of 1-second real-time data to IPS. Also switch off 1-minute data delivery to IPS.
- 2006-07-08 ~16:17 No data received from DMI variometer.
- 2006-07-09 ~23:30 Stop ADAM A/D driver (to DMI variometer) and check using qtalk that ADAM was ok. Restart ADAM driver at 23:37. OK now.
- 2006-07-21 Decided theodolite 311542 (used with DIM D26035) was unserviceable, and began using 353758(still with D26035).
- 2006-07-28 Began using DI0022 with theodolite 353758.
- 2006-09-05 Terry Smith sending 11 batteries to MAW (9-11 for UPS, any spares for absolute battery box). Two variometer battery boxes should be ok for another year.
- 2006-09-13 ADAM data (from DMI variometer) failed. Restart ADAM driver. Then OK.Also some NGL data gaps, strange GPS clockbehaviour? no known reason.
- 2006-09-14 ADAM stopped again. Restart driver then OK.
- 2006-09-26 GPS clock failed. Restart ~16:35.
- 2006-10-07 20:50 GPS clock failed.
- 2006-10-09 Restart GPS clock program ~01:10, -17ms correction.
- 2006-11 Mid-Nov The 2006 observer (DT) handed over responsibility for absolute observations and the observatory to the 2007 observer (IM). REVERT TO ORIGINAL DIM.
- 2006-12-01 Confirm Absolute GSM90 failed. Disconnected variometer GSM90 to use as Absolute instrument. Found that the focusing adjustment of the main telescope of 311542 had been jammed. Resumed using D26035/311542 as primary absolute instrument
- 2006-12-19 ~00:20 GPS clock failed.

2006-12-20 Restart GPS clock program ~02:10. -4 ms correction.

Data distribution

Recipient	Status	Sent	
1-second values			
IPS Radio and Space Services	preliminary	real time	
1-minute values			
INTERMAGNET	preliminary	real time	
INTERMAGNET	definitive	2007	
Monthly mean values			
Ørsted Satellite Project	preliminary	monthly	
Table 9.4. Distribution of 2006 data.			

Annual mean values

The annual mean values for Mawson are set out in Table 9.5 and displayed with the secular variation in Figure 9.2.

Hourly mean values

Plots of the hourly mean values for Mawson 2006 data are shown in Figure 9.3.

K indices

Table 9.6 shows Mawson K indices for 2006. They have been derived using a computer-assisted method developed at Geoscience Australia and based on the IAGA-accepted LRNS algorithm.

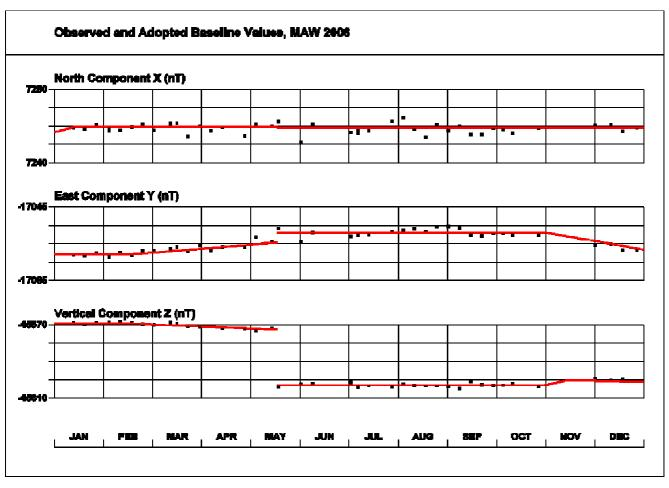


Figure 9.1. Mawson baseline plots.

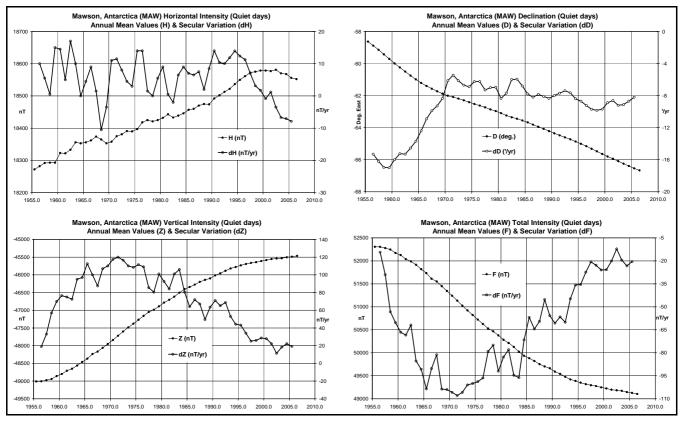


Figure 9.2. Annual mean values and secular variation for H, D, Z and F measured at Mawson.

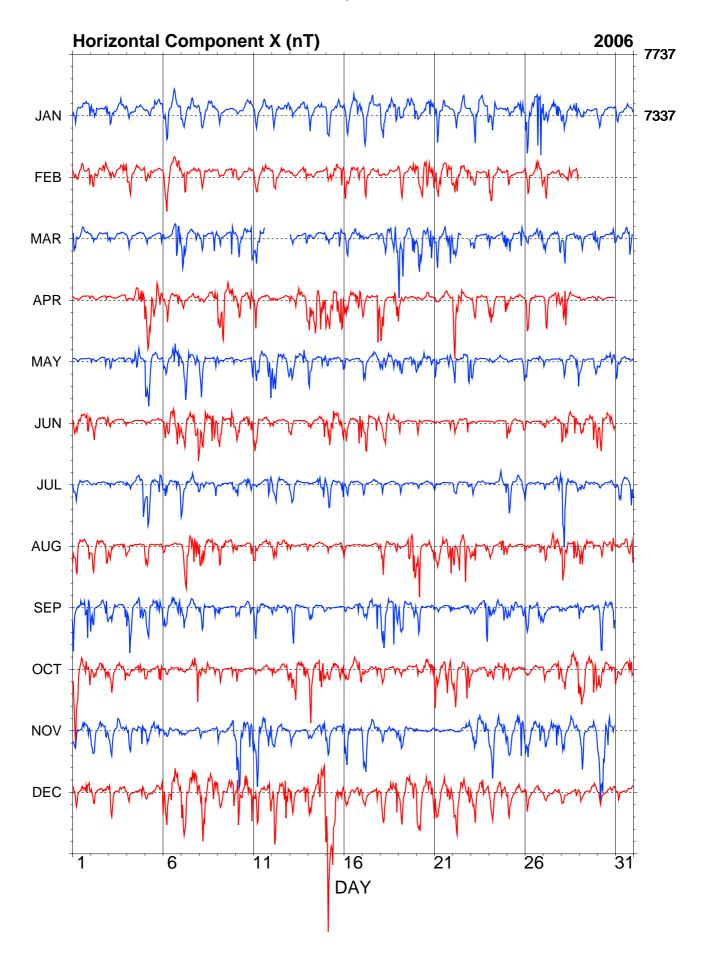
Var Digs D I H X L L F Delements 19555 -58 88 31 -69 31 18272 9410 -1602 -2000 2320 DHZ 19555 -59 256 -69 30.3 18293 9395 -17750 -49940 52270 DHZ 19955 -59 256 -69 252 18333 9027 -15766 -48800 52172 DHZ 19615 -60 16 -69 25.1 18333 9027 -15966 -48800 52172 DHZ 19655 -60 30.1 -69 21.1 18333 8001 -16180 -48400 51191 DHZ 19655 -61 12.6 -69 13.1 18356 8989 -16187 -48338 51124 DHZ 19655 -61 12.6 -69 13.1 18356 4650 15140 DHZ <tr< th=""><th>17</th><th></th><th></th><th>D.</th><th></th><th></th><th></th><th>37</th><th>¥7</th><th>7</th><th></th><th></th></tr<>	17			D.				37	¥7	7		
1955.5 -58 38.1 -69 33.3 18272 9510 -15602 -490012 52305 DHZ 1955.5 -59 08.7 -69 31.1 18292 9381 -15703 -48974 52277 DHZ 1955.5 -59 25.6 -69 30.3 18293 9227 -15706 -48860 52127 DHZ 1960.5 -59 56.6 -69 28.5 18293 9227 -15867 -48860 52127 DHZ 1961.5 -60 14.6 69 23.1 18332 9024 -1596 -46805 51990 DHZ 1964.5 -60 12.6 -69 15.4 18333 8080 -16087 -48460 51199 DHZ 1965.5 -61 24.0 -69 09.6 18362 8790 -16127 -47346 5133 DHZ 1966.5 -61 32.0 -60 13.1 18356 8698 -16187 -17954 51346 DHZ 1967.5 -61 24.0 -64<	Year	Days	(°	D ')	(°	I ')	H (nT)	X (nT)	Y (nT)	Z (nT)	F (nT)	Elements
1956.5 -58 53.2 -69 32.5 18282 9447 -1562 49006 52279 DHZ 1957.5 -59 05.6 -69 30.3 18293 9305 -15730 48840 52279 DHZ 1960.5 -59 42.6 -69 22.5 18323 9163 -15806 48800 52172 DHZ 1961.5 -60 14.6 -60 22.1 18333 9027 -15966 48605 511915 DHZ 1965.5 -60 30.1 -69 21.1 18333 8007 -16164 4502 511915 DHZ 1964.5 -60 34.8 -69 17.4 18358 8000 -16104 47845 511915 DHZ 1965.5 -61 34.8 -69 03.4 18353 8649 -16175 -48160 51449 DHZ 1970.5 -62 05.3 -68 6.4 18375 8602 -1620	1955.5								. ,	. ,		DHZ
1957.5 -59 08.7 -60 31.1 18292 981 -15713 -48974 52247 DHZ 1958.5 -59 42.6 -69 28.5 18293 9205 -15750 -48800 52127 DHZ 1961.5 -60 14.6 -69 23.1 18332 9004 -15966 -48.505 51909 DHZ 1962.5 -60 31.0 -69 21.1 18333 9007 -15956 -48.60 5119 DHZ 1963.5 -60 45.2 -69 17.6 18356 8908 -16050 +48.60 5119 DHZ 1965.5 -61 12.6 -69 13.1 18336 8490 -16122 +4235 51612 DHZ 1965.5 -61 24.0 -69 0.4 18358 8616 -16127 +4235 51612 DHZ 1975.5 -46 13.4 -68 4377 15335 DHZ 144.68										-49006		
$\begin{array}{rrrrrrrrrrrrrrrrrrrrrrrrrrrrrrrrrrrr$									-15703			
1966.5 -59 59.6 -60 25.2 18323 916.3 -15867 -48800 52127 DHZ 196.5.5 -60 30.1 -69 21.1 18333 9027 -15956 -48502 51919 DHZ 196.5.5 -60 52.2 -69 15.4 18355 8901 -160150 -48502 51914 DHZ 1965.5 -61 12.6 -69 15.4 18355 8698 -16175 -48068 51734 DHZ 1966.5 -61 44.4 -69 05.2 18365 8698 -16175 -48060 DHZ 18348 No 16187 -49164 DHZ DHZ 18335 8616 -16121 -47194 S1241 DHZ 1972.5 -62 10.4 483 8516 -16237 -47195 S1241 DHZ 1972.5 -62 14.4 -68 51.1 18348 84616 -16237 -47195 S1241 DHZ 1972.5	1958.5		-59	25.6	-69	30.3	18293	9305	-15750	-48940	52247	DHZ
1961.5 -60 14.6 -69 23.1 18322 9094 -15966 -48503 50199 DHZ 1962.5 -60 45.2 -69 17.6 18356 8968 -16016 -48502 51915 DHZ 1965.5 -61 12.6 -69 13.1 18336 8840 -160187 -48325 51612 DHZ 1965.5 -61 34.4 -69 0.52 18374 8747 -16159 -48168 51533 DHZ 1965.5 -61 3.4 -69 0.52 18336 8649 -16127 -47840 51244 DHZ 1970.5 -62 0.5 -69 0.4 18335 8649 -16127 -47840 51245 DHZ 1972.5 -62 17.6 -68 49.7 18391 8551 -16232 -47800 51026 DHZ 1975.5 -62 37.3 -68 40.0 18448 8470 -16322 </td <td>1959.5</td> <td></td> <td>-59</td> <td>42.6</td> <td>-69</td> <td>28.5</td> <td>18293</td> <td>9227</td> <td>-15796</td> <td>-48860</td> <td>52172</td> <td>DHZ</td>	1959.5		-59	42.6	-69	28.5	18293	9227	-15796	-48860	52172	DHZ
$ 1962.5 \qquad -60 30.1 \qquad -69 21.1 \qquad 1833 90.27 \qquad -15966 -48562 \qquad 51990 \qquad DHZ \\ 1964.5 \qquad -60 59.2 \qquad -69 15.4 \qquad 18353 8901 \qquad -16050 -48562 51915 \qquad DHZ \\ 1965.5 \qquad -61 12.6 \qquad -69 15.4 \qquad 18353 8901 \qquad -16087 -48562 51915 \qquad DHZ \\ 1965.5 \qquad -61 24.0 \qquad -69 09.6 \qquad 18362 8790 \qquad -16122 -48368 51734 \qquad DHZ \\ 1967.5 \qquad -61 43.4 \qquad -69 07.2 \qquad 18376 8790 \qquad -16122 -48368 51553 \qquad DHZ \\ 1968.5 \qquad -61 43.8 -69 05.2 18365 8698 -16175 -48168 51553 \qquad DHZ \\ 1969.5 -61 53.0 -69 00.4 18358 8616 -16210 -47840 51241 \qquad DHZ \\ 1970.5 \qquad -62 00.5 -69 00.4 18378 8616 -16210 -47840 51026 \qquad DHZ \\ 1977.5 -62 11.4 -68 53.1 18381 8575 -16258 -47600 5026 DHZ \\ 1977.5 -62 21.4 -68 47.2 18390 8516 -16282 -4786 59023 DHZ \\ 1977.5 -62 21.4 -68 40.0 18418 8470 -16355 -47157 50026 DHZ \\ 1977.5 -62 21.4 -68 40.0 18418 8470 -16355 -47157 50026 DHZ \\ 1977.5 -62 21.9 -68 35.5 18421 8402 -16373 -46890 50384 DHZ \\ 1978.5 -62 51.9 -68 35.9 18422 8402 -16477 -4689 50384 DHZ \\ 1978.5 -63 05.8 -68 29.8 18432 8340 -16477 -46795 50216 DHZ \\ 1978.5 -63 05.8 -68 29.8 18432 8340 -16477 -46795 50218 DHZ \\ 1988.5 -63 01.6 -68 29.3 18443 8267 -16412 -46890 50380 DHZ \\ 1988.5 -63 01.2 -68 19.3 18446 8216 -16417 -46746 49936 DHZ \\ 1988.5 -63 01.2 -68 15.1 18460 8147 -16655 -46276 49274 DHZ \\ 1988.5 -63 01.2 -68 15.1 18460 8147 -16655 -46276 50215 DHZ \\ 1988.5 -63 01.2 -68 15.1 18460 8147 -16454 -4634 49882 XYZ \\ 1988.5 -64 04.4 -68 01.7 18475 8178 -16184 -4634 49882 XYZ \\ 1988.5 -64 04.4 -68 03.7 18476 8177 -16970 -46194 49763 XYZ \\ 1988.5 -64 04.4 -68 05.7 18476 8177 -16670 -46194 49763 XYZ \\ 1995.5 A -64 21.8 -66 01.7 18477 8183 -16764 -45340 499$	1960.5		-59	59.6	-69	25.2	18323	9163	-15867	-48800	52127	DHZ
1961.5 -60 45.2 -60 17.6 18356 8908 -16016 -48562 51915 DHIZ 1965.5 -61 12.6 -69 13.1 18356 8840 -16087 -48308 51734 DHIZ 1965.5 -61 13.4 -69 07.2 18374 8747 -16159 -48128 51533 DHIZ 1965.5 -61 53.0 -69 03.4 18353 8649 -16187 -47840 51246 DHIZ 1970.5 -62 05.3 -68 56.4 18375 8602 -16237 -47840 51135 DHIZ 1973.5 -62 17.6 -68 49.7 18391 8551 -16232 -47860 50023 DHIZ 1975.5 -62 31.4 -68 49.7 18390 8516 -16232 -4780 50330 DHIZ 1975.5 -62 37.3 -68 49.0 18425 8442	1961.5		-60	14.6	-69	23.1	18322	9094	-15906	-48707	52039	DHZ
1964.5 -60 59.2 -60 15.4 18353 8901 -1.0650 -48368 517.4 DHZ 1965.5 -61 24.0 -69 09.6 18362 8790 -16122 -48235 51612 DHZ 1966.5 -61 43.4 -69 05.2 18365 8640 -16127 -48266 51449 DHZ 1969.5 -61 43.8 -69 05.2 18365 8649 -16137 -47719 S113.5 DHZ 1970.5 -62 00.5 -68 65.4 18375 8616 -16210 -47746 5026 DHZ 1977.5 -62 11.4 -68 53.1 18331 8516 -16229 -47736 50624 DHZ 1977.5 -62 47.3 -68 40.0 18418 8470 -16355 -47157 50626 DHZ 1977.5 -62 57.9 -68 35.5 18421 8402 -1637	1962.5		-60	30.1	-69	21.1	18333	9027	-15956	-48650	51990	DHZ
1965.5 -61 12.6 -69 13.1 18366 8840 -16087 -48235 51612 DHZ 1967.5 -61 34.4 -69 07.2 18374 8747 -16159 -48165 5153 DHZ 1969.5 -61 53.0 -69 03.4 18353 8649 -16177 -47840 51241 DHZ 1970.5 -62 00.5 -69 00.4 18358 8616 -16210 -47840 51241 DHZ 1971.5 -62 01.4 -68 53.1 18338 8575 -16237 -47180 50023 DHZ 1973.5 -62 31.4 -68 47.2 18390 8515 -16232 -47480 50023 DHZ 1975.5 -62 31.4 -68 40.0 18397 8488 -16327 -47180 50024 DHZ 1975.5 -62 57.9 -68 35.5 18422 8442 -16337 -4668 50040 DHZ 1975.5 -62 57.9 -68<	1963.5		-60	45.2	-69				-16016			DHZ
1966.5 -61 24.0 -69 09.6 18362 8790 -16122 -48.168 5153 DHZ 1968.5 -61 43.8 -69 05.2 18365 8698 -16175 -48060 51449 DHZ 1969.5 -61 43.8 -69 05.4 18333 8640 -16137 -47719 51135 DHZ 1970.5 -62 00.5 -68 56.4 18337 860.6 -16237 -47719 51135 DHZ 1973.5 -62 11.4 -68 53.1 18381 8575 -16237 -47268 50923 DHZ 1975.5 -62 37.3 -64 40.7 18390 8816 -16239 -47268 50923 DHZ 1975.5 -62 37.3 -64 40.0 18418 8470 -16355 -47279 50723 DHZ 1975.5 -62 51.9 -68 35.5 18421 8402 -1637			-60									
1967.5 -61 34.4 -60 07.2 18374 8747 -16159 -48166 \$1553 DIIZ 1969.5 -61 53.0 -60 05.4 18353 8649 -16187 -47540 \$1244 DHZ 1970.5 -62 05.3 -68 56.4 18378 8616 -16210 -47540 \$1214 DHZ 1971.5 -62 05.3 -68 53.1 18378 8616 -16229 -47380 50623 DHZ 1972.5 -62 17.6 -68 49.7 18391 8551 -16282 -47386 50623 DHZ 1975.5 -62 37.3 -68 40.0 18418 8470 -16335 -47157 50626 DHZ 1975.5 -62 51.9 -68 35.5 18421 8402 -16337 -4688 50468 DHZ 1975.5 -62 51.9 -68 35.5 18421 8430 -16437 46705 50215 DHZ 1975.5 -62 51.9 -64												
1968.5 -61 43.8 -60 05.2 18365 8698 -16175 -4806 51449 DHZ 1970.5 -62 00.5 -69 00.4 18338 8616 -16137 -47794 51146 DHZ 1971.5 -62 01.3 -68 56.4 18375 8602 -16237 -47719 51135 DHZ 1973.5 -62 11.4 -68 53.1 18381 8515 -16232 -47486 50023 DHZ 1975.5 -62 37.3 -68 40.0 18418 8470 -16355 -47175 50626 DHZ 1975.5 -62 51.9 -68 35.5 18421 8430 -16437 -46986 50148 DHZ 1975.5 -62 51.9 -68 32.9 18425 8430 -16437 -46986 50148 DHZ 1975.5 -63 05.8 -68 22.8 18432 8305 -164457												
1969.5 -61 53.0 -69 03.4 18358 8649 -16187 -47340 51241 DHZ 1971.5 -62 05.3 -68 56.4 18358 8602 -16377 -47719 51135 DHZ 1973.5 -62 11.4 -68 53.1 18381 8551 -16282 -47486 50023 DHZ 1974.5 -62 31.4 -68 44.0 18390 8516 -16322 -47269 50023 DHZ 1975.5 -62 37.3 -68 40.0 18418 8470 -16325 -47157 50026 DHZ 1977.5 -62 51.9 -68 35.5 18421 8402 -16373 -47031 5030 DHZ 1978.5 -62 51.9 -68 35.5 18421 8402 -16477 -46016 50380 DHZ 1978.5 -63 21.2 -68 25.5 18433 8267 -16475 46616 50128 DHZ 1981.5 -63 31.1 -64<												
$ 1972.5 \qquad -62 \qquad 11.4 \qquad -68 \qquad 63.1 \qquad 18381 \qquad 8575 \qquad -162.58 \qquad -47746 \qquad 50923 \qquad DHZ \\ 1974.5 \qquad -62 \qquad 24.8 \qquad -68 \qquad 49.7 \qquad 18391 \qquad 8516 \qquad -16299 \qquad -47380 \qquad 50824 \qquad DHZ \\ 1975.5 \qquad -62 \qquad 31.4 \qquad -68 \qquad 44.0 \qquad 18418 \qquad 8470 \qquad -16555 \qquad -47157 \qquad 50626 \qquad DHZ \\ 1975.5 \qquad -62 \qquad 31.4 \qquad -68 \qquad 44.0 \qquad 18418 \qquad 8470 \qquad -16555 \qquad -47157 \qquad 50626 \qquad DHZ \\ 1977.5 \qquad -62 \qquad 43.9 \qquad -68 \qquad 36.9 \qquad 18425 \qquad 8442 \qquad -16377 \qquad -4701 \qquad 50330 \qquad DHZ \\ 1978.5 \qquad -62 \qquad 57.9 \qquad -68 \qquad 35.5 \qquad 18425 \qquad 8442 \qquad -16377 \qquad -4701 \qquad 50330 \qquad DHZ \\ 1978.5 \qquad -62 \qquad 57.9 \qquad -68 \qquad 32.9 \qquad 18425 \qquad 8375 \qquad -16412 \qquad -46986 \qquad 50468 \qquad DHZ \\ 1979.5 \qquad -63 \qquad 16.6 \qquad 62.7 \qquad 18424 \qquad 8400 \qquad -16437 \qquad -46784 \qquad 50284 \qquad DHZ \\ 1980.5 \qquad -63 \qquad 16.6 \qquad 62.7 \qquad 18432 \qquad 8430 \qquad -16468 \qquad -46795 \qquad 50215 \qquad DHZ \\ 1981.5 \qquad -63 \qquad 16.6 \qquad 62.7 \qquad 18433 \qquad 8203 \qquad -16468 \qquad -46795 \qquad 50215 \qquad DHZ \\ 1983.5 \qquad -63 \qquad 16.6 \qquad 62.2 \qquad 18439 \qquad 8244 \qquad -16494 \qquad -46616 \qquad 50128 \qquad DHZ \\ 1983.5 \qquad -63 \qquad 40.2 \qquad -68 \qquad 17.0 \qquad 18447 \qquad 8186 \qquad -16542 \qquad -46404 \qquad 49936 \qquad DHZ \\ 1985.5 \qquad -63 \qquad 40.2 \qquad -68 \qquad 17.0 \qquad 18447 \qquad 8186 \qquad -16542 \qquad -46404 \qquad 49936 \qquad DHZ \\ 1985.5 \qquad -63 \qquad 40.2 \qquad -68 \qquad 17.0 \qquad 18477 \qquad 8116 \qquad -16593 \qquad -46198 \qquad 49753 \qquad XYZ \\ 1987.5 \qquad -63 \qquad 56.6 \qquad -68 \qquad 12.5 \qquad 18470 \qquad 8117 \qquad -16634 \qquad -4609 \qquad 49663 \qquad XYZ \\ 1987.5 \qquad -64 \qquad 12.8 \qquad -68 \qquad 00.7 \qquad 18474 \qquad 8037 \qquad -16634 \qquad -4609 \qquad 49663 \qquad XYZ \\ 1989.5 \qquad -64 \qquad 12.8 \qquad -68 \qquad 00.7 \qquad 18474 \qquad 8037 \qquad -16634 \qquad -4609 \qquad 49663 \qquad XYZ \\ 1992.5 \qquad A \qquad -64 \qquad 32.9 \qquad -67 \qquad 59.4 \qquad 18492 \qquad 8004 \qquad -16670 \qquad -46192 \qquad 49703 \qquad XYZ \\ 1993.5 \qquad A \qquad -64 \qquad 21.1 \qquad -68 \qquad 00.7 \qquad 18474 \qquad 8037 \qquad -16634 \qquad -4609 \qquad 49663 \qquad XYZ \\ 1993.5 \qquad A \qquad -64 \qquad 22.8 \qquad -68 \qquad 00.7 \qquad 18474 \qquad 8037 \qquad -16634 \qquad -4609 \qquad 4963 \qquad XYZ \\ 1993.5 \qquad A \qquad -64 \qquad 22.8 \qquad -68 \qquad 00.7 \qquad 18474 \qquad 8037 \qquad -16634 \qquad -4609 \qquad 4963 \qquad XYZ \\ 1993.5 \qquad A \qquad -64 \qquad 22.8 \qquad -68 \qquad 00.7 \qquad 18474 \qquad 8037 \qquad -16634 \qquad -4609 \qquad 4963 \qquad XYZ \\ 1993.5 \qquad A \qquad -64 \qquad 22.8 \qquad -67 \qquad 59.4 \qquad 18507 7710 \qquad -16634 \qquad -4609 \qquad 4963 \qquad XYZ \\ 1993.5 \qquad A \qquad -64 \qquad 52.9 \qquad -67 \qquad 59.4 \qquad 18507 7749 \qquad -16634 \qquad -4609 \qquad 49426 \qquad XYZ \\ 1993.5 \qquad A \qquad -64 \qquad 52.9 \qquad -67 \qquad 59.4 \qquad 18507 7749 \qquad -16634 \qquad -4509 \qquad 49426 \qquad X$												
$\begin{array}{rrrrrrrrrrrrrrrrrrrrrrrrrrrrrrrrrrrr$												
$\begin{array}{rrrrrrrrrrrrrrrrrrrrrrrrrrrrrrrrrrrr$												
$\begin{array}{rrrrrrrrrrrrrrrrrrrrrrrrrrrrrrrrrrrr$												
$\begin{array}{rrrrrrrrrrrrrrrrrrrrrrrrrrrrrrrrrrrr$												
$\begin{array}{llllllllllllllllllllllllllllllllllll$												
$\begin{array}{rrrrrrrrrrrrrrrrrrrrrrrrrrrrrrrrrrrr$												
$\begin{array}{rrrrrrrrrrrrrrrrrrrrrrrrrrrrrrrrrrrr$												
$\begin{array}{rrrrrrrrrrrrrrrrrrrrrrrrrrrrrrrrrrrr$												
$\begin{array}{rrrrrrrrrrrrrrrrrrrrrrrrrrrrrrrrrrrr$												
$\begin{array}{rrrrrrrrrrrrrrrrrrrrrrrrrrrrrrrrrrrr$												
$\begin{array}{rrrrrrrrrrrrrrrrrrrrrrrrrrrrrrrrrrrr$	1986.5		-63	48.7	-68	15.1			-16565		49822	XYZ
$\begin{array}{cccccccccccccccccccccccccccccccccccc$	1987.5		-63	56.6	-68	12.5	18470	8113	-16593	-46198	49753	XYZ
$\begin{array}{c ccccccccccccccccccccccccccccccccccc$			-64	04.4	-68	10.7	18475	8078	-16616	-46142	49703	XYZ
$\begin{array}{c c c c c c c c c c c c c c c c c c c $			-64							-46099		
$\begin{array}{c ccccccccccccccccccccccccccccccccccc$												
$\begin{array}{cccccccccccccccccccccccccccccccccccc$	1991.5		-64	28.8	-68	04.2	18502	7971	-16697	-45957	49542	XYZ
$\begin{array}{cccccccccccccccccccccccccccccccccccc$	1992.5	А	-64	36.9	-68		18499		-16712	-45894	49482	
$\begin{array}{cccccccccccccccccccccccccccccccccccc$	1993.5	А	-64	44.2	-68	00.7	18506	7898	-16736	-45830	49426	XYZ
$\begin{array}{cccccccccccccccccccccccccccccccccccc$												
$\begin{array}{cccccccccccccccccccccccccccccccccccc$												
$\begin{array}{cccccccccccccccccccccccccccccccccccc$												
$\begin{array}{cccccccccccccccccccccccccccccccccccc$												
$\begin{array}{cccccccccccccccccccccccccccccccccccc$												
$\begin{array}{cccccccccccccccccccccccccccccccccccc$												
$\begin{array}{cccccccccccccccccccccccccccccccccccc$												
2003.5 A -66 15.6 -67 50.7 18546 7466 -16976 -45546 49177 ABZ 2004.5 A -66 24.1 -67 49.6 18549 7426 -16998 -45514 49149 ABZ 2005.5 A -66 33.0 -67 50.1 18535 7376 -17004 -45499 49129 ABZ 2006.5 A -66 40.8 -67 49.3 18536 7338 -17022 -45472 49105 ABZ 1992.5 Q -64 36.5 -68 01.7 18513 7938 -16724 -45885 49479 XYZ 1993.5 Q -64 31.6 -67 59.4 18522 7908 -16749 -45819 49422 XYZ 1994.5 Q -64 51.8 -67 57.4 18537 7874 -16781 -45731 49350 XYZ 1995.5 Q -65 09.2 -67 52.0 18572 7757 -16843 -45692 </td <td></td>												
$\begin{array}{cccccccccccccccccccccccccccccccccccc$												
$\begin{array}{cccccccccccccccccccccccccccccccccccc$												
2006.5A-6640.8-6749.3185367338-17022-4547249105ABZ1992.5Q-6436.5-6801.7185137938-16724-4588549479XYZ1993.5Q-6443.6-6759.4185227908-16749-4581949422XYZ1994.5Q-6451.8-6757.4185377874-16781-4577949389XYZ1995.5Q-6500.4-6755.3185507838-16813-4573149350XYZ1996.5Q-6509.2-6753.5185617799-16843-4569249318XYZ1997.5Q-6518.9-6752.0185727757-16875-4566349295XYZ1998.5Q-6528.6-6751.3185757710-16900-4564249277XYZ1999.5Q-6538.5-6750.2185797663-16925-4561149250XYZ2000.5Q-6556.3-6749.6185797616-16946-4558549225XYZ2001.5Q-6556.3-6748.9185777574-16963-4555549198XYZ2002.5Q-6605.2-6748.2185817532-16986-4554049185ABZ2003.5Q-												
$\begin{array}{cccccccccccccccccccccccccccccccccccc$												
$\begin{array}{cccccccccccccccccccccccccccccccccccc$	1992 5	0	-64	36.5	-68	01.7			-16724		49479	XYZ.
$\begin{array}{cccccccccccccccccccccccccccccccccccc$												
$\begin{array}{cccccccccccccccccccccccccccccccccccc$												
$\begin{array}{cccccccccccccccccccccccccccccccccccc$												
1997.5 Q -65 18.9 -67 52.0 18572 7757 -16875 -45663 49295 XYZ 1998.5 Q -65 28.6 -67 51.3 18575 7710 -16875 -45663 49295 XYZ 1999.5 Q -65 38.5 -67 50.2 18579 7663 -16925 -45611 49250 XYZ 2000.5 Q -65 48.0 -67 49.6 18579 7616 -16946 -45585 49225 XYZ 2001.5 Q -65 56.3 -67 48.9 18577 7574 -16963 -45555 49198 XYZ 2002.5 Q -66 05.2 -67 48.2 18581 7532 -16986 -45540 49185 ABZ 2003.5 Q -66 14.7 -67 48.7 18570 7480 -16997 -45532 49174 ABZ		ò										
1998.5Q-6528.6-6751.3185757710-16900-4564249277XYZ1999.5Q-6538.5-6750.2185797663-16925-4561149250XYZ2000.5Q-6548.0-6749.6185797616-16946-4558549225XYZ2001.5Q-6556.3-6748.9185777574-16963-4555549198XYZ2002.5Q-6605.2-6748.2185817532-16986-4554049185ABZ2003.5Q-6614.7-6748.7185707480-16997-4553249174ABZ												
1999.5Q-6538.5-6750.2185797663-16925-4561149250XYZ2000.5Q-6548.0-6749.6185797616-16946-4558549225XYZ2001.5Q-6556.3-6748.9185777574-16963-4555549198XYZ2002.5Q-6605.2-6748.2185817532-16986-4554049185ABZ2003.5Q-6614.7-6748.7185707480-16997-4553249174ABZ		Q	-65									
2000.5 Q -65 48.0 -67 49.6 18579 7616 -16946 -45585 49225 XYZ 2001.5 Q -65 56.3 -67 48.9 18577 7574 -16963 -45555 49198 XYZ 2002.5 Q -66 05.2 -67 48.2 18581 7532 -16986 -45540 49185 ABZ 2003.5 Q -66 14.7 -67 48.7 18570 7480 -16997 -45532 49174 ABZ		Q	-65	38.5		50.2	18579	7663				XYZ
2001.5 Q -65 56.3 -67 48.9 18577 7574 -16963 -45555 49198 XYZ 2002.5 Q -66 05.2 -67 48.2 18581 7532 -16986 -45540 49185 ABZ 2003.5 Q -66 14.7 -67 48.7 18570 7480 -16997 -45532 49174 ABZ		Q	-65									
2003.5 Q -66 14.7 -67 48.7 18570 7480 -16997 -45532 49174 ABZ		Q										
		Q										
2004.5 Q -66 23.5 -67 48.1 18568 7436 -17014 -45503 49146 ABZ												
	2004.5	Q	-66	23.5	-67	48.1	18568	/436	-17/014	-45503	49146	ABZ

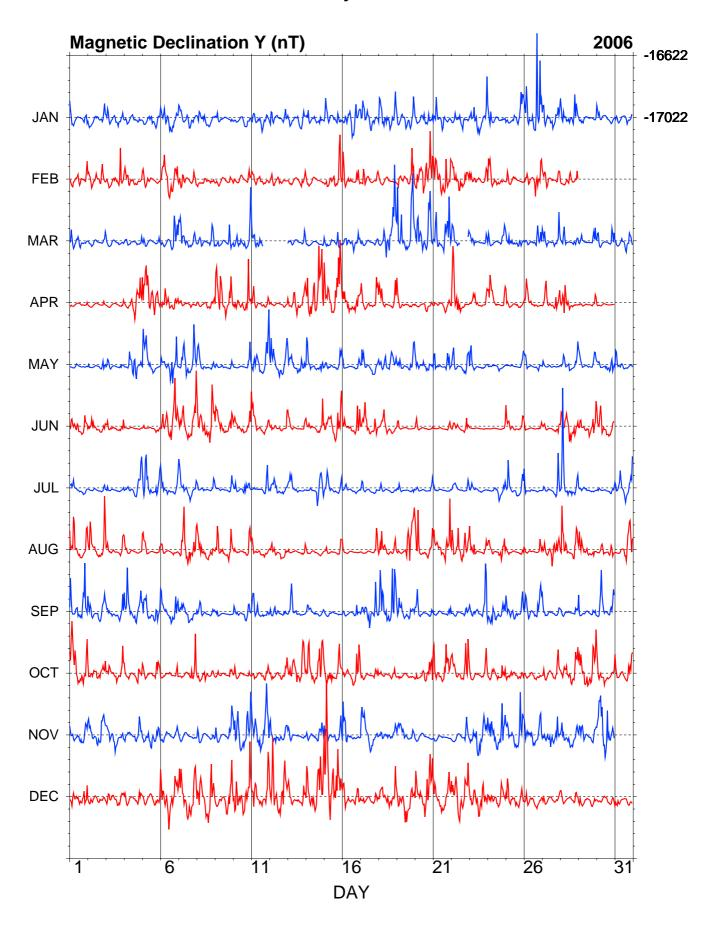
2005.5	Q	-66	32.1	-67	48.4	18557	7389	-17022	-45488	49127	ABZ
2006.5	Q	-66	39.9	-67	48.1	18552	7349	-17035	-45465	49105	ABZ
1992.5	D	-64	39.6	-68	05.2	18466	7904	-16689	-45907	49482	XYZ
1993.5	D	-64	45.9	-68	03.0	18476	7877	-16713	-45847	49430	XYZ
1994.5	D	-64	55.3	-68	01.9	18476	7831	-16734	-45804	49390	XYZ
1995.5	D	-65	01.7	-67	58.8	18504	7812	-16774	-45752	49353	XYZ
1996.5	D	-65	11.1	-67	56.2	18525	7775	-16814	-45707	49318	XYZ
1997.5	D	-65	20.4	-67	55.0	18534	7733	-16844	-45682	49299	XYZ
1998.5	D	-65	30.9	-67	54.8	18530	7680	-16864	-45665	49282	XYZ
1999.5	D	-65	41.0	-67	53.9	18528	7630	-16884	-45626	49245	XYZ
2000.5	D	-65	49.7	-67	52.6	18543	7593	-16917	-45614	49239	XYZ
2001.5	D	-65	56.4	-67	51.6	18547	7561	-16935	-45583	49212	XYZ
2002.5	D	-66	07.6	-67	51.2	18540	7504	-16953	-45552	49180	ABZ
2003.5	D	-66	17.4	-67	53.2	18510	7443	-16947	-45556	49173	ABZ
2004.5	D	-66	26.0	-67	52.1	18517	7403	-16972	-45530	49152	ABZ
2005.5	D	-66	35.4	-67	53.4	18492	7347	-16970	-45516	49129	ABZ
2006.5	D	-66	42.6	-67	51.6	18504	7316	-16997	-45482	49102	ABZ

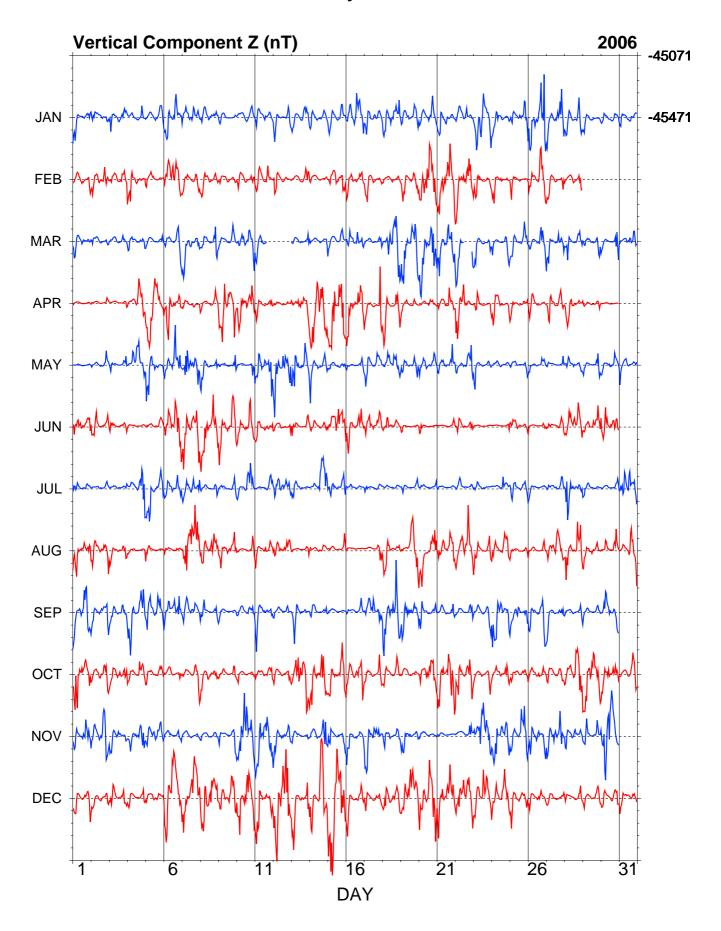
Table 9.5. Annual mean values calculated using the monthly mean values over **All** days, the 5 International **Quiet** days and the 5 International **Disturbed** days in each month. Plots of these data with secular variation in H, D, Z and F are shown in Figure 9.2.

P		-											-			-		
Day		uary		Febr	-	10		rch			oril		M	v		Ju		
01	5322	3324	24	2322	3015	18	5323	3212	21	1010	0003	5	0211	1000	5	4334	4355	31
02	4433	2325	26	3322	2341	20	2321	1104	14	1010	2004	8	3020	0052	12	3443	3223	24
03	4411	2323	20	2322	2263	22	3211	1212	13	0000	0004	4	3210	0023	11	3232	3223	20
04	2211	1120	10	4432	2212	20	2312	0114	14	2123	3546	26	1144	4514	24	2100	0000	3
05	0012	3233	14	4222	2111	15	2200	1104	10	5654	4442	34	7553	3202		2110	0232	11
06	4442	4323	26	4544	4344	32	2201	3465	23	3453	2354	29	4323		31	5445	4576	40
07	4323	3323	23	4431	1133	20	5533	2255	30	2211	0211	10	3555	3365		4455	4356	36
08	3323	2212	18	2222	1123	15	2322	2255	23	3111	2244	18	5543	3124		6555	4677	45
09	3311	1002	11	1132	2145	19	2300	1162	15	6665	4446	41	3232	1114	17	5553	3366	36
10	0111	2132	11	2100	0044	11	2433	3326	26	3444	3576	36	1100	0036	11	4443	4546	34
11	3311	3323	19	3332	3321	20	5433	3	-	4532	3215	25	4545	3266	35	5422	2234	24
12	4421	0034	18	2432	3210				-	2121	0010	7	6554	3345	35	3223	2115	19
13	3211	2334	19	0110	2334	14	2222	1124	16	3234	4345	28	5433	4353	30	4210	0024	13
14	3412	2231	18	2220	1101	9	2101	1012	8	6545	5876	46	5552	3234		4221	2227	22
15	5421	1322	20	2333	3266	28	4232	2352	23	6555	3777	45	3321	2134	19	4555	4466	39
16	3434	4554	32	5443	2345	30	3322	2324	21	4554	3355	34	4100	0113	10	5443	2366	33
17	3534	4312	25	2522	2114	19	2110	1024	11	5342	2226	26	4411	2334	22	4454	4354	33
18	5433	2356	31	3201	2111	11	2355	4667	38	6422	1135	24	3335	3434	28	2444	3232	24
19	3233	3335	25	3432	2264	26	7664	3377	43	5311	1221	16	4442	2235	26	5221	1001	12
20	2212	3443	21	3445	6566	39	5654	2576	40	2112	2312	14	5333	3243	26	4312	1103	15
21	3523	4111	20	5544	4656	39	3643	3556	35	2212	2323	17	5222	1265	25	1000	0034	8
22	1333	3311	18	5544	4444	34	5443		-	7755	3211	31	4522	2246	27	2321	1153	18
23	3454	4336	32	3333	2124	21	4422	1014	18	2443	2115	22	5342	1112	19	1010	0000	2
24	4443	3012	21	5522	2100	17	4211	2245	21	4542	2105	23	2233	2202	16	0000	0003	3
25	2323	2365	26	4321	0000	10	3422	2263	24	5221	1213	17	2311	1025	15	4222	1135	20
26	5743	4878	46	2421	3535	25	2211	2455	22	5422	2211	19	4312	1133	18	3000	0013	7
27	6333	4455	33	3431	2015	19	4420	2236	23	1531	1245	22	4110	0013	10	2210	1134	14
28	4332	3365	29	2223	3224		2531	1234	21	3563	3111	23	2432	2145	23	5354	4354	33
29	2221	1003	11				2301	1244	17	2221	0013	11	3110		16	4433	4355	31
30	3311	1022	13				4210	0055	17	2000	0001	3	3311	3353	22	6553	3334	
31	3211	2213					3112	3464					5232		18			
													5252	2112				
Dav	Jı	ılv	-	Aug	Just				2.	Oct	ober				10	Dece	mber	
Day 01		uly 3222			gust	33	Septe	mber			ober	39	Nove	mber		Dece		26
01	3422	3222	20	5763	3315	33 30	Septe	mber 2475	32	7753	3545	39 26	Nove 4322	mber 2345	25	2433	3245	26 18
01 02	3422 1011	3222 0223	20 10	5763 4543	3315 3236	30	Septe 6224 4422	mber 2475 3255	32 27	7753 5223	3545 3344	26	Nove 4322 5322	mber 2345 3465	25 30	2433 3321	3245 2232	18
01 02 03	3422 1011 2101	3222 0223 1103	20 10 9	5763 4543 4332	3315 3236 1135	30 22	Septe 6224 4422 4322	2475 3255 3335	32 27 25	7753 5223 3333	3545 3344 3236	26 26	Nove 4322 5322 4423	mber 2345 3465 3123	25 30 22	2433 3321 3321	3245 2232 1234	18 19
$ \begin{array}{c} 01 \\ 02 \\ 03 \\ 04 \end{array} $	3422 1011 2101 2221	3222 0223 1103 3357	20 10 9 25	5763 4543 4332 4200	3315 3236 1135 0011	30 22 8	Septe 6224 4422 4322 5754	2475 3255 3335 2456	32 27 25 38	7753 5223 3333 3221	3545 3344 3236 0353	26 26 19	Nove 4322 5322 4423 3432	mber 2345 3465 3123 3265	25 30 22 28	2433 3321 3321 2210	3245 2232 1234 0143	18 19 13
$ \begin{array}{c} 01 \\ 02 \\ 03 \\ 04 \\ 05 \end{array} $	3422 1011 2101 2221 5753	3222 0223 1103 3357 3256	20 10 9 25 36	5763 4543 4332 4200 5420	3315 3236 1135 0011 0013	30 22 8 15	Septe 6224 4422 4322 5754 5444	mber 2475 3255 3335 2456 3354	32 27 25 38 32	7753 5223 3333 3221 3211	3545 3344 3236 0353 1345	26 26 19 20	Nove 4322 5322 4423 3432 2233	mber 2345 3465 3123 3265 3243	25 30 22 28 22	2433 3321 3321 2210 1102	3245 2232 1234 0143 1323	18 19 13 13
01 02 03 04 05 06	3422 1011 2101 2221 5753 5443	3222 0223 1103 3357 3256 2346	20 10 9 25 36 31	5763 4543 4332 4200 5420 3221	3315 3236 1135 0011 0013 1101	30 22 8 15 11	Septe 6224 4422 4322 5754 5444 4333	2475 3255 3335 2456 3354 4365	32 27 25 38 32 31	7753 5223 3333 3221 3211 1111	3545 3344 3236 0353 1345 1204	26 26 19 20 11	Nove 4322 5322 4423 3432 2233 2211	mber 2345 3465 3123 3265 3243 1134	25 30 22 28 22 15	2433 3321 3321 2210 1102 6545	3245 2232 1234 0143 1323 6465	18 19 13 13 41
01 02 03 04 05 06 07	3422 1011 2101 2221 5753 5443 5333	3222 0223 1103 3357 3256 2346 3314	20 10 9 25 36 31 25	5763 4543 4332 4200 5420 3221 2575	3315 3236 1135 0011 0013 1101 5566	30 22 8 15 11 41	Septe 6224 4422 4322 5754 5444 4333 3433	mber 2475 3255 3335 2456 3354 4365 3332	32 27 25 38 32 31 24	7753 5223 3333 3221 3211 1111 1110	3545 3344 3236 0353 1345 1204 2456	26 26 19 20 11 20	Nove 4322 5322 4423 3432 2233 2211 2210	mber 2345 3465 3123 3265 3243 1134 0001	25 30 22 28 22 15 6	2433 3321 3321 2210 1102 6545 6554	3245 2232 1234 0143 1323 6465 4455	18 19 13 13 41 38
01 02 03 04 05 06 07 08	3422 1011 2101 2221 5753 5443 5333 3232	3222 0223 1103 3357 3256 2346 3314 1025	20 10 9 25 36 31 25 18	5763 4543 4332 4200 5420 3221 2575 5443	3315 3236 1135 0011 0013 1101 5566 4444	30 22 8 15 11 41 32	Septe 6224 4422 5754 5444 4333 3433 2421	Ember 2475 3255 3335 2456 3354 4365 3332 2235	32 27 25 38 32 31 24 21	7753 5223 3333 3221 3211 1111 1110 3223	3545 3344 3236 0353 1345 1204 2456 3334	26 26 19 20 11 20 23	Nove 4322 5322 4423 3432 2233 2211 2210 4100	mber 2345 3465 3123 3265 3243 1134 0001 0002	25 30 22 28 22 15 6 7	2433 3321 3321 2210 1102 6545 6554 5655	3245 2232 1234 0143 1323 6465 4455 4464	18 19 13 13 41 38 39
01 02 03 04 05 06 07 08 09	3422 1011 2101 2221 5753 5443 5333 3232 2110	3222 0223 1103 3357 3256 2346 3314 1025 0134	20 10 9 25 36 31 25 18 12	5763 4543 4332 4200 5420 3221 2575 5443 3633	3315 3236 1135 0011 0013 1101 5566 4444 2236	30 22 8 15 11 41 32 28	Septe 6224 4422 5754 5444 4333 3433 2421 2310	mber 2475 3255 3335 2456 3354 4365 3332 2235 0001	32 27 25 38 32 31 24 21 7	7753 5223 3333 3221 3211 1111 1110 3223 2322	3545 3344 3236 0353 1345 1204 2456 3334 1053	26 26 19 20 11 20 23 18	Nove 4322 5322 4423 3432 2233 2211 2210 4100 4010	mber 2345 3465 3123 3265 3243 1134 0001 0002 1336	25 30 22 28 22 15 6 7 18	2433 3321 3321 2210 1102 6545 6554 5655 3331	3245 2232 1234 0143 1323 6465 4455 4464 2447	18 19 13 13 41 38 39 27
01 02 03 04 05 06 07 08 09 10	3422 1011 2101 2221 5753 5443 5333 3232 2110 4312	3222 0223 1103 3357 3256 2346 3314 1025 0134 3564	20 10 9 25 36 31 25 18 12 28	5763 4543 4332 4200 5420 3221 2575 5443 3633 2210	3315 3236 1135 0011 0013 1101 5566 4444 2236 2126	30 22 8 15 11 41 32 28 16	Septe 6224 4422 4322 5754 5444 4333 3433 2421 2310 4230	mber 2475 3255 3335 2456 3354 4365 3332 2235 0001 1355	32 27 25 38 32 31 24 21 7 23	7753 5223 3333 3221 3211 1111 1110 3223 2322 3310	3545 3344 3236 0353 1345 1204 2456 3334 1053 0003	26 26 19 20 11 20 23 18 10	Noves 4322 5322 4423 3432 2233 2211 2210 4100 4010 6664	mber 2345 3465 3123 3265 3243 1134 0001 0002 1336 5366	25 30 22 28 22 15 6 7 18 42	2433 3321 3321 2210 1102 6545 6554 5655 3331 4633	3245 2232 1234 0143 1323 6465 4455 4464 2447 4557	18 19 13 13 41 38 39 27 37
01 02 03 04 05 06 07 08 09 10 11	3422 1011 2101 2221 5753 5443 5333 3232 2110 4312 0101	3222 0223 1103 3357 3256 2346 3314 1025 0134 3564 2265	20 10 9 25 36 31 25 18 12 28 17	5763 4543 4332 4200 5420 3221 2575 5443 3633 2210 4332	3315 3236 1135 0011 0013 1101 5566 4444 2236 2126 2233	30 22 8 15 11 41 32 28 16 22	Septe 6224 4422 5754 5444 4333 3433 2421 2310 4230 5533	mber 2475 3255 3335 2456 3354 4365 3332 2235 0001 1355 2213	32 27 25 38 32 31 24 21 7 23 24	7753 5223 3333 3221 3211 1111 1110 3223 2322 3310 1210	3545 3344 3236 0353 1345 1204 2456 3334 1053 0003 0243	26 26 19 20 11 20 23 18 10 13	Noves 4322 5322 4423 3432 2233 2211 2210 4100 4010 6664 5663	mber 2345 3465 3123 3265 3243 1134 0001 0002 1336 5366 3465	25 30 22 28 22 15 6 7 18 42 39	2433 3321 3321 2210 1102 6545 6554 5655 3331 4633 5654	3245 2232 1234 0143 1323 6465 4455 4464 2447 4557 3247	18 19 13 13 41 38 39 27 37 36
01 02 03 04 05 06 07 08 09 10 11 12	3422 1011 2101 2221 5753 5443 5333 3232 2110 4312 0101 3444	3222 0223 1103 3357 3256 2346 3314 1025 0134 3564 2265 4323	20 10 9 25 36 31 25 18 12 28 17 27	5763 4543 4200 5420 3221 2575 5443 3633 2210 4332 4432	3315 3236 1135 0011 0013 1101 5566 4444 2236 2126 2233 2324	30 22 8 15 11 41 32 28 16 22 24	Septe 6224 4422 5754 5444 4333 3433 2421 2310 4230 5533 3133	mber 2475 3255 3335 2456 3354 4365 3332 2235 0001 1355 2213 1134	32 27 25 38 32 31 24 21 7 23 24 19	7753 5223 3333 3221 3211 1111 1110 3223 2322 3310 1210 3221	3545 3344 3236 0353 1345 1204 2456 3334 1053 0003 0243 1225	26 26 19 20 11 20 23 18 10 13 18	Noves 4322 5322 4423 3432 2233 2211 2210 4100 4010 6664 5663 4333	mber 2345 3465 3123 3265 3243 1134 0001 0002 1336 5366 3466 3234	25 30 22 28 22 15 6 7 18 42 39 25	2433 3321 3321 2210 1102 6545 6554 5655 3331 4633 5654 4754	3245 2232 1234 0143 1323 6465 4455 4464 2447 4557 3247 4676	18 19 13 13 41 38 39 27 37 36 43
01 02 03 04 05 06 07 08 09 10 11 12 13	3422 1011 2101 2221 5753 5443 5333 3232 2110 4312 0101 3444 4444	3222 0223 1103 3357 3256 2346 3314 1025 0134 3564 2265 4323 2100	20 10 9 25 36 31 25 18 12 28 17 27 19	5763 4543 4200 5420 3221 2575 5443 3633 2210 4332 4432 3000	3315 3236 1135 0011 0013 1101 5566 4444 2236 2126 2233 2324 0014	30 22 8 15 11 41 32 28 16 22 24 8	Septe 6224 4422 4322 5754 5444 4333 3433 2421 2310 4230 5533 3133 2553	mber 2475 3255 3335 2456 3354 4365 3332 2235 0001 1355 2213 1134	32 27 25 38 32 31 24 21 7 23 24 19 18	7753 5223 3333 3221 3211 1111 1110 3223 2322 3310 1210 3221 4454	3545 3344 3236 0353 1345 1204 2456 3334 1053 0003 0243 1225 3366	26 26 19 20 11 20 23 18 10 13 18 35	Noves 4322 5322 4423 3432 2233 2211 2210 4100 4010 6664 5663 4333 3221	mber 2345 3465 3123 3265 3243 1134 0001 0002 1336 5366 3466 3234 0102	25 30 22 28 22 15 6 7 18 42 39 25 11	2433 3321 3321 2210 1102 6545 6554 5655 3331 4633 5654 4754 5433	3245 2232 1234 0143 1323 6465 4455 4464 2447 4557 3247 4676 2225	18 19 13 13 41 38 39 27 37 36 43 26
01 02 03 04 05 06 07 08 09 10 11 12 13 14	3422 1011 2101 2221 5753 5443 5333 3232 2110 4312 0101 3444 4444 1212	3222 0223 1103 3357 3256 2346 3314 1025 0134 3564 2265 4323 2100 4545	20 10 9 25 36 31 25 18 12 28 17 27 19 24	5763 4543 4332 4200 5420 3221 2575 5443 3633 2210 4332 4432 3000 3001	3315 3236 1135 0011 0013 1101 5566 4444 2236 2126 2233 2324 0014 1121	30 22 8 15 11 41 32 28 16 22 24 8 9	Septe 6224 4422 4322 5754 5444 4333 3433 2421 2310 4230 5533 3133 2553 3332	mber 2475 3255 3335 2456 3354 4365 3332 2235 0001 1355 2213 1134 1110 3213	32 27 25 38 32 31 24 21 7 23 24 19 18 20	7753 5223 3333 3221 3211 1111 1110 3223 2322 3310 1210 3221 4454 3633	3545 3344 3236 0353 1345 1204 2456 3334 1053 0003 0243 1225 3366 3577	26 26 19 20 11 20 23 18 10 13 18 35 37	Noves 4322 5322 4423 3432 2233 2211 2210 4100 4010 6664 5663 4333 3221 2322	mber 2345 3465 3123 3265 3243 1134 0001 0002 1336 5366 3244 0102 2555	25 30 22 28 22 15 6 7 18 42 39 25 11 26	2433 3321 3321 2210 1102 6545 6554 5655 3331 4633 5654 4754 5433 5534	3245 2232 1234 0143 1323 6465 4455 4464 2447 4557 3247 4676 2225 7778	18 19 13 13 41 38 39 27 37 36 43 26 46
01 02 03 04 05 06 07 08 09 10 11 12 13 14 15	3422 1011 2101 2221 5753 5443 5333 3232 2110 4312 0101 3444 4444 1212 3433	3222 0223 1103 3357 3256 2346 3314 1025 0134 3564 2265 4323 2100 4545 2225	20 10 9 25 36 31 25 18 12 28 17 27 19 24 24	5763 4543 4332 4200 5420 3221 2575 5443 3633 2210 4332 4432 3000 3001 2200	3315 3236 1135 0011 0013 1101 5566 4444 2236 2126 2233 2324 0014 1121 0115	30 22 8 15 11 41 32 28 16 22 24 8 9 11	Septe 6224 4422 4322 5754 5444 4333 3433 2421 2310 4230 5533 3133 2553 3332 1020	mber 2475 3255 3335 2456 3354 4365 3332 2235 0001 1355 2213 1134 1110 3213 0000	32 27 25 38 32 31 24 21 7 23 24 19 18 20 3	7753 5223 3333 3221 3211 1111 1110 3223 2322 3310 1210 3221 4454 3633 3443	3545 3344 3236 0353 1345 1204 2456 3334 1053 0003 0243 1225 3366 3577 2465	26 26 19 20 11 20 23 18 10 13 18 35 37 31	Noves 4322 5322 4423 3432 2233 2211 2210 4100 4010 6664 5663 4333 3221 2322 4422	mber 2345 3465 3123 3265 3243 1134 0001 0002 1336 5366 3244 0102 2555 2235	25 30 22 28 22 15 6 7 18 42 39 25 11 26 24	2433 3321 3321 2210 1102 6545 6554 5655 3331 4633 5654 4754 5433 5534 9976	3245 2232 1234 0143 1323 6465 4455 4464 2447 4557 3247 4676 2225 7778 6675	18 19 13 13 41 38 39 27 37 36 43 26 46 55
$\begin{array}{c} 01\\ 02\\ 03\\ 04\\ 05\\ 06\\ 07\\ 08\\ 09\\ 10\\ 11\\ 12\\ 13\\ 14\\ 15\\ 16\\ \end{array}$	3422 1011 2101 2221 5753 5443 5333 3232 2110 4312 0101 3444 4444 1212 3433 3321	3222 0223 1103 3357 3256 2346 3314 1025 0134 3564 2265 4323 2100 4545 2225 1111	20 10 9 25 36 31 25 18 12 28 17 27 19 24 24 13	5763 4543 4332 4200 5420 3221 2575 5443 3633 2210 4332 4432 3000 3001 2200 4100	3315 3236 1135 0011 0013 1101 5566 4444 2236 2126 2233 2324 0014 1121 0115 0000	30 22 8 15 11 41 32 28 16 22 24 8 9 11 5	Septe 6224 4422 4322 5754 5444 4333 3433 2421 2310 4230 5533 3133 2553 3332 1020 2101	mber 2475 3255 3335 2456 3354 4365 3332 2235 0001 1355 2213 1134 1110 3213 0000 1143	32 27 25 38 32 31 24 21 7 23 24 19 18 20 3 13	7753 5223 3333 3221 3211 1111 1110 3223 2322 3310 1210 3221 4454 3633 3443 3232	3545 3344 3236 0353 1345 1204 2456 3334 1053 0003 0243 1225 3366 3577 2465 3365	26 26 19 20 11 20 23 18 10 13 18 35 37 31 27	Noves 4322 5322 4423 3432 2233 2211 2210 4100 4010 6664 5663 4333 3221 2322 4422 6532	mber 2345 3465 3123 3265 3243 1134 0001 0002 1336 5366 3244 0102 2555 2235 2221	25 30 22 28 22 15 6 7 18 42 39 25 11 26 24 23	2433 3321 3321 2210 1102 6545 6554 5655 3331 4633 5654 4754 5433 5534 9976 4433	3245 2232 1234 0143 1323 6465 4455 4464 2447 4557 3247 4676 2225 7778 6675 2355	18 19 13 13 41 38 39 27 37 36 43 26 46 55 29
$\begin{array}{c} 01\\ 02\\ 03\\ 04\\ 05\\ 06\\ 07\\ 08\\ 09\\ 10\\ 11\\ 12\\ 13\\ 14\\ 15\\ 16\\ 17\\ \end{array}$	3422 1011 2101 2221 5753 5443 5333 3232 2110 4312 0101 3444 4444 1212 3433 3321	3222 0223 1103 3357 3256 2346 3314 1025 0134 3564 2265 4323 2100 4545 2225 1111 1111	20 10 9 25 36 31 25 18 12 28 17 27 19 24 24 13 13	5763 4543 4332 4200 5420 3221 2575 5443 3633 2210 4332 4432 3000 3001 2200 4100 1121	3315 3236 1135 0011 0013 1101 5566 4444 2236 2126 2233 2324 0014 1121 0115 0000 0125	30 22 8 15 11 41 32 28 16 22 24 8 9 11 5 13	Septe 6224 4422 4322 5754 5444 4333 3433 2421 2310 4230 5533 3133 2553 3332 1020 2101 3335	mber 2475 3255 3335 2456 3354 4365 3332 2235 0001 1355 2213 1134 1110 3213 0000 1143 4263	32 27 25 38 32 31 24 21 7 23 24 19 18 20 3 13 29	7753 5223 3333 3221 3211 1111 1110 3223 2322 3310 1210 3221 4454 3633 3443 3232 3211	3545 3344 3236 0353 1345 1204 2456 3334 1053 0003 0243 1225 3366 3577 2465 3365 1043	26 26 19 20 11 20 23 18 10 13 18 35 37 31 27 15	Noves 4322 5322 4423 3432 2233 2211 2210 4100 4010 6664 5663 4333 3221 2322 4422 6532 6543	mber 2345 3465 3123 3265 3243 1134 0001 0002 1336 5366 3244 0102 2555 2235 2221 3334	25 30 22 28 22 15 6 7 18 42 39 25 11 26 24 23 31	2433 3321 3321 2210 1102 6545 6554 5655 3331 4633 5654 4754 5433 5534 9976 4433 3221	3245 2232 1234 0143 1323 6465 4455 4464 2447 4557 3247 4676 2225 7778 6675 2355 2353	18 19 13 13 41 38 39 27 37 36 43 26 46 55 29 21
01 02 03 04 05 06 07 08 09 10 11 12 13 14 15 16 17 18	3422 1011 2101 2221 5753 5443 5333 3232 2110 4312 0101 3444 4444 1212 3433 3321 3321 2300	3222 0223 1103 3357 3256 2346 3314 1025 0134 3564 2265 4323 2100 4545 2225 1111 1111 0111	20 10 9 25 36 31 25 18 12 28 17 27 19 24 24 13 13 8	5763 4543 4332 4200 5420 3221 2575 5443 3633 2210 4332 4432 3000 3001 2200 4100 1121 4544	3315 3236 1135 0011 0013 1101 5566 4444 2236 2126 2233 2324 0014 1121 0115 0000 0125 1224	30 22 8 15 11 41 32 28 16 22 24 8 9 11 5 13 26	Septe 6224 4422 4322 5754 5444 4333 3433 2421 2310 4230 5533 3133 2553 3332 1020 2101 3335 6554	mber 2475 3255 3335 2456 3354 4365 3322 2235 0001 1355 2213 1134 1110 3213 0000 1143 4263 3476	32 27 25 38 32 31 24 21 7 23 24 19 18 20 3 13 29 40	7753 5223 3333 3221 3211 1111 1110 3223 2322 3310 1210 3221 4454 3633 3443 3232 3211 3211	3545 3344 3236 0353 1345 1204 2456 3334 1053 0003 0243 1225 3366 3577 2465 3365 1043 1153	26 26 19 20 11 20 23 18 10 13 18 35 37 31 27 15 17	Noves 4322 5322 4423 3432 2233 2211 2210 4100 4010 6664 5663 4333 3221 2322 4422 6532 6543 2311	mber 2345 3465 3123 3265 3243 1134 0001 0002 1336 5366 3244 0102 2555 2235 2221 3334 2233	25 30 22 28 22 15 6 7 18 42 39 25 11 26 24 23 31 17	2433 3321 3321 2210 1102 6545 6554 5655 3331 4633 5654 4754 5433 5534 9976 4433 3221 4433	3245 2232 1234 0143 1323 6465 4455 4455 4464 2447 4557 3247 4676 2225 7778 6675 2355 2353 3436	18 19 13 13 41 38 39 27 37 36 43 26 46 55 29 21 30
01 02 03 04 05 06 07 08 09 10 11 12 13 14 15 16 17 18 19	3422 1011 2101 2221 5753 5443 5333 3232 2110 4312 0101 3444 4444 1212 3433 3321 3321 2300 2300	3222 0223 1103 3357 3256 2346 3314 1025 0134 3564 2265 4323 2100 4545 2225 1111 1111 0111 0023	20 10 9 25 36 31 25 18 12 28 17 27 19 24 24 13 13 8 10	5763 4543 4332 4200 5420 3221 2575 5443 3633 2210 4332 4432 3000 3001 2200 4100 1121 4544 2212	3315 3236 1135 0011 0013 1101 5566 4444 2236 2126 2233 2324 0014 1121 0115 0000 0125 1224 5667	30 22 8 15 11 41 32 28 16 22 24 8 9 11 5 13 26 31	Septe 6224 4422 4322 5754 5444 4333 3433 2421 2310 4230 5533 3133 2553 3332 1020 2101 3335 6554 4444	mber 2475 3255 3335 2456 3354 4365 3322 2235 0001 1355 2213 1134 1110 3213 0000 1143 4263 3476 2234	32 27 25 38 32 31 24 21 7 23 24 19 18 20 3 13 29 40 27	7753 5223 3333 3221 3211 1111 1110 3223 2322 3310 1210 3221 4454 3633 3443 3232 3211 3211 1201	3545 3344 3236 0353 1345 1204 2456 3334 1053 0003 0243 1225 3366 3577 2465 3365 1043 1153 1100	26 26 19 20 11 20 23 18 10 13 18 35 37 31 27 15 17 6	Noves 4322 5322 4423 3432 2233 2211 2210 4100 4010 6664 5663 4333 3221 2322 4422 6532 6543 2311 4433	mber 2345 3465 3123 3265 3243 1134 0001 0002 1336 5366 3244 0102 2555 2235 2221 3334 2233 1123	25 30 22 28 22 15 6 7 18 42 39 25 11 26 24 23 31 17 21	2433 3321 3321 2210 1102 6545 6554 5655 3331 4633 5654 4754 5433 5534 9976 4433 3221 4433 4445	3245 2232 1234 0143 1323 6465 4455 4455 4455 4464 2447 4557 3247 4676 2225 7778 6675 2355 2353 3436 4344	18 19 13 13 41 38 39 27 37 36 43 26 46 55 29 21 30 32
01 02 03 04 05 06 07 08 09 10 11 12 13 14 15 16 17 18 19 20	3422 1011 2101 2221 5753 5443 5333 3232 2110 4312 0101 3444 4444 1212 3433 3321 3321 2300 2300 2210	3222 0223 1103 3357 3256 2346 3314 1025 0134 3564 2265 4323 2100 4545 2225 1111 1111 0111 0023 1005	20 10 9 25 36 31 25 18 12 28 17 27 19 24 24 13 13 8 10 11	5763 4543 4332 4200 5420 3221 2575 5443 3633 2210 4332 4432 3000 3001 2200 4100 1121 4544 2212 5732	3315 3236 1135 0011 0013 1101 5566 4444 2236 2126 2233 2324 0014 1121 0115 0000 0125 1224 5667 3346	30 22 8 15 11 41 32 28 16 22 24 8 9 11 5 13 26 31 33	Septe 6224 4422 4322 5754 5444 4333 3433 2421 2310 4230 5533 3133 2553 3332 1020 2101 3335 6554 4444 5531	mber 2475 3255 3335 2456 3354 4365 3322 2235 0001 1355 2213 1134 1110 3213 0000 1143 4263 3476 2234 1023	32 27 25 38 32 31 24 21 7 23 24 19 18 20 3 13 29 40 27 20	7753 5223 3333 3221 3211 1111 1110 3223 2322 3310 1210 3221 4454 3633 3443 3232 3211 3211 1201 3223	3545 3344 3236 0353 1345 1204 2456 3334 1053 0003 0243 1225 3366 3577 2465 3365 1043 1153 1100 4355	26 26 19 20 11 20 23 18 10 13 18 35 37 31 27 15 17 6 27	Noves 4322 5322 4423 3432 2233 2211 2210 4100 4010 6664 5663 4333 3221 2322 4422 6532 6543 2311 4433 1110	mber 2345 3465 3123 3265 3243 1134 0001 0002 1336 5366 3244 0102 2555 2221 3334 2233 1123 1101	25 30 22 28 22 15 6 7 18 42 39 25 11 26 24 23 31 17 21 6	2433 3321 3321 2210 1102 6545 6554 5655 3331 4633 5654 4754 5433 5534 9976 4433 3221 4433 3221 4433	3245 2232 1234 0143 1323 6465 4455 4455 4455 4457 3247 4676 2225 7778 6675 2355 2353 3436 4344 5666	18 19 13 13 41 38 39 27 37 36 43 26 46 55 29 21 30 32 40
01 02 03 04 05 06 07 08 09 10 11 12 13 14 15 16 17 18 19 20 21	3422 1011 2101 2221 5753 5443 5333 3232 2110 4312 0101 3444 4444 1212 3433 3321 3321 2300 2300 2210 3100	3222 0223 1103 3357 3256 2346 3314 1025 0134 3564 2265 4323 2100 4545 2225 1111 1111 0111 0023 1005 0001	20 10 9 25 36 31 25 18 12 28 17 27 19 24 24 13 13 8 10 11 5	5763 4543 4332 4200 5420 3221 2575 5443 3633 2210 4332 4432 3000 3001 2200 4100 1121 4544 2212 5732 5334	3315 3236 1135 0011 0013 1101 5566 4444 2236 2126 2233 2324 0014 1121 0115 0000 0125 1224 5667 3346 2547	30 22 8 15 11 41 32 28 16 22 24 8 9 11 5 13 26 31 33 33	Septe 6224 4422 4322 5754 5444 4333 3433 2421 2310 4230 5533 3133 2553 3332 1020 2101 3335 6554 4444 5531 2111	mber 2475 3255 3335 2456 3354 4365 3322 2235 0001 1355 2213 1134 1110 3213 0000 1143 4263 3476 2234 1023 1024	32 27 25 38 32 31 24 21 7 23 24 19 18 20 3 13 29 40 27 20 12	7753 5223 3333 3221 1111 1110 3223 2322 3310 1210 3221 4454 3633 3443 3232 3211 3211 1201 3223 6453	3545 3344 3236 0353 1345 1204 2456 3334 1053 0003 0243 1225 3366 3577 2465 3365 1043 1153 1100 4355 3665	26 26 19 20 11 20 23 18 10 13 18 35 37 31 27 15 17 6 27 38	Noves 4322 5322 4423 3432 2233 2211 2210 4100 4010 6664 5663 4333 3221 2322 4422 6532 6543 2311 4433 1110 2000	mber 2345 3465 3123 3265 3243 1134 0001 0002 1336 5366 3466 3234 0102 2555 2235 2221 3334 2233 1123 1101 2000	25 30 22 28 22 15 6 7 18 42 39 25 11 26 24 23 31 17 21 6 4	2433 3321 3321 2210 1102 6545 6554 5655 3331 4633 5654 4754 5433 5534 9976 4433 3221 4433 3221 4433 4445 6443 6545	3245 2232 1234 0143 1323 6465 4455 4464 2447 4557 3247 4676 2225 7778 6675 2355 2353 3436 4344 5666 3555	18 19 13 13 41 38 39 27 37 36 43 26 46 55 29 21 30 32 40 38
01 02 03 04 05 06 07 08 09 10 11 12 13 14 15 16 17 18 19 20 21 22	3422 1011 2101 2221 5753 5443 5333 3232 2110 4312 0101 3444 4444 1212 3433 3321 2300 2300 2210 3100 3221	3222 0223 1103 3357 3256 2346 3314 1025 0134 3564 2265 4323 2100 4545 2225 1111 1111 0111 0023 1005 0001 0004	20 10 9 25 36 31 25 18 12 28 17 27 19 24 24 13 13 8 10 11 5 12	$\begin{array}{r} 5763\\ 4543\\ 4332\\ 4200\\ 5420\\ 3221\\ 2575\\ 5443\\ 3633\\ 2210\\ 4332\\ 4432\\ 3000\\ 3001\\ 2200\\ 4100\\ 1121\\ 4544\\ 2212\\ 5732\\ 5334\\ 5445\end{array}$	3315 3236 1135 0011 0013 1101 5566 4444 2236 2126 2233 2324 0014 1121 0115 0000 0125 1224 5667 3346 2547 5655	30 22 8 15 11 41 32 28 16 22 24 8 9 11 5 13 26 31 33 33 39	Septe 6224 4422 4322 5754 5444 4333 3433 2421 2310 4230 5533 3133 2553 3332 1020 2101 3335 6554 4444 5531 2111 1101	mber 2475 3255 3335 2456 3354 4365 3322 2235 0001 1355 2213 1134 1110 3213 0000 1143 4263 3476 2234 1023 1024 0244	32 27 25 38 32 31 24 21 7 23 24 19 18 20 3 13 29 40 27 20 12 13	7753 5223 3333 3221 1111 1110 3223 2322 3310 1210 3221 4454 3633 3443 3232 3211 3211 1201 3223 6453 4543	$\begin{array}{r} 3545\\ 3344\\ 3236\\ 0353\\ 1345\\ 1204\\ 2456\\ 3334\\ 1053\\ 00243\\ 1225\\ 3366\\ 3577\\ 2465\\ 3365\\ 1043\\ 1153\\ 1100\\ 4355\\ 3665\\ 3476 \end{array}$	26 26 19 20 11 20 23 18 10 13 18 35 37 31 27 15 17 6 27 38 36	Noves 4322 5322 4423 3432 2233 2211 2210 4100 4010 6664 5663 4333 3221 2322 4422 6532 6543 2311 4433 1110 2000 0012	mber 2345 3465 3123 3265 3243 1134 0001 0002 1336 5366 3244 0102 2555 2221 3334 2233 1123 1101 2000 3155	25 30 22 28 22 15 6 7 18 42 39 25 11 26 24 23 31 17 21 6 4 17	2433 3321 3321 2210 1102 6545 6554 5655 3331 4633 5654 4754 5433 5534 9976 4433 3221 4433 3221 4433 4445 6443 6545 5555	3245 2232 1234 0143 1323 6465 4455 4464 2447 4557 3247 4676 2225 7778 6675 2355 2353 3436 4344 5666 3555 3356	18 19 13 13 41 38 39 27 37 36 43 26 46 55 29 21 30 32 40 38 37
01 02 03 04 05 06 07 08 09 10 11 12 13 14 15 16 17 18 19 20 21 22 23	3422 1011 2101 2221 5753 5443 5333 3232 2110 4312 0101 3444 4444 1212 3433 3321 2300 2300 2210 3100 3221 2212	3222 0223 1103 3357 3256 2346 3314 1025 0134 3564 2265 4323 2100 4545 2225 1111 1111 0111 0023 1005 0001 0004 1000	20 10 9 25 36 31 25 18 12 28 17 27 19 24 24 13 13 8 10 11 5 12 8	$\begin{array}{r} 5763\\ 4543\\ 4332\\ 4200\\ 5420\\ 3221\\ 2575\\ 5443\\ 3633\\ 2210\\ 4332\\ 4432\\ 3000\\ 3001\\ 2200\\ 4100\\ 1121\\ 4544\\ 2212\\ 5732\\ 5334\\ 5445\\ 5441\\ \end{array}$	3315 3236 1135 0011 0013 1101 5566 4444 2236 2126 2233 2324 0014 1121 0115 0000 0125 1224 5667 3346 2547 5655 1134	30 22 8 15 11 41 32 28 16 22 24 8 9 11 5 13 26 31 33 33 39 23	Septe 6224 4422 4322 5754 5444 4333 3433 2421 2310 4230 5533 3133 2553 3332 1020 2101 3335 6554 4444 5531 2111 1101 3211	mber 2475 3255 3335 2456 3354 4365 3322 2235 0001 1355 2213 1134 1110 3213 0000 1143 4263 3476 2234 1023 1024 0244 1248	32 27 25 38 32 31 24 21 7 23 24 19 18 20 3 13 29 40 27 20 12 13 22	7753 5223 3333 3221 1111 1110 3223 2322 3310 1210 3221 4454 3633 3443 3232 3211 1201 3223 6453 4543 3213	3545 3344 3236 0353 1345 1204 2456 3334 1053 0003 0243 1225 3366 3577 2465 3365 1043 1153 1100 4355 3665 3476 1135	26 26 19 20 11 20 23 18 10 13 18 35 37 31 27 15 17 6 27 38 36 19	Noves 4322 5322 4423 3432 2233 2211 2210 4100 4010 6664 5663 4333 3221 2322 4422 6532 6543 2311 4433 1110 2000 0012 3445	mber 2345 3465 3123 3265 3243 1134 0001 0002 1336 5366 3244 0102 2555 2221 3334 2233 1123 1101 2000 3155 4354	25 30 22 28 22 15 6 7 18 42 39 25 11 26 24 23 31 17 21 6 4 17 32	2433 3321 3321 2210 1102 6545 6554 5655 3331 4633 5654 4754 5433 5534 9976 4433 3221 4433 3221 4433 4445 6443 6545 5555 4354	3245 2232 1234 0143 1323 6465 4455 4464 2447 4557 3247 4676 2225 7778 6675 2355 2353 3436 4344 5666 3555 3356 4543	18 19 13 13 13 41 38 39 27 37 36 43 26 46 55 29 21 30 32 40 38 37 32
01 02 03 04 05 06 07 08 09 10 11 12 13 14 15 16 17 18 19 20 21 22 23 24	3422 1011 2101 2221 5753 5443 5333 3232 2110 4312 0101 3444 4444 1212 3433 3321 2300 2300 2210 3100 3221 2212 1111	3222 0223 1103 3357 3256 2346 3314 1025 0134 3564 2265 4323 2100 4545 2225 1111 1111 0111 0023 1005 0001 0004 1000 3325	20 10 9 25 36 31 25 18 12 28 17 27 19 24 24 13 13 8 10 11 5 12 8 17	$\begin{array}{r} 5763\\ 4543\\ 4332\\ 4200\\ 5420\\ 3221\\ 2575\\ 5443\\ 3633\\ 2210\\ 4332\\ 4432\\ 3000\\ 3001\\ 2200\\ 4100\\ 1121\\ 4544\\ 2212\\ 5732\\ 5334\\ 5445\\ 5441\\ 4221\\ \end{array}$	3315 3236 1135 0011 0013 1101 5566 4444 2236 2126 2233 2324 0014 1121 0115 0000 0125 1224 5667 3346 2547 5655 1134 2455	30 22 8 15 11 41 32 28 16 22 24 8 9 11 5 13 26 31 33 33 39 23 25	Septe 6224 4422 4322 5754 5444 4333 3433 2421 2310 4230 5533 3133 2553 3332 1020 2101 3335 6554 4444 5531 2111 1101 3211 4454	mber 2475 3255 3335 2456 3354 4365 3322 2235 0001 1355 2213 1134 1110 3213 0000 1143 4263 3476 2234 1024 0244 1248 4254	32 27 25 38 32 31 24 21 7 23 24 19 18 20 3 13 29 40 27 20 12 13 22 32	7753 5223 3333 3221 3211 1111 1110 3223 2322 3310 1210 3221 4454 3633 3443 3232 3211 1201 3223 6453 4543 3213 2232	3545 3344 3236 0353 1345 1204 2456 3334 1053 0003 0243 1225 3366 3577 2465 3365 1043 1153 1100 4355 3665 3476 1135 2144	26 26 19 20 11 20 23 18 10 13 18 35 37 31 27 15 17 6 27 38 36 19 20	Noves 4322 5322 4423 3432 2233 2211 2210 4100 4010 6664 5663 4333 3221 2322 4422 6532 6543 2311 4433 1110 2000 0012 3445 5654	mber 2345 3465 3123 3265 3243 1134 0001 0002 1336 5366 3244 0102 2555 2221 3334 2233 1123 1101 2000 3155 4354	25 30 22 28 22 15 6 7 18 42 39 25 11 26 24 23 31 17 21 6 4 17 32 37	2433 3321 3321 2210 1102 6545 6554 5655 3331 4633 5654 4754 5433 5534 9976 4433 3221 4433 3221 4433 4445 6443 6545 5555 4354 4443	3245 2232 1234 0143 1323 6465 4455 4464 2447 4557 3247 4676 2225 7778 6675 2355 2353 3436 4344 5666 3555 3356 4543 4554	18 19 13 13 13 41 38 39 27 37 36 43 26 46 55 29 21 30 32 40 38 37 32 40 38 37 32 33
01 02 03 04 05 06 07 08 09 10 11 12 13 14 15 16 17 18 19 20 21 22 23 24 25	3422 1011 2101 2221 5753 5443 5333 3232 2110 4312 0101 3444 4444 1212 3433 3321 2300 2300 2210 3100 3221 2212 1111 4541	3222 0223 1103 3357 3256 2346 3314 1025 0134 3564 2265 4323 2100 4545 2225 1111 1111 0023 1005 0001 0004 1000 3325 2235	20 10 9 25 36 31 25 18 12 28 17 27 19 24 24 13 13 8 10 11 5 12 8 17 26	$\begin{array}{c} 5763\\ 4543\\ 4332\\ 4200\\ 5420\\ 3221\\ 2575\\ 5443\\ 3633\\ 2210\\ 4332\\ 4432\\ 3000\\ 3001\\ 2200\\ 4100\\ 1121\\ 4544\\ 2212\\ 5732\\ 5334\\ 5445\\ 5441\\ 4221\\ 4110\\ \end{array}$	3315 3236 1135 0011 0013 1101 5566 4444 2236 2126 2233 2324 0014 1121 0115 0000 0125 1224 5667 3346 2547 5655 1134 2455 1012	30 22 8 15 11 41 32 28 16 22 24 8 9 11 5 13 26 31 33 39 23 25 10	Septe 6224 4422 4322 5754 5444 4333 3433 2421 2310 4230 5533 3133 2553 3332 1020 2101 3335 6554 4444 5531 2111 1101 3211 4454 5334	mber 2475 3255 3335 2456 3354 4365 3322 2235 0001 1355 2213 1134 1110 3213 0000 1143 4263 3476 2234 1024 0244 1248 4254 4235	32 27 25 38 32 31 24 21 7 23 24 19 18 20 3 13 29 40 27 20 12 13 22 32 29	7753 5223 3333 3221 3211 1111 1110 3223 2322 3310 1210 3221 4454 3633 3443 3232 3211 1201 3223 6453 4543 3213 2232 3322	3545 3344 3236 0353 1345 1204 2456 3334 1053 0003 0243 1225 3366 3577 2465 3365 1043 1153 1100 4355 3665 3476 1135 2144 2223	26 26 19 20 11 20 23 18 10 13 18 35 37 31 27 15 17 6 27 38 36 19 20 19	Noves 4322 5322 4423 3432 2233 2211 2210 4100 4010 6664 5663 4333 3221 2322 4422 6532 6543 2311 4433 1110 2000 0012 3445 5654 4433	mber 2345 3465 3123 3265 3243 1134 0001 0002 1336 5366 3244 0102 2555 2221 3334 2233 1123 1101 2000 3155 4354 4364 3475	25 30 22 28 22 15 6 7 18 42 39 25 11 26 24 23 31 17 21 6 4 17 32 37 33	$\begin{array}{c} 2433\\ 3321\\ 3321\\ 2210\\ 1102\\ 6545\\ 6554\\ 5655\\ 3331\\ 4633\\ 5654\\ 4754\\ 5433\\ 5534\\ 9976\\ 4433\\ 3221\\ 4433\\ 3221\\ 4433\\ 4445\\ 6443\\ 6545\\ 5555\\ 4354\\ 4443\\ 5532\\ \end{array}$	3245 2232 1234 0143 1323 6465 4455 4464 2447 4557 3247 4676 2225 7778 6675 2355 2353 3436 4344 5666 3555 3356 4543 4554 4344	18 19 13 13 13 41 38 39 27 37 36 43 26 46 55 29 21 30 32 40 38 37 32 40 38 37 32 33 30
$\begin{array}{c} 0\\ 0\\ 0\\ 0\\ 0\\ 0\\ 0\\ 0\\ 0\\ 0\\ 0\\ 0\\ 0\\ $	3422 1011 2101 2221 5753 5443 5333 3232 2110 4312 0101 3444 4444 1212 3433 3321 2300 2300 2210 3100 3221 2212 1111 4541 6211	3222 0223 1103 3357 3256 2346 3314 1025 0134 3564 2265 4323 2100 4545 2225 1111 1111 0023 1005 0001 0004 1000 3325 2235 2300	20 10 9 25 36 31 25 18 12 28 17 27 19 24 24 13 13 8 10 11 5 12 8 17 26 15	$\begin{array}{r} 5763\\ 4543\\ 4332\\ 4200\\ 5420\\ 3221\\ 2575\\ 5443\\ 3633\\ 2210\\ 4332\\ 4432\\ 3000\\ 3001\\ 2200\\ 4100\\ 1121\\ 4544\\ 2212\\ 5732\\ 5334\\ 5445\\ 5441\\ 4221\\ 4110\\ 3000\\ \end{array}$	3315 3236 1135 0011 0013 1101 5566 4444 2236 2126 2233 2324 0014 1121 0115 0000 0125 1224 5667 3346 2547 5655 1134 2455 1012 2045	30 22 8 15 11 41 32 28 16 22 24 8 9 11 5 13 26 31 33 39 23 25 10 14	Septe 6224 4422 4322 5754 5444 4333 3433 2421 2310 4230 5533 3133 2553 3332 1020 2101 3335 6554 4444 5531 2111 1101 3211 4454 5334 4532	mber 2475 3255 3335 2456 3354 4365 3322 2235 0001 1355 2213 1134 1110 3213 0000 1143 4263 3476 2234 1024 0244 1248 4254 4235 2355	32 27 25 38 32 31 24 21 7 23 24 19 18 20 3 13 29 40 27 20 12 13 22 32 29 29	7753 5223 3333 3221 3211 1111 1110 3223 2322 3310 1210 3221 4454 3633 3443 3232 3211 1201 3223 6453 4543 3213 2232 3322 2212	3545 3344 3236 0353 1345 1204 2456 3334 1053 0003 0243 1225 3366 3577 2465 3365 1043 1153 1100 4355 3665 3476 1135 2144 2223 1221	26 26 19 20 11 20 23 18 10 13 18 35 37 31 27 15 17 6 27 38 36 19 20 19 13	Noves 4322 5322 4423 3432 2233 2211 2210 4100 4010 6664 5663 4333 3221 2322 4422 6532 6543 2311 4433 1110 2000 0012 3445 5654 4433 5434	mber 2345 3465 3123 3265 3243 1134 0001 0002 1336 5366 3244 0102 2555 2221 3334 2233 1123 1101 2000 3155 4354 4364 3475 3366	25 30 22 28 22 15 6 7 18 42 39 25 11 26 24 23 31 17 21 6 4 17 32 37 33 34	2433 3321 3321 2210 1102 6545 6554 5655 3331 4633 5654 4754 5433 5534 9976 4433 3221 4433 3221 4433 4445 6443 6545 5555 4354 4443 5532 3432	3245 2232 1234 0143 1323 6465 4455 4464 2447 4557 3247 4676 2225 7778 6675 2355 2353 3436 4344 5666 3555 3356 4543 4554 4344 3222	18 19 13 13 13 41 38 39 27 37 36 43 26 46 55 29 21 30 32 40 38 37 32 40 38 37 32 33 30 21
$\begin{array}{c} 0\\ 0\\ 0\\ 0\\ 0\\ 0\\ 0\\ 0\\ 0\\ 0\\ 0\\ 0\\ 0\\ $	3422 1011 2101 2221 5753 5443 5333 3232 2110 4312 0101 3444 4444 1212 3433 3321 2300 2300 2210 3100 3221 2300 2210 3100 3221 2111 4541 6211 3221	$\begin{array}{c} 3222\\ 3222\\ 0223\\ 1103\\ 3357\\ 3256\\ 2346\\ 3314\\ 1025\\ 0134\\ 3564\\ 2265\\ 4323\\ 2100\\ 4545\\ 2225\\ 1111\\ 1111\\ 0023\\ 1005\\ 0001\\ 0004\\ 1000\\ 3325\\ 2235\\ 2300\\ 2256\\ \end{array}$	20 10 9 25 36 31 25 18 12 28 17 27 19 24 24 13 13 8 10 11 5 12 8 17 26 15 23	$\begin{array}{r} 5763\\ 4543\\ 4332\\ 4200\\ 5420\\ 3221\\ 2575\\ 5443\\ 3633\\ 2210\\ 4332\\ 4432\\ 3000\\ 3001\\ 2200\\ 4100\\ 1121\\ 4544\\ 2212\\ 5732\\ 5334\\ 5445\\ 5441\\ 4221\\ 4110\\ 3000\\ 3312\\ \end{array}$	3315 3236 1135 0011 0013 1101 5566 4444 2236 2126 2233 2324 0014 1121 0115 0000 0125 1224 5667 3346 2547 5655 1134 2455 1012 2045 4435	30 22 8 15 11 41 32 28 16 22 24 8 9 11 5 13 26 31 33 39 23 25 10 14 25	Septe 6224 4422 4322 5754 5444 4333 3433 2421 2310 4230 5533 3133 2553 3332 1020 2101 3335 6554 4444 5531 2111 1101 3211 4454 5334 4532 4322	imber 2475 3255 3335 2456 3354 4365 3322 2235 0001 1355 2213 1134 1110 3213 0000 1143 4263 3476 2234 1024 0244 1248 4254 4235 2355 1213	32 27 25 38 32 31 24 21 7 23 24 19 18 20 3 13 29 40 27 20 12 13 22 32 29 18	7753 5223 3333 3221 3211 1111 1110 3223 2322 3310 1210 3221 4454 3633 3443 3232 3211 1201 3223 6453 4543 3213 2232 3322 2212 3201	3545 3344 3236 0353 1345 1204 2456 3334 1053 0003 0243 1225 3366 3577 2465 3365 1043 1153 1100 4355 3665 3476 1135 2144 2223 1221 0155	26 26 19 20 11 20 23 18 10 13 18 35 37 31 27 15 17 6 27 38 36 19 20 19 13 17	Noves 4322 5322 4423 3432 2233 2211 2210 4100 4010 6664 5663 4333 3221 2322 4422 6532 6543 2311 4433 1110 2000 0012 3445 5654 4433 5434 3434	mber 2345 3465 3123 3265 3243 1134 0001 0002 1336 5366 3244 0102 2555 2221 3334 2233 1101 2000 3155 4354 4364 3475 3366 3463	25 30 22 28 22 15 6 7 18 42 39 25 11 26 24 23 31 17 21 6 4 17 32 37 33 34 30	$\begin{array}{c} 2433\\ 3321\\ 3321\\ 2210\\ 1102\\ 6545\\ 6554\\ 5655\\ 3331\\ 4633\\ 5654\\ 4754\\ 5433\\ 5554\\ 4754\\ 5433\\ 5534\\ 9976\\ 4433\\ 3221\\ 4433\\ 3221\\ 4433\\ 4445\\ 6443\\ 6545\\ 5555\\ 4354\\ 4443\\ 5532\\ 3432\\ 2211\\ \end{array}$	3245 2232 1234 0143 1323 6465 4455 4464 2447 4557 3247 4676 2225 7778 6675 2355 2353 3436 4344 5666 3555 3356 4543 4554 4344 3222 1123	18 19 13 13 13 13 41 38 39 27 37 36 43 26 46 55 29 21 30 32 40 38 37 32 33 30 21 13
$\begin{array}{c} 0\\ 0\\ 0\\ 0\\ 0\\ 0\\ 0\\ 0\\ 0\\ 0\\ 0\\ 0\\ 0\\ $	3422 1011 2101 2221 5753 5443 5333 3232 2110 4312 0101 3444 4444 1212 3433 3321 2300 2300 2210 3100 3221 2300 2210 3100 3221 212 1111 4541 6211 3221 7765	$\begin{array}{c} 3222\\ 3222\\ 0223\\ 1103\\ 3357\\ 3256\\ 2346\\ 3314\\ 1025\\ 0134\\ 3564\\ 2265\\ 4323\\ 2100\\ 4545\\ 2225\\ 1111\\ 1111\\ 0023\\ 1005\\ 0001\\ 0004\\ 1000\\ 3325\\ 2235\\ 2300\\ 2256\\ 2225\\ \end{array}$	20 10 9 25 36 31 25 18 12 28 17 27 19 24 24 13 13 8 10 11 5 12 8 17 26 15 23 36	$\begin{array}{r} 5763\\ 4543\\ 4332\\ 4200\\ 5420\\ 3221\\ 2575\\ 5443\\ 3633\\ 2210\\ 4332\\ 4432\\ 3000\\ 3001\\ 2200\\ 4100\\ 1121\\ 4544\\ 2212\\ 5732\\ 5334\\ 5445\\ 5441\\ 4221\\ 4110\\ 3000\\ 3312\\ 7653\\ \end{array}$	3315 3236 1135 0011 0013 1101 5566 4444 2236 2126 2233 2324 0014 1121 0115 0000 0125 1224 5667 3346 2547 5655 1134 2455 1012 2045 4435 3555	30 22 8 15 11 41 32 28 16 22 24 8 9 11 5 13 26 31 33 39 23 25 10 14 25 39	Septe 6224 4422 4322 5754 5444 4333 3433 2421 2310 4230 5533 3133 2553 3332 1020 2101 3335 6554 4444 5531 2111 1101 3211 4454 5334 4532 3221	mber 2475 3255 3335 2456 3352 2235 0001 1355 2213 1134 1110 3213 0000 1143 4263 3476 2234 1023 1024 0244 1248 4255 2355 1213 2035	32 27 25 38 32 31 24 21 7 23 24 19 18 20 3 13 29 40 27 20 12 13 22 32 29 29 18 17	7753 5223 3333 3221 3211 1111 1110 3223 2322 3310 1210 3221 4454 3633 3443 3232 3211 1201 3223 6453 4543 3213 2232 3322 2212 3201 3333	3545 3344 3236 0353 1345 1204 2456 3334 1053 0003 0243 1225 3366 3577 2465 3365 1043 1153 1100 4355 3665 3476 1135 2144 2223 1221 0155 4456	26 26 19 20 11 20 23 18 10 13 18 35 37 31 27 15 17 6 27 38 36 19 20 19 13 17 31	Noves 4322 5322 4423 3432 2233 2211 2210 4100 4010 6664 5663 4333 3221 2322 4422 6532 6543 2311 4433 1110 2000 0012 3445 5654 4433 5434 3434 4423	mber 2345 3465 3123 3265 3243 1134 0001 0002 1336 5366 3244 0102 2555 2221 3334 2233 1101 2000 3155 4354 4364 3475 3366 3463 3324	25 30 22 28 22 15 6 7 18 42 39 25 11 26 24 23 31 17 21 6 4 17 32 37 33 34 30 25	$\begin{array}{c} 2433\\ 3321\\ 3321\\ 2210\\ 1102\\ 6545\\ 6554\\ 5655\\ 3331\\ 4633\\ 5654\\ 4754\\ 5433\\ 5554\\ 4754\\ 5433\\ 5534\\ 9976\\ 4433\\ 3221\\ 4433\\ 3221\\ 4433\\ 4445\\ 6443\\ 6545\\ 5555\\ 4354\\ 4443\\ 5532\\ 3432\\ 2211\\ 2100\\ \end{array}$	3245 2232 1234 0143 1323 6465 4455 4464 2447 4557 3247 4676 2225 7778 6675 2355 2353 3436 4344 5666 3555 3356 4543 4554 4344 3222 1123 1234	18 19 13 13 13 13 13 13 13 13 13 13 13 38 26 46 55 29 21 30 32 40 38 37 32 33 30 21 13 13
$\begin{array}{c} 0\\ 0\\ 0\\ 0\\ 0\\ 0\\ 0\\ 0\\ 0\\ 0\\ 0\\ 0\\ 0\\ $	3422 1011 2101 2221 5753 5443 5333 3232 2110 4312 0101 3444 4444 1212 3433 3321 2300 2300 2210 3100 3221 2300 2210 3100 3221 212 1111 4541 6211 3221 545 5323	$\begin{array}{c} 3222\\ 0223\\ 1103\\ 3357\\ 3256\\ 2346\\ 3314\\ 1025\\ 0134\\ 3564\\ 2265\\ 4323\\ 2100\\ 4545\\ 2225\\ 1111\\ 1111\\ 0023\\ 1005\\ 0001\\ 0004\\ 1000\\ 3325\\ 2235\\ 2300\\ 2256\\ 2225\\ 2111\\ \end{array}$	20 10 9 25 36 31 25 18 12 28 17 27 19 24 24 13 13 8 10 11 5 12 8 17 26 15 23 36 15	$\begin{array}{c} 5763\\ 4543\\ 4332\\ 4200\\ 5420\\ 3221\\ 2575\\ 5443\\ 3633\\ 2210\\ 4332\\ 4432\\ 3000\\ 3001\\ 2200\\ 4100\\ 1121\\ 4544\\ 2212\\ 5732\\ 5334\\ 5445\\ 5441\\ 4221\\ 4110\\ 3000\\ 3312\\ 7653\\ 5434\\ \end{array}$	3315 3236 1135 0011 0013 1101 5566 4444 2236 2126 2233 2324 0014 1121 0115 0000 0125 1224 5667 3346 2547 5655 1134 2455 1012 2045 4435 3555 2232	30 22 8 15 11 41 32 28 16 22 24 8 9 11 5 13 26 31 33 39 23 25 10 14 25 39 25	Septe 6224 4422 4322 5754 5444 4333 3433 2421 2310 4230 5533 3133 2553 3332 1020 2101 3335 6554 4444 5531 2111 1101 3211 4454 5334 4532 3211 5010	mber 2475 3255 3335 2456 3352 2235 0001 1355 2213 1134 1110 3213 0000 1143 4263 3476 2234 1024 0244 1248 4254 4235 2355 1213 2035 1243	32 27 25 38 32 31 24 21 7 23 24 19 18 20 3 13 29 40 27 20 12 13 22 32 29 29 18 17 16	7753 5223 3333 3221 1111 1110 3223 2322 3310 1210 3221 4454 3633 3443 3232 3211 1201 3223 6453 4543 3213 2232 3322 2212 3201 3333 5544	$\begin{array}{r} 3545\\ 3344\\ 3236\\ 0353\\ 1345\\ 1204\\ 2456\\ 3334\\ 1053\\ 0003\\ 0243\\ 1225\\ 3366\\ 3577\\ 2465\\ 3365\\ 1043\\ 1153\\ 1100\\ 4355\\ 3476\\ 1135\\ 2144\\ 2223\\ 1221\\ 0155\\ 4456\\ 4466\\ \end{array}$	26 26 19 20 11 20 23 18 10 13 18 35 37 31 27 15 17 6 27 38 36 19 20 19 13 17 31 38	Noves 4322 5322 4423 3432 2233 2211 2210 4100 4010 6664 5663 4333 3221 2322 4422 6532 6543 2311 4433 1110 2000 0012 3445 5654 4433 5434 3434 4423	mber 2345 3465 3123 3265 3243 1134 0001 0002 1336 5366 3244 0102 2555 2221 3334 2233 1101 2000 3155 4354 4364 3475 3366 3463 3324 1144	$\begin{array}{c} 25\\ 30\\ 22\\ 28\\ 22\\ 15\\ 6\\ 7\\ 18\\ 42\\ 39\\ 25\\ 11\\ 26\\ 24\\ 23\\ 31\\ 17\\ 21\\ 6\\ 4\\ 17\\ 32\\ 37\\ 33\\ 34\\ 30\\ 25\\ 24 \end{array}$	$\begin{array}{c} 2433\\ 3321\\ 3321\\ 2210\\ 1102\\ 6545\\ 6554\\ 5655\\ 3331\\ 4633\\ 5654\\ 4754\\ 5433\\ 5554\\ 4754\\ 5433\\ 5534\\ 9976\\ 4433\\ 3221\\ 4433\\ 4445\\ 6443\\ 6545\\ 5555\\ 4354\\ 4443\\ 5532\\ 3432\\ 2211\\ 2100\\ 3221\\ \end{array}$	3245 2232 1234 0143 1323 6465 4455 4464 2447 4557 3247 4676 2225 7778 6675 2355 2353 3436 4344 5666 3555 3356 4543 4554 4344 3222 1123 1234 0232	18 19 13 13 13 41 38 39 27 37 36 43 26 46 55 29 21 30 32 40 38 37 32 40 38 37 32 30 21 13 13 13 15
$\begin{array}{c} 0\\ 0\\ 0\\ 0\\ 0\\ 0\\ 0\\ 0\\ 0\\ 0\\ 0\\ 0\\ 0\\ $	3422 1011 2101 2221 5753 5443 5333 3232 2110 4312 0101 3444 4444 1212 3433 3321 2300 2300 2210 3100 3221 2300 2210 3100 3221 212 1111 4541 6211 3221 7765	$\begin{array}{c} 3222\\ 3222\\ 0223\\ 1103\\ 3357\\ 3256\\ 2346\\ 3314\\ 1025\\ 0134\\ 3564\\ 2265\\ 4323\\ 2100\\ 4545\\ 2225\\ 1111\\ 1111\\ 0023\\ 1005\\ 0001\\ 0004\\ 1000\\ 3325\\ 2235\\ 2300\\ 2256\\ 2225\\ \end{array}$	20 10 9 25 36 31 25 18 12 28 17 27 19 24 24 13 13 8 10 11 5 12 8 17 26 15 23 36	$\begin{array}{r} 5763\\ 4543\\ 4332\\ 4200\\ 5420\\ 3221\\ 2575\\ 5443\\ 3633\\ 2210\\ 4332\\ 4432\\ 3000\\ 3001\\ 2200\\ 4100\\ 1121\\ 4544\\ 2212\\ 5732\\ 5334\\ 5445\\ 5441\\ 4221\\ 4110\\ 3000\\ 3312\\ 7653\\ \end{array}$	3315 3236 1135 0011 0013 1101 5566 4444 2236 2126 2233 2324 0014 1121 0115 0000 0125 1224 5667 3346 2547 5655 1134 2455 1012 2045 4435 3555	30 22 8 15 11 41 32 28 16 22 24 8 9 11 5 13 26 31 33 39 23 25 10 14 25 39 25 24	Septe 6224 4422 4322 5754 5444 4333 3433 2421 2310 4230 5533 3133 2553 3332 1020 2101 3335 6554 4444 5531 2111 1101 3211 4454 5334 4532 3221	mber 2475 3255 3335 2456 3352 2235 0001 1355 2213 1134 1110 3213 0000 1143 4263 3476 2234 1023 1024 0244 1248 4255 2355 1213 2035	32 27 25 38 32 31 24 21 7 23 24 19 18 20 3 13 29 40 27 20 12 13 22 32 29 29 18 17 16	7753 5223 3333 3221 3211 1111 1110 3223 2322 3310 1210 3221 4454 3633 3443 3232 3211 1201 3223 6453 4543 3213 2232 3322 2212 3201 3333	3545 3344 3236 0353 1345 1204 2456 3334 1053 0003 0243 1225 3366 3577 2465 3365 1043 1153 1100 4355 3665 3476 1135 2144 2223 1221 0155 4456	26 26 19 20 11 20 23 18 10 13 18 35 37 31 27 15 17 6 27 38 36 19 20 19 13 17 31 38 28	Noves 4322 5322 4423 3432 2233 2211 2210 4100 4010 6664 5663 4333 3221 2322 4422 6532 6543 2311 4433 1110 2000 0012 3445 5654 4433 5434 3434 4423	mber 2345 3465 3123 3265 3243 1134 0001 0002 1336 5366 3244 0102 2555 2221 3334 2233 1101 2000 3155 4364 3475 3366 3463 3224 1144 6544	$\begin{array}{c} 25\\ 30\\ 22\\ 28\\ 22\\ 15\\ 6\\ 7\\ 18\\ 42\\ 39\\ 25\\ 11\\ 26\\ 24\\ 23\\ 31\\ 17\\ 21\\ 6\\ 4\\ 17\\ 32\\ 37\\ 33\\ 34\\ 30\\ 25\\ 24 \end{array}$	$\begin{array}{c} 2433\\ 3321\\ 3321\\ 2210\\ 1102\\ 6545\\ 6554\\ 5655\\ 3331\\ 4633\\ 5654\\ 4754\\ 5433\\ 5554\\ 4754\\ 5433\\ 5534\\ 9976\\ 4433\\ 3221\\ 4433\\ 3221\\ 4433\\ 4445\\ 6443\\ 6545\\ 5555\\ 4354\\ 4443\\ 5532\\ 3432\\ 2211\\ 2100\\ \end{array}$	3245 2232 1234 0143 1323 6465 4455 4464 2447 4557 3247 4676 2225 7778 6675 2355 2353 3436 4344 5666 3555 3356 4543 4554 4344 3222 1123 1234	18 19 13 13 13 41 38 39 27 37 36 43 26 46 55 29 21 30 32 40 38 37 32 40 38 37 32 30 21 13 13 13 15

Table 9.6. K indices and daily K sums measured at Mawson in 2006.







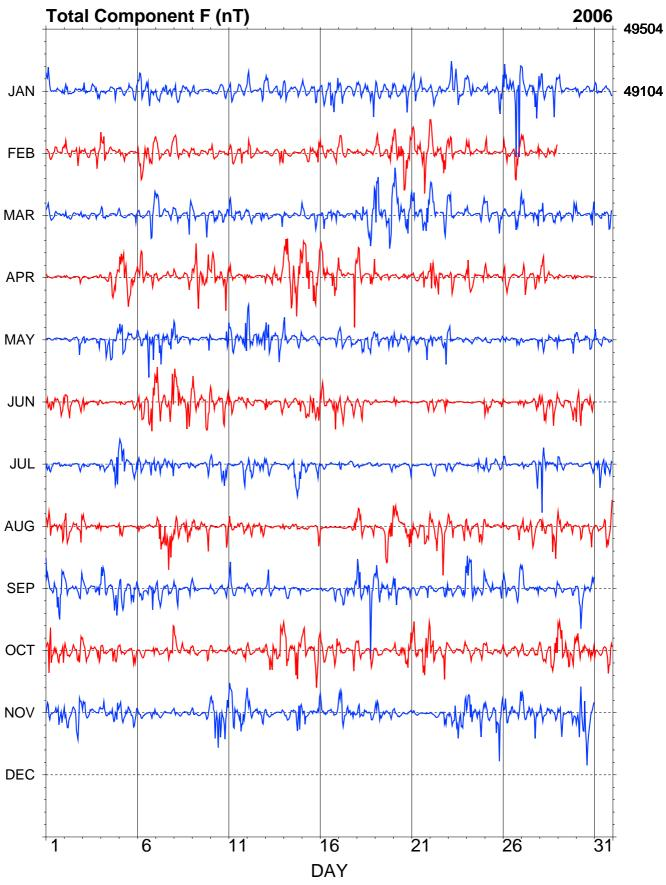


Figure 9.3. Hourly mean values in X, Y, Z and F measured at Mawson.

10. Repeat stations

Geoscience Australia maintains a network of fifteen repeat stations throughout Australia, its offshore islands, and the southwest Pacific region. The repeat stations are usually occupied at intervals of about two years to determine the secular variation of the magnetic field. During each three-to-four day repeat station occupation the magnetic field is monitored continuously with portable on-site three-component and total-field magnetic variometers.

Variometers

The variometers used during 2006 are described in Table 10.1.

The magnetometers, acquisition and recording system were all powered by either 12 V DC batteries and solar panels or 240 V AC mains power, depending on the location. Preliminary data processing and analysis were done on-site using a laptop computer.

3-component variometer:	Narod
Serial number:	2506-1
Type:	ring-core fluxgate
Orientation:	NW, NE, Z
Acquisition interval:	1 s
Resolution:	0.01 nT
Total-field variometer:	GEM Systems GSM-90
Serial number:	801882/81315
Type:	Overhauser effect
Acquisition interval:	10 s
Resolution:	0.01 nT
Data acquisition system:	GDAP: PC-104 computer, QNX OS
Timing:	Garmin GPS clock

 Table 10.1.
 Magnetic variometers.

Absolute instruments

The principal absolute magnetometers used at repeat stations and their adopted corrections for 2006 are described in Table 10.2. The GSM-90 was also used for total field surveys around each station.

DI fluxgate:	DMI
Serial number:	DI0050
Theodolite:	Zeiss 020B
Serial number:	308887
Resolution:	0.1'
D correction:	-0.2'
I correction:	-0.2'
Total-field magnetometer:	GEM Systems GSM-90
Serial number:	810881/31960
Type:	Overhauser effect
Resolution:	0.01 nT
Correction:	0.0 nT

 Table 10.2.
 Absolute magnetometers and their adopted corrections for 2006.

Operations

The variometer recordings were calibrated to observatory standard with a campaign of absolute magnetic observations made during each station occupation. Usually about 24 sets of absolute

observations are made on the primary repeat station during the three days of the occupations. Vector field differences between the primary and secondary stations at each site were also measured. Azimuths to prominent features from both primary and secondary stations were checked and total-field gradient surveys around each station were undertaken.

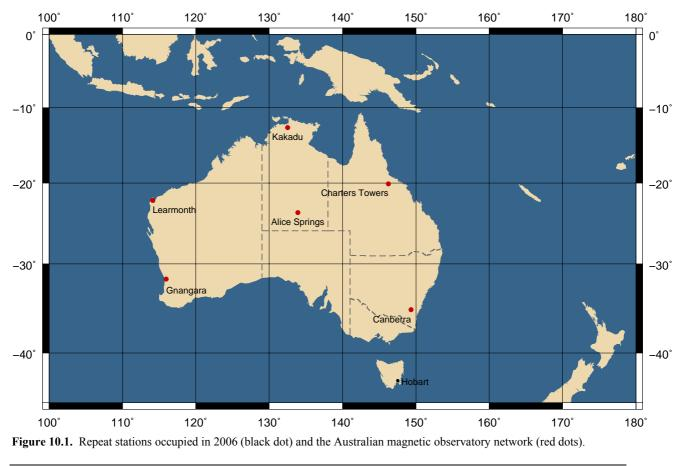
The normal or quiet level of the magnetic field at each repeat station was determined by analysing the calibrated on-site variometer record with reference to the quiet level of the magnetic field derived from a three month period of suitable observatory data.

The average annual rate of change of the field over the time between station occupations was determined by first differences between the adopted normal field values at the repeat station and the adopted normal field value from the previous occupation of the station.

Station occupations

The repeat station at Hobart (HOB) was re-occupied in January 2006. Figure 10.1 shows the location of the repeat station and the Australian permanent magnetic observatories.

The adopted normal field values at the time of the 2006 occupation and the average secular variation over the interval between the two most recent occupations for the station are shown in Tables 10.3 and 10.4. All available data from Hobart are plotted in Figure 10.2.



Station (site)	Date		D		Ι	н	Х	Y	Z	F
		(°	')	(°	')	(nT)	(nT)	(nT)	(nT)	(nT)
Hobart (H)	2006-01-17	14	48.0	-72	42.3	18426	17815	4707	-59179	61981
Table 10.2 A	danted main field		1	man of at	ation as	aunotiona				
Table 10.5. A	dopted main field	values	s at the ti	me of st	ation oc	cupations.				
Table 10.3. A	dopted main field	values	s at the ti	me of st	ation oc	cupations.				
Station (site)	Last occupation						ΔΧ	ΔΥ	ΔZ	ΔF
	*	n /				*	ΔX (nT/yr)	ΔY (nT/yr)	ΔZ (nT/yr)	ΔF (nT/yr)

Table 10.4. Average secular variation between the two most recent occupations.

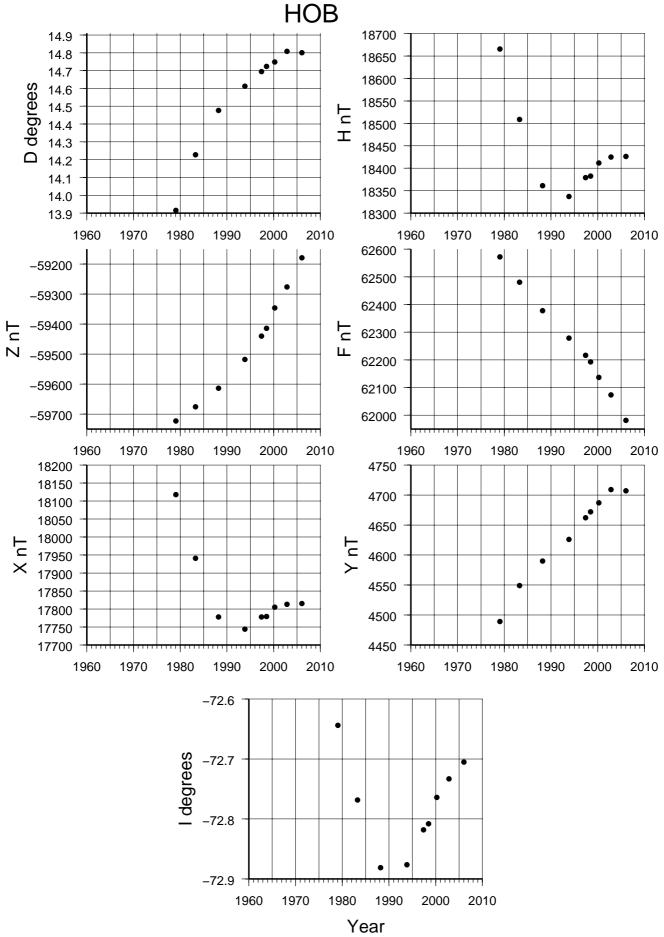


Figure 10.2. Adopted main-field values at time of station occupations.

Appendix A. Data losses

Date	Channel	Interval (hh:mm)	Data loss (minutes)
2006-01-06	XYZ	22:32 - 23:50	79
	F	22:33 - 23:50	78

Table A.1. Kakadu data losses.

Date	Channel	Interval (hh:mm)	Data loss (minutes)
2006-01-09	XYZ	00:03 - 23:36	1414
	F	00:04 - 23:36	1413
2006-01-11	XYZ	05:13 - 05:15	3
	F	05:14 - 05:15	2
2006-01-12	XYZ	01:01 - 01:03	3
	F	01:02 - 01:03	2
2006-01-24	F	04:05 - 04:10	6
2006-04-04	XYZ	03:09 - 23:59	1251
	F	03:10 - 23:59	1250
2006-04-05	XYZF	00:00 - 23:59	1440
2006-04-06	XYZF	00:00 - 23:59	1440
2006-04-07	XYZ	00:00 - 04:20	261
	F	00:00 - 04:19	260
2006-05-03	XYZ	06:58 - 07:08	11
	F	06:59 - 07:08	10
	XYZ	21:47 - 21:51	5

 Table A.2.
 Charters Towers data losses.

Date	Channel	Interval	Data loss
Date	Channel	(hh:mm)	(minutes)
2006 01 11	F	()	()
2006-01-11	-	08:14 - 08:14	1
2006-02-06	XYZ	22:55 - 23:59	65
2006-02-07	XYZ	00:00 - 06:35	396
2006-03-04	F	15:43 - 15:56	14
2006-03-16	F	19:57 - 19:57	1
2006-03-27	F	01:43 - 04:37	175
	F	04:41 - 23:59	1159
2006-03-28	F	00:00 - 23:59	1440
2006-03-29	XYZ	06:51 - 06:53	3
	XYZ	06:56 - 06:58	3
	F	00:00 - 23:59	1440
2006-03-30	F	00:00 - 23:59	1440
2006-03-31	F	00:00 - 23:59	1440
	XYZ	00:44 - 00:46	3
2006-04-01	F	00:00 - 23:59	1440
2006-04-02	F	00:00 - 23:59	1440
2006-04-03	F	00:00 - 23:59	1440
2006-04-04	F	00:00 - 23:59	1440
2006-04-05	F	00:00 - 23:59	1440
2006-04-06	F	00:00 - 23:59	1440
2006-04-07	F	00:00 - 23:59	1440
2006-04-08	F	00:00 - 23:59	1440
2006-04-09	F	00:00 - 23:59	1440
2006-04-10	F	00:00 - 04:54	295
	F	20:53 - 23:59	187
2006-04-11	F	00:00 - 03:22	203
	F	03:25 - 03:26	2
	F	19:24 - 23:59	276
2006-04-12	F	00:00 - 04:29	270
2006-05-18	F	02:47 - 03:40	54
	XYZ	02:40 - 03:40	61
2006-07-14	XYZ	01:46 - 01:50	5
	XYZ	05:03 - 05:05	3
	F	01:47 - 01:47	1
	F	01:49 - 01:50	2
	-		—

	F	05:04 - 05:05	2
2006-07-26	F	00:09 - 02:04	116
	XYZ	00:00 - 02:05	126
2006-08-03	F	08:32 - 08:32	1
2006-10-09	F	02:27 - 02:27	1
2006-11-06	F	01:14 - 01:41	28
	XYZ	01:10 - 01:45	36
2006-11-14	F	08:31 - 08:31	1
2006-11-22	F	06:05 - 06:14	10
2006-11-23	F	01:01 - 23:23	1343
	XYZ	01:00 - 23:59	1380
	F	23:29 - 23:59	31
2006-11-24	F	00:00 - 09:00	541
	XYZ	00:00 - 09:00	541
2006-12-30	F	05:44 - 05:45	2
	XYZ	05:43 - 05:46	4

 Table A.3.
 Learmonth data losses.

Date	Channel	Interval	Data loss
		(hh:mm)	(minutes)
2006-01-04	F	10:59 - 10:59	1
2006-01-13	F	07:39 - 07:39	1
2006-01-18	F	18:03 - 18:03	1
2006-01-23	F	17:09 - 17:09	1
2006-01-24	F	06:00 - 06:00	1
2006-01-25	F	15:47 - 15:47	1
	F	17:27 - 17:27	1
	F	21:02 - 21:02	1
2006-01-26	F	18:31 - 18:31	1
2006-01-27	F	23:12 - 23:12	1
2006-01-29	F	11:04 - 11:04	1
	F	12:07 - 12:07	1
	F	12:40 - 12:40	1
2006-01-31	F	12:39 - 12:39	1
2006-02-17	F	05:18 - 05:18	1
	F	06:32 - 06:32	1
2006-02-18	F	06:09 - 06:09	1
2006-03-10	F	20:43 - 20:43	1
	F	23:20 - 23:20	1
2006-03-11	F	04:10 - 04:10	1
2006-03-25	F	14:59 - 16:00	62
2006-04-02	F	05:06 - 05:47	42
2006-04-20	F	05:24 - 05:24	1
	XYZ	05:25 - 05:36	12
	F	05:35 - 05:48	14
	XYZ	05:53 - 05:57	5
	F	05:54 - 05:54	1
2006-07-20	XYZ	01:31 - 01:33	3
	F	01:32 - 01:32	1
2006-10-09 Table A.4. Al	F	04:36 - 04:36	1

 Table A.4.
 Alice Springs data losses.

Date	Channel	Interval (hh:mm)	Data loss (minutes)
2006-01-03	F	18:30 - 18:30	1
2006-01-05	F	02:31 - 02:31	1
2006-01-17	F	22:05 - 22:05	1
2006-01-26	XYZ	02:11 - 02:21	11
	F	02:12 - 02:15	4
	F	02:17 - 02:20	4
	XYZ	07:34 - 07:39	6
	F	07:35 - 07:38	4
	XYZ	08:26 - 23:59	934

	F	08:27 - 23:59	933	2006-06-21	XYZ	00:00 - 23:59	1440
2006-01-27	XYZ	00:00 - 04:41	282		F	00:00 - 23:59	1440
2000 01 27	F	00:00 - 04:33	274	2006 06 22	XYZ	00:00 - 05:10	311
				2006-06-22			
2006-02-02	XYZ	02:19 - 02:53	35		F	00:00 - 05:09	310
	F	02:25 - 02:42	18	2006-06-28	F	02:53 - 02:53	1
	F	14:02 - 14:02	1	2006-07-11	F	04:00 - 04:00	1
2006-02-06	F	01:18 - 01:20	3	2006-07-30	F	08:18 - 08:18	1
	F	06:16 - 06:16	1	2006-08-01	F	22:13 - 22:13	1
	F	07:07 - 07:07	1	2006-08-06	F	05:01 - 05:01	1
	F	17:37 - 17:37	1	2006-08-07	F	20:43 - 20:43	1
2006-02-08	F	09:28 - 09:28	1	2006-08-12	XYZ	03:16 - 03:21	6
2006-02-11	F	07:57 - 09:28	1		F	03:17 - 03:20	4
			-	2006 00 12			
2006-02-13	F	23:48 - 23:48	1	2006-08-13	XYZ	05:58 - 06:03	6
2006-02-14	F	13:10 - 13:10	1		F	05:59 - 06:02	4
2006-02-19	F	01:44 - 01:44	1		XYZ	20:35 - 23:59	205
2006-02-20	F	06:55 - 06:55	1		F	20:36 - 23:59	204
2006-02-21	F	06:28 - 06:28	1	2006-08-14	XYZ	00:00 - 23:59	1440
	F	06:57 - 06:57	1		F	00:00 - 23:59	1440
	F	09:19 - 09:19	1	2006-08-15	XYZ	00:00 - 06:18	379
			-	2000-08-13			
2006-02-25	F	03:08 - 03:08	1		F	00:00 - 06:17	378
2006-02-27	F	19:32 - 19:32	1	2006-08-18	F	07:34 - 07:34	1
2006-03-03	F	15:22 - 15:22	1	2006-08-21	XYZ	03:45 - 03:46	2
2000-03-03							
	XYZ	19:00 - 19:05	6	2006-08-23	F	01:29 - 01:29	1
	F	19:01 - 19:05	5	2006-08-25	F	16:16 - 16:16	1
	XYZ	21:39 - 21:44	6	2006-09-05	XYZ	02:41 - 02:42	2
				2000-09-03			
	F	21:40 - 21:43	4		F	02:42 - 02:42	1
	XYZ	23:17 - 23:59	43	2006-09-25	F	03:44 - 03:44	1
	F	23:18 - 23:59	42	2006-09-30	F	08:16 - 08:16	1
2006 02 04							-
2006-03-04	XYZ	00:00 - 23:59	1440	2006-10-03	F	11:33 - 11:33	1
	F	00:00 - 23:59	1440	2006-10-16	F	18:38 - 18:38	1
2006-03-05	XYZ	00:00 - 23:59	1440	2006-10-17	F	16:24 - 16:24	1
2000 05 05							1
	F	00:00 - 23:59	1440	2006-10-18	F	03:27 - 03:27	-
2006-03-06	XYZ	00:00 - 23:59	1440	2006-10-23	F	22:41 - 22:41	1
	F	00:00 - 23:59	1440	2006-10-24	F	04:46 - 04:46	1
2006-03-07	F	00:00 - 06:54	415	2006-10-28	F	05:34 - 05:34	1
2000-05-07				2000-10-20			-
	F	07:04 - 07:04	1		F	05:49 - 05:49	1
2006-03-08	F	07:58 - 07:58	1		F	07:00 - 07:00	1
2006-03-09	F	18:07 - 18:07	1	2006-11-03	F	03:15 - 03:15	1
	F	17:25 - 17:25					1
			1	2006-11-04	F	09:48 - 09:48	-
2006-03-11					F	01:19 - 01:19	1
2006-03-11 2006-03-12	F	06:40 - 06:40	1	2006-11-17	1		
2006-03-12	F	06:40 - 06:40	1				3
2006-03-12 2006-03-13	F F	06:40 - 06:40 19:17 - 19:17	1	2006-11-17 2006-11-20	XYZ	05:26 - 05:28	3
2006-03-12	F F F	06:40 - 06:40 19:17 - 19:17 03:53 - 03:53	-	2006-11-20	XYZ F	05:26 - 05:28 05:27 - 05:27	3
2006-03-12 2006-03-13	F F	06:40 - 06:40 19:17 - 19:17	1		XYZ	05:26 - 05:28	
2006-03-12 2006-03-13 2006-03-18	F F F	06:40 - 06:40 19:17 - 19:17 03:53 - 03:53 09:55 - 09:55	1 1 1	2006-11-20	XYZ F F	05:26 - 05:28 05:27 - 05:27 02:50 - 02:50	1 1
2006-03-12 2006-03-13 2006-03-18 2006-03-19	F F F F	06:40 - 06:40 19:17 - 19:17 03:53 - 03:53 09:55 - 09:55 10:34 - 10:34	1 1 1 1	2006-11-20 2006-11-29	XYZ F F F	05:26 - 05:28 05:27 - 05:27 02:50 - 02:50 10:17 - 10:17	1 1 1
2006-03-12 2006-03-13 2006-03-18 2006-03-19 2006-03-28	F F F F F	06:40 - 06:40 19:17 - 19:17 03:53 - 03:53 09:55 - 09:55 10:34 - 10:34 01:22 - 01:22	1 1 1 1 1	2006-11-20	XYZ F F F F	05:26 - 05:28 05:27 - 05:27 02:50 - 02:50 10:17 - 10:17 08:11 - 08:11	1 1 1 1
2006-03-12 2006-03-13 2006-03-18 2006-03-19	F F F F	06:40 - 06:40 19:17 - 19:17 03:53 - 03:53 09:55 - 09:55 10:34 - 10:34	1 1 1 1	2006-11-20 2006-11-29	XYZ F F F	05:26 - 05:28 05:27 - 05:27 02:50 - 02:50 10:17 - 10:17	1 1 1
2006-03-12 2006-03-13 2006-03-18 2006-03-19 2006-03-28	F F F F F F	06:40 - 06:40 19:17 - 19:17 03:53 - 03:53 09:55 - 09:55 10:34 - 10:34 01:22 - 01:22 03:54 - 03:54	1 1 1 1 1 1	2006-11-20 2006-11-29 2006-12-05	XYZ F F F F F	05:26 - 05:28 05:27 - 05:27 02:50 - 02:50 10:17 - 10:17 08:11 - 08:11	1 1 1 1
2006-03-12 2006-03-13 2006-03-18 2006-03-19 2006-03-28 2006-03-31	F F F F F F XYZ	06:40 - 06:40 19:17 - 19:17 03:53 - 03:53 09:55 - 09:55 10:34 - 10:34 01:22 - 01:22 03:54 - 03:54 15:55 - 23:59	1 1 1 1 1 1 485	2006-11-20 2006-11-29	XYZ F F F F F F	05:26 - 05:28 05:27 - 05:27 02:50 - 02:50 10:17 - 10:17 08:11 - 08:11 10:44 - 10:44 09:01 - 09:01	1 1 1 1
2006-03-12 2006-03-13 2006-03-18 2006-03-19 2006-03-28 2006-03-31 2006-04-02	F F F F F XYZ F	06:40 - 06:40 19:17 - 19:17 03:53 - 03:53 09:55 - 09:55 10:34 - 10:34 01:22 - 01:22 03:54 - 03:54 15:55 - 23:59 15:56 - 23:59	1 1 1 1 1 485 484	2006-11-20 2006-11-29 2006-12-05 2006-12-15	XYZ F F F F F F F	05:26 - 05:28 05:27 - 05:27 02:50 - 02:50 10:17 - 10:17 08:11 - 08:11 10:44 - 10:44 09:01 - 09:01 19:32 - 19:32	1 1 1 1
2006-03-12 2006-03-13 2006-03-18 2006-03-19 2006-03-28 2006-03-31	F F F F F XYZ F XYZ	06:40 - 06:40 19:17 - 19:17 03:53 - 03:53 09:55 - 09:55 10:34 - 10:34 01:22 - 01:22 03:54 - 03:54 15:55 - 23:59 15:56 - 23:59 00:00 - 23:59	1 1 1 1 1 485 484 1440	2006-11-20 2006-11-29 2006-12-05 2006-12-15 2006-12-17	XYZ F F F F F F F	05:26 - 05:28 05:27 - 05:27 02:50 - 02:50 10:17 - 10:17 08:11 - 08:11 10:44 - 10:44 09:01 - 09:01 19:32 - 19:32 10:52 - 10:52	1 1 1 1 1 1 1 1
2006-03-12 2006-03-13 2006-03-18 2006-03-19 2006-03-28 2006-03-31 2006-04-02	F F F F F XYZ F	06:40 - 06:40 19:17 - 19:17 03:53 - 03:53 09:55 - 09:55 10:34 - 10:34 01:22 - 01:22 03:54 - 03:54 15:55 - 23:59 15:56 - 23:59	1 1 1 1 1 485 484	2006-11-20 2006-11-29 2006-12-05 2006-12-15	XYZ F F F F F F F	05:26 - 05:28 05:27 - 05:27 02:50 - 02:50 10:17 - 10:17 08:11 - 08:11 10:44 - 10:44 09:01 - 09:01 19:32 - 19:32	1 1 1 1
2006-03-12 2006-03-13 2006-03-18 2006-03-19 2006-03-28 2006-03-31 2006-04-02 2006-04-03	F F F F F XYZ F XYZ F	06:40 - 06:40 19:17 - 19:17 03:53 - 03:53 09:55 - 09:55 10:34 - 10:34 01:22 - 01:22 03:54 - 03:54 15:55 - 23:59 15:56 - 23:59 00:00 - 23:59	$ \begin{array}{c} 1 \\ 1 \\ 1 \\ 1 \\ 485 \\ 484 \\ 1440 \\ 140 \\ $	2006-11-20 2006-11-29 2006-12-05 2006-12-15 2006-12-17 2006-12-25	XYZ F F F F F F F F	05:26 - 05:28 05:27 - 05:27 02:50 - 02:50 10:17 - 10:17 08:11 - 08:11 10:44 - 10:44 09:01 - 09:01 19:32 - 19:32 10:52 - 10:52 14:01 - 14:01	1 1 1 1 1 1 1 1 1
2006-03-12 2006-03-13 2006-03-18 2006-03-19 2006-03-28 2006-03-31 2006-04-02	F F F F F XYZ F XYZ F XYZ	06:40 - 06:40 19:17 - 19:17 03:53 - 03:53 09:55 - 09:55 10:34 - 10:34 01:22 - 01:22 03:54 - 03:54 15:55 - 23:59 15:56 - 23:59 00:00 - 23:59 00:00 - 00:22	1 1 1 1 1 485 484 1440 1440 23	2006-11-20 2006-11-29 2006-12-05 2006-12-15 2006-12-17	XYZ F F F F F F F F	05:26 - 05:28 05:27 - 05:27 02:50 - 02:50 10:17 - 10:17 08:11 - 08:11 10:44 - 10:44 09:01 - 09:01 19:32 - 19:32 10:52 - 10:52 14:01 - 14:01 06:37 - 06:37	1 1 1 1 1 1 1 1 1 1 1
2006-03-12 2006-03-13 2006-03-18 2006-03-19 2006-03-28 2006-03-31 2006-04-02 2006-04-03 2006-04-04	F F F F F XYZ F XYZ F XYZ F XYZ F	06:40 - 06:40 19:17 - 19:17 03:53 - 03:53 09:55 - 09:55 10:34 - 10:34 01:22 - 01:22 03:54 - 03:54 15:55 - 23:59 15:56 - 23:59 00:00 - 23:59 00:00 - 00:22 00:00 - 00:21	1 1 1 1 485 484 1440 1440 23 22	2006-11-20 2006-11-29 2006-12-05 2006-12-15 2006-12-17 2006-12-25 2006-12-27	XYZ F F F F F F F F F	05:26 - 05:28 05:27 - 05:27 02:50 - 02:50 10:17 - 10:17 08:11 - 08:11 10:44 - 10:44 09:01 - 09:01 19:32 - 19:32 10:52 - 10:52 14:01 - 14:01 06:37 - 06:37 14:48 - 14:48	1 1 1 1 1 1 1 1 1
2006-03-12 2006-03-13 2006-03-18 2006-03-19 2006-03-28 2006-03-31 2006-04-02 2006-04-03	F F F F F XYZ F XYZ F XYZ	06:40 - 06:40 19:17 - 19:17 03:53 - 03:53 09:55 - 09:55 10:34 - 10:34 01:22 - 01:22 03:54 - 03:54 15:55 - 23:59 15:56 - 23:59 00:00 - 23:59 00:00 - 00:22	1 1 1 1 1 485 484 1440 1440 23	2006-11-20 2006-11-29 2006-12-05 2006-12-15 2006-12-17 2006-12-25 2006-12-27	XYZ F F F F F F F F F	05:26 - 05:28 05:27 - 05:27 02:50 - 02:50 10:17 - 10:17 08:11 - 08:11 10:44 - 10:44 09:01 - 09:01 19:32 - 19:32 10:52 - 10:52 14:01 - 14:01 06:37 - 06:37 14:48 - 14:48	1 1 1 1 1 1 1 1 1 1 1
2006-03-12 2006-03-13 2006-03-18 2006-03-19 2006-03-28 2006-03-31 2006-04-02 2006-04-03 2006-04-04 2006-04-10	F F F F F XYZ F XYZ F XYZ F XYZ F F	06:40 - 06:40 19:17 - 19:17 03:53 - 03:53 09:55 - 09:55 10:34 - 10:34 01:22 - 01:22 03:54 - 03:54 15:55 - 23:59 15:56 - 23:59 00:00 - 23:59 00:00 - 00:22 00:00 - 00:21 14:44 - 14:44	1 1 1 1 485 484 1440 1440 23 22	2006-11-20 2006-11-29 2006-12-05 2006-12-15 2006-12-17 2006-12-25 2006-12-27	XYZ F F F F F F F F	05:26 - 05:28 05:27 - 05:27 02:50 - 02:50 10:17 - 10:17 08:11 - 08:11 10:44 - 10:44 09:01 - 09:01 19:32 - 19:32 10:52 - 10:52 14:01 - 14:01 06:37 - 06:37 14:48 - 14:48	1 1 1 1 1 1 1 1 1 1 1
2006-03-12 2006-03-13 2006-03-18 2006-03-19 2006-03-28 2006-03-31 2006-04-02 2006-04-03 2006-04-04	F F F F F XYZ F XYZ F XYZ F XYZ F F F	06:40 - 06:40 19:17 - 19:17 03:53 - 03:53 09:55 - 09:55 10:34 - 10:34 01:22 - 01:22 03:54 - 03:54 15:55 - 23:59 15:56 - 23:59 00:00 - 23:59 00:00 - 00:22 00:00 - 00:21 14:44 - 14:44 00:44 - 00:44	1 1 1 1 485 484 1440 1440 23 22	2006-11-20 2006-11-29 2006-12-05 2006-12-15 2006-12-17 2006-12-25 2006-12-27	XYZ F F F F F F F F F	05:26 - 05:28 05:27 - 05:27 02:50 - 02:50 10:17 - 10:17 08:11 - 08:11 10:44 - 10:44 09:01 - 09:01 19:32 - 19:32 10:52 - 10:52 14:01 - 14:01 06:37 - 06:37 14:48 - 14:48	1 1 1 1 1 1 1 1 1 1 1
2006-03-12 2006-03-13 2006-03-18 2006-03-19 2006-03-28 2006-03-28 2006-04-02 2006-04-03 2006-04-03 2006-04-04 2006-04-10 2006-04-13	F F F F F XYZ F XYZ F XYZ F XYZ F F F F	06:40 - 06:40 19:17 - 19:17 03:53 - 03:53 09:55 - 09:55 10:34 - 10:34 01:22 - 01:22 03:54 - 03:54 15:55 - 23:59 15:56 - 23:59 00:00 - 23:59 00:00 - 00:22 00:00 - 00:21 14:44 - 14:44 00:44 - 00:44 11:27 - 11:27	1 1 1 1 485 484 1440 1440 23 22	2006-11-20 2006-11-29 2006-12-05 2006-12-15 2006-12-17 2006-12-25 2006-12-27	XYZ F F F F F F F F F	05:26 - 05:28 05:27 - 05:27 02:50 - 02:50 10:17 - 10:17 08:11 - 08:11 10:44 - 10:44 09:01 - 09:01 19:32 - 19:32 10:52 - 10:52 14:01 - 14:01 06:37 - 06:37 14:48 - 14:48	1 1 1 1 1 1 1 1 1 1 1
2006-03-12 2006-03-13 2006-03-18 2006-03-19 2006-03-28 2006-03-31 2006-04-02 2006-04-03 2006-04-04 2006-04-10	F F F F F XYZ F XYZ F XYZ F XYZ F F F	06:40 - 06:40 19:17 - 19:17 03:53 - 03:53 09:55 - 09:55 10:34 - 10:34 01:22 - 01:22 03:54 - 03:54 15:55 - 23:59 15:56 - 23:59 00:00 - 23:59 00:00 - 00:22 00:00 - 00:21 14:44 - 14:44 00:44 - 00:44	1 1 1 1 485 484 1440 1440 23 22	2006-11-20 2006-11-29 2006-12-05 2006-12-15 2006-12-17 2006-12-25 2006-12-27 Table A.5. Gr	XYZ F F F F F F F F F F anngara data los	05:26 - 05:28 05:27 - 05:27 02:50 - 02:50 10:17 - 10:17 08:11 - 08:11 10:44 - 10:44 09:01 - 09:01 19:32 - 19:32 10:52 - 10:52 14:01 - 14:01 06:37 - 06:37 14:48 - 14:48 ses.	1 1 1 1 1 1 1 1 1 1
2006-03-12 2006-03-13 2006-03-18 2006-03-19 2006-03-28 2006-03-28 2006-04-02 2006-04-03 2006-04-03 2006-04-04 2006-04-10 2006-04-13	F F F F F XYZ F XYZ F XYZ F XYZ F F F F	06:40 - 06:40 19:17 - 19:17 03:53 - 03:53 09:55 - 09:55 10:34 - 10:34 01:22 - 01:22 03:54 - 03:54 15:55 - 23:59 15:56 - 23:59 00:00 - 23:59 00:00 - 00:22 00:00 - 00:21 14:44 - 14:44 00:44 - 00:44 11:27 - 11:27	1 1 1 1 485 484 1440 1440 23 22	2006-11-20 2006-11-29 2006-12-05 2006-12-15 2006-12-17 2006-12-25 2006-12-27	XYZ F F F F F F F F F	05:26 - 05:28 05:27 - 05:27 02:50 - 02:50 10:17 - 10:17 08:11 - 08:11 10:44 - 10:44 09:01 - 09:01 19:32 - 19:32 10:52 - 10:52 14:01 - 14:01 06:37 - 06:37 14:48 - 14:48 ses.	1 1 1 1 1 1 1 1 1 1 1 1 1 1 1 1 1 1
2006-03-12 2006-03-13 2006-03-18 2006-03-19 2006-03-28 2006-03-28 2006-04-02 2006-04-03 2006-04-03 2006-04-04 2006-04-10 2006-04-13 2006-04-18 2006-04-18 2006-04-27	F F F F F XYZ F XYZ F XYZ F F F F F	06:40 - 06:40 19:17 - 19:17 03:53 - 03:53 09:55 - 09:55 10:34 - 10:34 01:22 - 01:22 03:54 - 03:54 15:55 - 23:59 15:56 - 23:59 00:00 - 23:59 00:00 - 00:22 00:00 - 00:21 14:44 - 14:44 00:44 - 00:44 11:27 - 11:27 03:59 - 03:59 19:51 - 19:51	1 1 1 1 485 484 1440 1440 23 22	2006-11-20 2006-11-29 2006-12-05 2006-12-15 2006-12-17 2006-12-25 2006-12-27 Table A.5. Gr	XYZ F F F F F F F F F F anngara data los	05:26 - 05:28 05:27 - 05:27 02:50 - 02:50 10:17 - 10:17 08:11 - 08:11 10:44 - 10:44 09:01 - 09:01 19:32 - 19:32 10:52 - 10:52 14:01 - 14:01 06:37 - 06:37 14:48 - 14:48 ses.	1 1 1 1 1 1 1 1 1 1
2006-03-12 2006-03-13 2006-03-18 2006-03-19 2006-03-28 2006-03-28 2006-04-02 2006-04-03 2006-04-03 2006-04-04 2006-04-10 2006-04-13 2006-04-18 2006-04-18 2006-04-18 2006-04-16	F F F F F XYZ F XYZ F XYZ F F F F F F	06:40 - 06:40 19:17 - 19:17 03:53 - 03:53 09:55 - 09:55 10:34 - 10:34 01:22 - 01:22 03:54 - 03:54 15:55 - 23:59 15:56 - 23:59 00:00 - 23:59 00:00 - 00:22 00:00 - 00:22 00:00 - 00:21 14:44 - 14:44 00:44 - 00:44 11:27 - 11:27 03:59 - 03:59 19:51 - 19:51 01:05 - 01:05	1 1 1 1 485 484 1440 1440 23 22	2006-11-20 2006-11-29 2006-12-05 2006-12-15 2006-12-17 2006-12-25 2006-12-27 Table A.5. Gr	XYZ F F F F F F F hangara data los	05:26 - 05:28 05:27 - 05:27 02:50 - 02:50 10:17 - 10:17 08:11 - 08:11 10:44 - 10:44 09:01 - 09:01 19:32 - 19:32 10:52 - 10:52 14:01 - 14:01 06:37 - 06:37 14:48 - 14:48 ses.	1 1 1 1 1 1 1 1 1 1 1 Data loss (minutes)
2006-03-12 2006-03-13 2006-03-18 2006-03-19 2006-03-28 2006-03-28 2006-04-02 2006-04-03 2006-04-03 2006-04-04 2006-04-10 2006-04-18 2006-04-18 2006-04-18 2006-04-18 2006-04-18	F F F F F XYZ F XYZ F XYZ F F F F F F	06:40 - 06:40 19:17 - 19:17 03:53 - 03:53 09:55 - 09:55 10:34 - 10:34 01:22 - 01:22 03:54 - 03:54 15:55 - 23:59 15:56 - 23:59 00:00 - 23:59 00:00 - 00:22 00:00 - 00:22 00:00 - 00:21 14:44 - 14:44 00:44 - 00:44 11:27 - 11:27 03:59 - 03:59 19:51 - 19:51 01:05 - 01:05 13:12 - 13:12	1 1 1 1 485 484 1440 1440 23 22	2006-11-20 2006-11-29 2006-12-05 2006-12-15 2006-12-17 2006-12-25 2006-12-27 Table A.5. Gr Date 2006-03-26	XYZ F F F F F F F mangara data los Channel XYZ	05:26 - 05:28 05:27 - 05:27 02:50 - 02:50 10:17 - 10:17 08:11 - 08:11 10:44 - 10:44 09:01 - 09:01 19:32 - 19:32 10:52 - 10:52 14:01 - 14:01 06:37 - 06:37 14:48 - 14:48 ses. Interval (hh:mm) 03:20 - 03:21	1 1 1 1 1 1 1 1 1 1 1 1 1 1
2006-03-12 2006-03-13 2006-03-18 2006-03-19 2006-03-28 2006-03-28 2006-04-02 2006-04-03 2006-04-03 2006-04-04 2006-04-10 2006-04-13 2006-04-18 2006-04-18 2006-04-18 2006-04-16	F F F F F XYZ F XYZ F XYZ F F F F F F	06:40 - 06:40 19:17 - 19:17 03:53 - 03:53 09:55 - 09:55 10:34 - 10:34 01:22 - 01:22 03:54 - 03:54 15:55 - 23:59 15:56 - 23:59 00:00 - 23:59 00:00 - 00:22 00:00 - 00:22 00:00 - 00:21 14:44 - 14:44 00:44 - 00:44 11:27 - 11:27 03:59 - 03:59 19:51 - 19:51 01:05 - 01:05	1 1 1 1 485 484 1440 1440 23 22	2006-11-20 2006-11-29 2006-12-05 2006-12-15 2006-12-17 2006-12-25 2006-12-27 Table A.5. Gr Date 2006-03-26 2006-03-27	XYZ F F F F F F F F mangara data los Channel XYZ XYZ	05:26 - 05:28 05:27 - 05:27 02:50 - 02:50 10:17 - 10:17 08:11 - 08:11 10:44 - 10:44 09:01 - 09:01 19:32 - 19:32 10:52 - 10:52 14:01 - 14:01 06:37 - 06:37 14:48 - 14:48 ses. Interval (hh:mm) 03:20 - 03:21 18:50 - 18:51	1 1 1 1 1 1 1 1 1 1 1 Data loss (minutes) 2 2
2006-03-12 2006-03-13 2006-03-18 2006-03-19 2006-03-28 2006-03-28 2006-04-02 2006-04-03 2006-04-03 2006-04-04 2006-04-10 2006-04-18 2006-04-18 2006-04-18 2006-04-18 2006-04-18	F F F F F XYZ F XYZ F XYZ F F F F F F F	06:40 - 06:40 19:17 - 19:17 03:53 - 03:53 09:55 - 09:55 10:34 - 10:34 01:22 - 01:22 03:54 - 03:54 15:55 - 23:59 15:56 - 23:59 00:00 - 23:59 00:00 - 00:22 00:00 - 00:22 00:00 - 00:21 14:44 - 14:44 00:44 - 00:44 11:27 - 11:27 03:59 - 03:59 19:51 - 19:51 01:05 - 01:05 13:12 - 13:12 18:26 - 18:26	1 1 1 1 485 484 1440 1440 23 22	2006-11-20 2006-11-29 2006-12-05 2006-12-15 2006-12-17 2006-12-25 2006-12-27 Table A.5. Gr Date 2006-03-26	XYZ F F F F F F F mangara data los Channel XYZ	05:26 - 05:28 05:27 - 05:27 02:50 - 02:50 10:17 - 10:17 08:11 - 08:11 10:44 - 10:44 09:01 - 09:01 19:32 - 19:32 10:52 - 10:52 14:01 - 14:01 06:37 - 06:37 14:48 - 14:48 ses. Interval (hh:mm) 03:20 - 03:21	1 1 1 1 1 1 1 1 1 1 Data loss (minutes) 2
2006-03-12 2006-03-13 2006-03-18 2006-03-19 2006-03-28 2006-03-28 2006-04-02 2006-04-03 2006-04-03 2006-04-04 2006-04-10 2006-04-18 2006-04-18 2006-04-18 2006-04-18 2006-04-18	F F F F F XYZ F XYZ F XYZ F F F F F F F F	06:40 - 06:40 19:17 - 19:17 03:53 - 03:53 09:55 - 09:55 10:34 - 10:34 01:22 - 01:22 03:54 - 03:54 15:55 - 23:59 15:56 - 23:59 00:00 - 23:59 00:00 - 00:22 00:00 - 00:22 00:00 - 00:21 14:44 - 14:44 00:44 - 00:44 11:27 - 11:27 03:59 - 03:59 19:51 - 19:51 01:05 - 01:05 13:12 - 13:12 18:26 - 18:26 18:29 - 18:29	$ \begin{array}{c} 1\\ 1\\ 1\\ 1\\ 1\\ 1\\ 485\\ 484\\ 1440\\ 23\\ 22\\ 1\\ 1\\ 1\\ 1\\ 1\\ 1\\ 1\\ 1\\ 1\\ 1\\ 1\\ 1\\ 1\\$	2006-11-20 2006-11-29 2006-12-05 2006-12-15 2006-12-17 2006-12-25 2006-12-27 Table A.5. Gr Date 2006-03-26 2006-03-27 2006-06-06	XYZ F F F F F F F F mangara data los Channel XYZ XYZ	05:26 - 05:28 05:27 - 05:27 02:50 - 02:50 10:17 - 10:17 08:11 - 08:11 10:44 - 10:44 09:01 - 09:01 19:32 - 19:32 10:52 - 10:52 14:01 - 14:01 06:37 - 06:37 14:48 - 14:48 ses. Interval (hh:mm) 03:20 - 03:21 18:50 - 18:51 02:46 - 03:13	1 1 1 1 1 1 1 1 1 1 1 1 1 1
2006-03-12 2006-03-13 2006-03-18 2006-03-18 2006-03-28 2006-03-28 2006-04-02 2006-04-03 2006-04-03 2006-04-04 2006-04-10 2006-04-13 2006-04-18 2006-04-18 2006-04-18 2006-05-16 2006-05-18 2006-05-22	F F F F F XYZ F XYZ F XYZ F F F F F F F F	06:40 - 06:40 19:17 - 19:17 03:53 - 03:53 09:55 - 09:55 10:34 - 10:34 01:22 - 01:22 03:54 - 03:54 15:55 - 23:59 15:56 - 23:59 00:00 - 23:59 00:00 - 00:22 00:00 - 00:22 00:00 - 00:21 14:44 - 14:44 00:44 - 00:44 11:27 - 11:27 03:59 - 03:59 19:51 - 19:51 01:05 - 01:05 13:12 - 13:12 18:26 - 18:26 18:29 - 18:29 19:09 - 19:10	$ \begin{array}{c} 1\\ 1\\ 1\\ 1\\ 1\\ 1\\ 485\\ 484\\ 1440\\ 23\\ 22\\ 1\\ 1\\ 1\\ 1\\ 1\\ 1\\ 1\\ 1\\ 1\\ 2\\ \end{array} $	2006-11-20 2006-11-29 2006-12-05 2006-12-15 2006-12-17 2006-12-25 2006-12-27 Table A.5. Gr Date 2006-03-26 2006-03-27	XYZ F F F F F F F mangara data los Channel XYZ XYZ XYZ XYZ XYZ F	05:26 - 05:28 05:27 - 05:27 02:50 - 02:50 10:17 - 10:17 08:11 - 08:11 10:44 - 10:44 09:01 - 09:01 19:32 - 19:32 10:52 - 10:52 14:01 - 14:01 06:37 - 06:37 14:48 - 14:48 ses. Interval (hh:mm) 03:20 - 03:21 18:50 - 18:51 02:46 - 03:13 02:58 - 03:08	1 1 1 1 1 1 1 1 1 1 1 1 1 1
2006-03-12 2006-03-13 2006-03-18 2006-03-19 2006-03-28 2006-03-28 2006-04-02 2006-04-03 2006-04-03 2006-04-04 2006-04-10 2006-04-18 2006-04-18 2006-04-18 2006-04-18 2006-04-18	F F F F F XYZ F XYZ F XYZ F F F F F F F F	06:40 - 06:40 19:17 - 19:17 03:53 - 03:53 09:55 - 09:55 10:34 - 10:34 01:22 - 01:22 03:54 - 03:54 15:55 - 23:59 15:56 - 23:59 00:00 - 23:59 00:00 - 00:22 00:00 - 00:22 00:00 - 00:21 14:44 - 14:44 00:44 - 00:44 11:27 - 11:27 03:59 - 03:59 19:51 - 19:51 01:05 - 01:05 13:12 - 13:12 18:26 - 18:26 18:29 - 18:29	$ \begin{array}{c} 1\\ 1\\ 1\\ 1\\ 1\\ 1\\ 485\\ 484\\ 1440\\ 23\\ 22\\ 1\\ 1\\ 1\\ 1\\ 1\\ 1\\ 1\\ 1\\ 1\\ 1\\ 1\\ 1\\ 1\\$	2006-11-20 2006-11-29 2006-12-05 2006-12-15 2006-12-17 2006-12-25 2006-12-27 Table A.5. Gr Date 2006-03-26 2006-03-27 2006-06-06	XYZ F F F F F F F F mangara data los Channel XYZ XYZ XYZ XYZ XYZ F F	05:26 - 05:28 05:27 - 05:27 02:50 - 02:50 10:17 - 10:17 08:11 - 08:11 10:44 - 10:44 09:01 - 09:01 19:32 - 19:32 10:52 - 10:52 14:01 - 14:01 06:37 - 06:37 14:48 - 14:48 ses. Interval (hh:mm) 03:20 - 03:21 18:50 - 18:51 02:46 - 03:13 02:58 - 03:08 03:16 - 03:17	1 1 1 1 1 1 1 1 1 1 1 1 1 1
2006-03-12 2006-03-13 2006-03-18 2006-03-18 2006-03-28 2006-03-28 2006-04-02 2006-04-03 2006-04-03 2006-04-04 2006-04-10 2006-04-13 2006-04-18 2006-04-18 2006-04-18 2006-05-16 2006-05-18 2006-05-22	F F F F F XYZ F XYZ F XYZ F F F F F F F F	06:40 - 06:40 19:17 - 19:17 03:53 - 03:53 09:55 - 09:55 10:34 - 10:34 01:22 - 01:22 03:54 - 03:54 15:55 - 23:59 15:56 - 23:59 00:00 - 23:59 00:00 - 00:22 00:00 - 00:22 00:00 - 00:21 14:44 - 14:44 00:44 - 00:44 11:27 - 11:27 03:59 - 03:59 19:51 - 19:51 01:05 - 01:05 13:12 - 13:12 18:26 - 18:26 18:29 - 18:29 19:09 - 19:10 00:08 - 00:08	$ \begin{array}{c} 1\\ 1\\ 1\\ 1\\ 1\\ 1\\ 485\\ 484\\ 1440\\ 23\\ 22\\ 1\\ 1\\ 1\\ 1\\ 1\\ 1\\ 1\\ 1\\ 1\\ 2\\ \end{array} $	2006-11-20 2006-11-29 2006-12-05 2006-12-15 2006-12-17 2006-12-25 2006-12-27 Table A.5. Gr Date 2006-03-26 2006-03-27 2006-06-06	XYZ F F F F F F F mangara data los Channel XYZ XYZ XYZ XYZ XYZ F	05:26 - 05:28 05:27 - 05:27 02:50 - 02:50 10:17 - 10:17 08:11 - 08:11 10:44 - 10:44 09:01 - 09:01 19:32 - 19:32 10:52 - 10:52 14:01 - 14:01 06:37 - 06:37 14:48 - 14:48 ses. Interval (hh:mm) 03:20 - 03:21 18:50 - 18:51 02:46 - 03:13 02:58 - 03:08	1 1 1 1 1 1 1 1 1 1 1 1 1 1
2006-03-12 2006-03-13 2006-03-18 2006-03-18 2006-03-28 2006-03-28 2006-04-02 2006-04-03 2006-04-03 2006-04-04 2006-04-10 2006-04-13 2006-04-18 2006-04-18 2006-04-18 2006-05-16 2006-05-18 2006-05-22	F F F F F XYZ F XYZ F XYZ F F F F F F F F F F	06:40 - 06:40 19:17 - 19:17 03:53 - 03:53 09:55 - 09:55 10:34 - 10:34 01:22 - 01:22 03:54 - 03:54 15:55 - 23:59 15:56 - 23:59 00:00 - 23:59 00:00 - 00:22 00:00 - 00:22 00:00 - 00:21 14:44 - 14:44 00:44 - 00:44 11:27 - 11:27 03:59 - 03:59 19:51 - 19:51 01:05 - 01:05 13:12 - 13:12 18:26 - 18:26 18:29 - 18:29 19:09 - 19:10 00:08 - 00:08 02:41 - 02:41	$ \begin{array}{c} 1\\ 1\\ 1\\ 1\\ 1\\ 485\\ 484\\ 1440\\ 23\\ 22\\ 1\\ 1\\ 1\\ 1\\ 1\\ 1\\ 1\\ 1\\ 1\\ 1\\ 1\\ 1\\ 1\\$	2006-11-20 2006-11-29 2006-12-05 2006-12-15 2006-12-17 2006-12-25 2006-12-27 Table A.5. Gr Date 2006-03-26 2006-03-27 2006-06-06	XYZ F F F F F F F mangara data los Channel XYZ XYZ XYZ XYZ XYZ F F F	05:26 - 05:28 05:27 - 05:27 02:50 - 02:50 10:17 - 10:17 08:11 - 08:11 10:44 - 10:44 09:01 - 09:01 19:32 - 19:32 10:52 - 10:52 14:01 - 14:01 06:37 - 06:37 14:48 - 14:48 ses. Interval (hh:mm) 03:20 - 03:21 18:50 - 18:51 02:46 - 03:13 02:58 - 03:08 03:16 - 03:17 03:20 - 03:20	1 1 1 1 1 1 1 1 1 1 1 1 1 1
2006-03-12 2006-03-13 2006-03-18 2006-03-18 2006-03-28 2006-03-28 2006-04-02 2006-04-03 2006-04-03 2006-04-04 2006-04-10 2006-04-13 2006-04-18 2006-04-18 2006-04-18 2006-05-18 2006-05-18 2006-05-22 2006-05-23 2006-05-23	F F F F F XYZ F XYZ F XYZ F F F F F F F F F F F F	06:40 - 06:40 19:17 - 19:17 03:53 - 03:53 09:55 - 09:55 10:34 - 10:34 01:22 - 01:22 03:54 - 03:54 15:55 - 23:59 15:56 - 23:59 00:00 - 23:59 00:00 - 00:22 00:00 - 00:22 00:00 - 00:22 00:00 - 00:21 14:44 - 14:44 00:44 - 00:44 11:27 - 11:27 03:59 - 03:59 19:51 - 19:51 01:05 - 01:05 13:12 - 13:12 18:26 - 18:26 18:29 - 18:29 19:09 - 19:10 00:08 - 00:08 02:41 - 02:41 05:49 - 05:49	$ \begin{array}{c} 1\\ 1\\ 1\\ 1\\ 1\\ 1\\ 485\\ 484\\ 1440\\ 23\\ 22\\ 1\\ 1\\ 1\\ 1\\ 1\\ 1\\ 1\\ 1\\ 1\\ 1\\ 1\\ 1\\ 1\\$	2006-11-20 2006-11-29 2006-12-05 2006-12-15 2006-12-17 2006-12-25 2006-12-27 Table A.5. Gr Date 2006-03-26 2006-03-27 2006-06-06 2006-09-06 2006-09-07	XYZ F F F F F F F mangara data los Channel XYZ XYZ XYZ XYZ XYZ F F F F	05:26 - 05:28 05:27 - 05:27 02:50 - 02:50 10:17 - 10:17 08:11 - 08:11 10:44 - 10:44 09:01 - 09:01 19:32 - 19:32 10:52 - 10:52 14:01 - 14:01 06:37 - 06:37 14:48 - 14:48 ses. Interval (hh:mm) 03:20 - 03:21 18:50 - 18:51 02:46 - 03:13 02:58 - 03:08 03:16 - 03:17 03:20 - 03:20 19:21 - 23:59	1 1 1 1 1 1 1 1 1 1 1 1 1 1
2006-03-12 2006-03-13 2006-03-18 2006-03-18 2006-03-28 2006-03-28 2006-04-02 2006-04-03 2006-04-03 2006-04-04 2006-04-10 2006-04-13 2006-04-18 2006-04-18 2006-04-18 2006-05-16 2006-05-18 2006-05-22	F F F F F XYZ F XYZ F XYZ F F F F F F F F F F F F F F F F F F F	06:40 - 06:40 19:17 - 19:17 03:53 - 03:53 09:55 - 09:55 10:34 - 10:34 01:22 - 01:22 03:54 - 03:54 15:55 - 23:59 15:56 - 23:59 00:00 - 23:59 00:00 - 00:22 00:00 - 00:22 00:00 - 00:21 14:44 - 14:44 00:44 - 00:44 11:27 - 11:27 03:59 - 03:59 19:51 - 19:51 01:05 - 01:05 13:12 - 13:12 18:26 - 18:26 18:29 - 18:29 19:09 - 19:10 00:08 - 00:08 02:41 - 02:41	$ \begin{array}{c} 1\\ 1\\ 1\\ 1\\ 1\\ 1\\ 485\\ 484\\ 1440\\ 23\\ 22\\ 1\\ 1\\ 1\\ 1\\ 1\\ 1\\ 1\\ 1\\ 1\\ 1\\ 1\\ 1\\ 1\\$	2006-11-20 2006-11-29 2006-12-05 2006-12-15 2006-12-17 2006-12-25 2006-12-27 Table A.5. Gr Date 2006-03-26 2006-03-27 2006-06-06 2006-09-06	XYZ F F F F F F F F mangara data los Channel XYZ XYZ XYZ XYZ XYZ F F F F F	05:26 - 05:28 05:27 - 05:27 02:50 - 02:50 10:17 - 10:17 08:11 - 08:11 10:44 - 10:44 09:01 - 09:01 19:32 - 19:32 10:52 - 10:52 14:01 - 14:01 06:37 - 06:37 14:48 - 14:48 ses. Interval (hh:mm) 03:20 - 03:21 18:50 - 18:51 02:46 - 03:13 02:58 - 03:08 03:16 - 03:17 03:20 - 03:20 19:21 - 23:59 00:00 - 02:28	1 1 1 1 1 1 1 1 1 1 1 1 1 1
2006-03-12 2006-03-13 2006-03-18 2006-03-18 2006-03-28 2006-03-28 2006-04-02 2006-04-03 2006-04-03 2006-04-04 2006-04-10 2006-04-13 2006-04-18 2006-04-18 2006-04-18 2006-05-18 2006-05-18 2006-05-22 2006-05-23 2006-05-23	F F F F F XYZ F XYZ F XYZ F F F F F F F F F F F F F F F F F F F	06:40 - 06:40 19:17 - 19:17 03:53 - 03:53 09:55 - 09:55 10:34 - 10:34 01:22 - 01:22 03:54 - 03:54 15:55 - 23:59 15:56 - 23:59 00:00 - 23:59 00:00 - 00:22 00:00 - 00:22 00:00 - 00:22 00:00 - 00:21 14:44 - 14:44 00:44 - 00:44 11:27 - 11:27 03:59 - 03:59 19:51 - 19:51 01:05 - 01:05 13:12 - 13:12 18:26 - 18:26 18:29 - 18:29 19:09 - 19:10 00:08 - 00:08 02:41 - 02:41 05:49 - 05:49	$ \begin{array}{c} 1\\ 1\\ 1\\ 1\\ 1\\ 1\\ 485\\ 484\\ 1440\\ 23\\ 22\\ 1\\ 1\\ 1\\ 1\\ 1\\ 1\\ 1\\ 1\\ 1\\ 1\\ 1\\ 1\\ 1\\$	2006-11-20 2006-11-29 2006-12-05 2006-12-15 2006-12-17 2006-12-25 2006-12-27 Table A.5. Gr Date 2006-03-26 2006-03-27 2006-06-06 2006-09-06 2006-09-07 2006-09-08	XYZ F F F F F F F F mangara data los Channel XYZ XYZ XYZ XYZ F F F F F F F	05:26 - 05:28 05:27 - 05:27 02:50 - 02:50 10:17 - 10:17 08:11 - 08:11 10:44 - 10:44 09:01 - 09:01 19:32 - 19:32 10:52 - 10:52 14:01 - 14:01 06:37 - 06:37 14:48 - 14:48 ses. Interval (hh:mm) 03:20 - 03:21 18:50 - 18:51 02:46 - 03:13 02:58 - 03:08 03:16 - 03:17 03:20 - 03:20 19:21 - 23:59 00:00 - 02:28 02:38 - 02:38	1 1 1 1 1 1 1 1 1 1 1 1 1 1
2006-03-12 2006-03-13 2006-03-18 2006-03-18 2006-03-28 2006-03-28 2006-04-02 2006-04-03 2006-04-03 2006-04-04 2006-04-13 2006-04-13 2006-04-18 2006-04-18 2006-04-18 2006-05-16 2006-05-18 2006-05-22 2006-05-23 2006-05-23	F F F F F XYZ F XYZ F XYZ F F F F F F F F F F F F F F F F F F F	06:40 - 06:40 19:17 - 19:17 03:53 - 03:53 09:55 - 09:55 10:34 - 10:34 01:22 - 01:22 03:54 - 03:54 15:55 - 23:59 15:56 - 23:59 00:00 - 23:59 00:00 - 00:22 00:00 - 00:22 00:00 - 00:22 00:00 - 00:21 14:44 - 14:44 00:44 - 00:44 11:27 - 11:27 03:59 - 03:59 19:51 - 19:51 01:05 - 01:05 13:12 - 13:12 18:26 - 18:26 18:29 - 18:29 19:09 - 19:10 00:08 - 00:08 02:41 - 02:41 05:49 - 05:49 19:32 - 23:59	$ \begin{array}{c} 1\\ 1\\ 1\\ 1\\ 1\\ 1\\ 1\\ 485\\ 484\\ 1440\\ 23\\ 22\\ 1\\ 1\\ 1\\ 1\\ 1\\ 1\\ 1\\ 1\\ 1\\ 1\\ 1\\ 1\\ 1\\$	2006-11-20 2006-11-29 2006-12-05 2006-12-15 2006-12-17 2006-12-25 2006-12-27 Table A.5. Gr Date 2006-03-26 2006-03-27 2006-06-06 2006-09-06 2006-09-07 2006-09-08	XYZ F F F F F F F F mangara data los Channel XYZ XYZ XYZ XYZ XYZ F F F F F	05:26 - 05:28 05:27 - 05:27 02:50 - 02:50 10:17 - 10:17 08:11 - 08:11 10:44 - 10:44 09:01 - 09:01 19:32 - 19:32 10:52 - 10:52 14:01 - 14:01 06:37 - 06:37 14:48 - 14:48 ses. Interval (hh:mm) 03:20 - 03:21 18:50 - 18:51 02:46 - 03:13 02:58 - 03:08 03:16 - 03:17 03:20 - 03:20 19:21 - 23:59 00:00 - 02:28 02:38 - 02:38	1 1 1 1 1 1 1 1 1 1 1 1 1 1
2006-03-12 2006-03-13 2006-03-18 2006-03-18 2006-03-28 2006-03-28 2006-04-02 2006-04-03 2006-04-03 2006-04-04 2006-04-10 2006-04-13 2006-04-18 2006-04-18 2006-04-18 2006-05-18 2006-05-18 2006-05-22 2006-05-23 2006-05-23	F F F F F XYZ F XYZ F XYZ F F F F F F F F F F F F F F F F F F F	06:40 - 06:40 19:17 - 19:17 03:53 - 03:53 09:55 - 09:55 10:34 - 10:34 01:22 - 01:22 03:54 - 03:54 15:55 - 23:59 15:56 - 23:59 00:00 - 23:59 00:00 - 00:22 00:00 - 00:22 00:00 - 00:21 14:44 - 14:44 00:44 - 00:44 11:27 - 11:27 03:59 - 03:59 19:51 - 19:51 01:05 - 01:05 13:12 - 13:12 18:26 - 18:26 18:29 - 18:29 19:09 - 19:10 00:08 - 00:08 02:41 - 02:41 05:49 - 05:49 19:32 - 23:59 00:00 - 23:59	$ \begin{array}{c} 1\\ 1\\ 1\\ 1\\ 1\\ 1\\ 485\\ 484\\ 1440\\ 23\\ 22\\ 1\\ 1\\ 1\\ 1\\ 1\\ 1\\ 1\\ 1\\ 1\\ 1\\ 1\\ 1\\ 1\\$	2006-11-20 2006-11-29 2006-12-05 2006-12-15 2006-12-17 2006-12-25 2006-12-27 Table A.5. Gr Date 2006-03-26 2006-03-27 2006-06-06 2006-09-06 2006-09-07 2006-09-08 2006-11-29	XYZ F F F F F F F F mangara data los Channel XYZ XYZ XYZ XYZ XYZ F F F F F F F F F F F	05:26 - 05:28 05:27 - 05:27 02:50 - 02:50 10:17 - 10:17 08:11 - 08:11 10:44 - 10:44 09:01 - 09:01 19:32 - 19:32 10:52 - 10:52 14:01 - 14:01 06:37 - 06:37 14:48 - 14:48 ses. Interval (hh:mm) 03:20 - 03:21 18:50 - 18:51 02:46 - 03:13 02:58 - 03:08 03:16 - 03:17 03:20 - 03:20 19:21 - 23:59 00:00 - 02:28 02:38 - 02:38 03:26 - 03:26	1 1 1 1 1 1 1 1 1 1 1 1 1 1
2006-03-12 2006-03-13 2006-03-18 2006-03-18 2006-03-28 2006-03-28 2006-04-02 2006-04-03 2006-04-03 2006-04-04 2006-04-13 2006-04-13 2006-04-18 2006-04-18 2006-04-18 2006-05-16 2006-05-18 2006-05-22 2006-05-23 2006-05-23	F F F F F XYZ F XYZ F XYZ F F F F F F F F F F F F F F F F F F F	06:40 - 06:40 19:17 - 19:17 03:53 - 03:53 09:55 - 09:55 10:34 - 10:34 01:22 - 01:22 03:54 - 03:54 15:55 - 23:59 15:56 - 23:59 00:00 - 23:59 00:00 - 00:22 00:00 - 00:22 00:00 - 00:22 00:00 - 00:21 14:44 - 14:44 00:44 - 00:44 11:27 - 11:27 03:59 - 03:59 19:51 - 19:51 01:05 - 01:05 13:12 - 13:12 18:26 - 18:26 18:29 - 18:29 19:09 - 19:10 00:08 - 00:08 02:41 - 02:41 05:49 - 05:49 19:32 - 23:59	$ \begin{array}{c} 1\\ 1\\ 1\\ 1\\ 1\\ 1\\ 1\\ 485\\ 484\\ 1440\\ 23\\ 22\\ 1\\ 1\\ 1\\ 1\\ 1\\ 1\\ 1\\ 1\\ 1\\ 1\\ 1\\ 1\\ 1\\$	2006-11-20 2006-11-29 2006-12-05 2006-12-15 2006-12-17 2006-12-25 2006-12-27 Table A.5. Gr Date 2006-03-26 2006-03-27 2006-06-06 2006-09-06 2006-09-07 2006-09-08 2006-11-29	XYZ F F F F F F F F mangara data los Channel XYZ XYZ XYZ XYZ F F F F F F F	05:26 - 05:28 05:27 - 05:27 02:50 - 02:50 10:17 - 10:17 08:11 - 08:11 10:44 - 10:44 09:01 - 09:01 19:32 - 19:32 10:52 - 10:52 14:01 - 14:01 06:37 - 06:37 14:48 - 14:48 ses. Interval (hh:mm) 03:20 - 03:21 18:50 - 18:51 02:46 - 03:13 02:58 - 03:08 03:16 - 03:17 03:20 - 03:20 19:21 - 23:59 00:00 - 02:28 02:38 - 02:38 03:26 - 03:26	1 1 1 1 1 1 1 1 1 1 1 1 1 1

Date	Channel	Interval (hh:mm)	Data loss (minutes)
2006-02-24	XYZ	02:50-03:05	16
2006-03-18	XYZ	20:11-20:13	3
	F	20:12-20:12	1
	F	22:23-22:23	1
	XYZ	22:22-22:25	4
2006-04-02	XYZ	23:53-23:59	7
	F	23:54-23:59	6
2006-04-03	XYZ	01:30-01:32	3
	F	01:29-01:32	4
	F	02:44-02:52	9
	XYZ	03:18-03:21	4
2006-04-05	XYZ	03:23-03:32	10
	F	03:24-03:32	9
2006-04-06	XYZ	00:00-02:30	151
	XYZ	23:30-23:59	30
2006-05-16	XYZF	22:50-23:30	41
2006-07-12	XYZ	00:10-00:15	6

Table A.7. Macquarie Island data losses.

Date	Channel	Interval (hh:mm)	Data loss (minutes)
Complete			

Table A.8. Casey data losses.

Date	Channel	Interval	Data loss	
		(hh:mm)	(minutes)	
2006-03-11	XYZ	15:54-23:59	486	_
2006-03-11	F	20:08-20:08	1	
2006-03-11	F	20:51-20:51	1	
2006-03-11	F	21:10-21:10	1	
2006-03-11	F	21:32-21:32	1	
2006-03-12	XYZ	00:00-23:59	1440	
2006-03-13	XYZ	00:00-00:05	6	
2006-03-22	XYZ	11:14-22:43	690	
2006-03-22	F	11:14-12:51	98	
2006-06-29	F	14:33-14:33	1	
2006-06-29	F	14:38-14:38	1	
2006-06-29	F	14:41-14:41	1	
2006-06-29	F	14:44-14:44	1	
2006-06-29	F	15:15-15:15	1	
2006-06-29	F	15:17-15:17	1	
2006-06-29	F	15:25-15:25	1	
2006-06-29	F	15:29-15:30	2	
2006-06-29	F	15:34-15:35	2	
2006-06-29	F	15:37-15:37	1	
2006-06-29	F	15:40-15:40	1	
2006-06-29	F	15:43-15:43	1	
2006-06-29	F	21:22-21:22	1	
2006-06-29	F	23:23-23:23	1	
2006-06-29	F	23:27-23:27	1	
2006-06-29	F	23:32-23:32	1	
2006-06-29	F	23:35-23:36	2	
2006-06-29	F	23:40-23:44	5	
2006-06-29	F	23:46-23:46	1	
2006-06-29	F	23:55-23:57	3	
2006-06-30	F	00:01-00:02	2	
2006-06-30	F	00:04-00:04	1	
2006-06-30	F	00:16-00:17	2	
2006-06-30	F	00:22-00:22	1	
2006-06-30	F	00:25-00:25	1	
2006-06-30	F	00:28-00:28	1	
2006-06-30	F	00:31-00:31	1	
2006-06-30	F	00:33-00:33	1	
2000-00-30	1	50.55-00.55	1	

2006-06-30	F	00:37-00:38	2
2006-06-30	F	00:45-00:45	1
2006-06-30	F	00:55-00:56	2
2006-06-30	F	00:58-00:58	1
2006-06-30	F	01:02-01:02	1
2006-06-30	F	01:11-01:12	2
2006-06-30	F	01:17-01:17	1
2006-06-30	F	01:25-01:25	1
2006-06-30	F	01:27-01:28	2
2006-06-30	F	01:33-01:33	1
2006-06-30	F	01:39-01:39	1
2006-06-30	F	01:42-01:42	1
2006-06-30	F	01:58-01:58	1
2006-06-30	F	02:00-02:01	2
2006-06-30	F	02:05-02:05	1
2006-06-30	F	02:11-02:11	1
2006-06-30	F	02:13-02:13	1
2006-06-30	F	02:16-02:17	2
2006-06-30	F	02:20-02:20	1
2006-06-30	F	02:23-02:23	1
2006-06-30	F	02:32-02:33	2
2006-06-30	F	02:36-02:37	2
2006-06-30	F	03:10-03:10	1
2006-07-02	F	07:08-07:08	1
2006-07-02	F	07:21-07:21	1
2006-07-02	F	08:01-08:01	1
2006-07-02	F	08:06-08:06	1
2006-07-02	F	11:25-11:25	1
2006-07-03	F	03:27-03:27	1
2006-07-08	F	15:26-15:26	1
2006-07-08	F	15:39-15:39	1
2006-07-08	F	15:42-15:42	1
2006-07-08	F	15:45-15:51	7
2006-07-08	F	15:53-15:53	1
2006-07-08	F	15:55-15:55	1
2006-07-08	F	15:58-15:58	1
2006-07-08	F	16:00-16:01	2
2006-07-08	F	16:03-16:03	1
2006-07-08	F	16:06-16:06	1
2006-07-08	F	16:14-16:14	1
2006-07-08	F	16:16-16:18	3
2006-07-08	F	16:20-16:20	1
2006-07-08	F	16:22-16:22	1
2006-07-08	F	16:25-16:25	1
2006-07-08	F	16:28-16:28	1
2006-07-08	F	16:35-16:35	1
	F	16:49-16:49	1
2006-07-08			
2006-07-08	F	16:51-16:52	2
2006-07-08	F	16:56-16:56	1
2006-07-08	F	17:21-17:21	1
2006-07-08	F	17:28-17:28	1
2006-07-08	F	17:35-17:35	1
2006-07-08	F	17:55-17:55	1
2006-07-08	F	17:57-17:57	1
2006-07-08	F	18:05-18:05	1
2006-07-08	F	18:16-18:18	3
2006-07-08	F	18:25-18:25	1
2006-07-08	F	18:47-18:47	1
2006-07-08	F	19:17-19:17	1
2006-07-08	F	20:13-20:13	1
2006-07-08	F	20:16-20:15	1
2006-07-08	F	20:18-20:18	1
2006-07-08	F	20:20-20:20	1
2006-07-08	F	20:33-20:33	1
2006-07-08	F	20:51-20:51	1
2006-07-08	F	20:59-20:59	1
2006-07-08	F	21:06-21:06	1
2006-07-08	F	21:26-21:26	1
2006-07-09	F	10:39-10:39	1

2006-09-13	F	15:01-15:01	1
2006-09-13	F	16:14-16:14	1
2006-09-13	F	18:09-18:09	1
2006-09-13	F	18:19-18:19	1
2006-09-13	F	19:11-19:11	1
2006-11-10	F	05:36-05:36	1
2006-12-01	F	00:27-23:59	1413
2006-12-02	F	00:00-23:59	1440
2006-12-03	F	00:00-23:59	1440
2006-12-04	F	00:00-23:59	1440
2006-12-05	F	00:00-23:59	1440
2006-12-06	F	00:00-23:59	1440
2006-12-07	F	00:00-23:59	1440
2006-12-08	F	00:00-23:59	1440
2006-12-09	F	00:00-23:59	1440
2006-12-10	F	00:00-23:59	1440
2006-12-11	F	00:00-23:59	1440
2006-12-12	F	00:00-23:59	1440
2006-12-13	F	00:00-23:59	1440
2006-12-14	F	00:00-23:59	1440
2006-12-15	F	00:00-23:59	1440
2006-12-16	F	00:00-23:59	1440
2006-12-17	F	00:00-23:59	1440
2006-12-18	F	00:00-23:59	1440
2006-12-19	F	00:00-23:59	1440
2006-12-20	F	00:00-23:59	1440
2006-12-21	F	00:00-23:59	1440
2006-12-22	F	00:00-23:59	1440
2006-12-23	F	00:00-23:59	1440
2006-12-24	F	00:00-23:59	1440
2006-12-25	F	00:00-23:59	1440
2006-12-26	F	00:00-23:59	1440
2006-12-27	F	00:00-23:59	1440
2006-12-28	F	00:00-23:59	1440
2006-12-29	F	00:00-23:59	1440
2006-12-30	F	00:00-23:59	1440
2006-12-31	F	00:00-23:59	1440

Table A.9. Mawson data losses.

Observatory	XYZ		F		
	(minutes)	(%)	(minutes)	(%)	
Kakadu	79	0.01	78	0.01	
Charters Towers	5828	1.11	5821	1.11	
Learmonth	2811	0.53	3514	0.67	
Alice Springs	20	0.00	142	0.03	
Gnangara	13526	2.57	13530	2.57	
Canberra	32	0.01	444	0.08	
Macquarie Island	275	0.05	71	0.01	
Mawson	2622	0.50	44849	8.53	
Total	25193	0.60	594049	1.63	

Table A.10. Summary of annual data losses. (The complete data loss for Casey for 2006 has been excluded from these statistics.)

Appendix B. Backup data

	up uata		_
Date		Data in filled	
	(hh:mm)	(minutes)	
2006-01-02	13:51 - 13:52	2	
2006-01-04	02:11 - 02:12	2	
2006-01-05	15:21 - 15:22	2	
2006-01-07	10:41 - 10:42	2	
2006-01-09	05:21 - 05:22	2	
2006-01-11	09:31 - 09:32	2	
2006-01-13	02:51 - 02:52	2 2	
2006-01-14	18:11 - 18:12		
2006-01-16	02:41 - 02:42	2	
2006-01-17	20:51 - 20:53	3	
2006-01-19	11:50 - 11:51	2 2	
2006-01-20	20:31 - 20:32	2	
2006-01-22	12:20 - 12:21	2	
2006-01-24	05:04 - 05:05	2	
2006-01-25	22:00 - 22:01	2	
2006-01-27	12:41 - 12:42	2	
2006-02-01	19:30 - 19:31	2	
2006-02-03	01:10 - 01:11		
2006-02-04	08:11 - 08:12	2 2	
2006-02-05	05:51 - 05:53	3	
2006-02-06	21:41 - 21:43	3	
2006-02-08	05:01 - 05:02	2	
2006-02-08	05:09 - 05:12	4	
2006-02-09	22:10 - 22:11	2	
2006-02-11	04:11 - 04:12	2	
2006-02-12	22:10 - 22:11	2	
2006-02-12	09:30 - 09:31	2	
2006-02-15	20:31 - 20:32	2	
2006-02-17	07:01 - 07:02	2	
2006-02-18	16:04 - 16:05	2 2	
2006-02-19	22:41 - 22:42	2	
2006-02-19	14:04 - 14:05	2	
2006-02-23	08:21 - 08:22	$\frac{2}{2}$	
2006-02-23	20:01 - 20:02	2	
2006-02-24	20:01 - 20:02 20:08 - 20:11	4	
2006-02-24	14:21 - 14:22	4	
	23:51 - 23:52	2	
2006-02-27			
2006-03-02	00:51 - 00:52	2	
2006-03-03	08:41 - 08:42	2	
2006-03-05	02:41 - 02:42	2	
2006-03-06	19:21 - 19:22	2	
2006-03-08	04:01 - 04:02	2	
2006-03-09	16:51 - 16:52	2	
2006-03-10	20:04 - 20:05	2 2	
2006-03-12	09:30 - 09:31	2	
2006-03-13	17:04 - 17:05	2	
2006-03-15	03:41 - 03:42	2 2	
2006-03-17	05:41 - 05:42		
2006-03-18	17:40 - 17:41	2 2	
2006-03-20	01:30 - 01:31		
2006-03-21	19:11 - 19:12		
2006-03-22	20:20 - 20:21	2 2	
2006-03-24	16:20 - 16:21	2	
2006-03-29	05:01 - 05:02	2	
2006-03-30	19:50 - 19:51	2	
2006-04-01	00:41 - 00:42	2 2	
2006-04-01	19:04 - 19:05	2	
2006-04-02	18:20 - 18:21		
2006-04-04	12:20 - 12:21	2 2	
2006-04-08	05:51 - 05:52	2 2	
2006-04-09	18:01 - 18:02		
2006-04-11	07:04 - 07:05	2	
2006-04-13	08:11 - 08:12	2	
2006-04-14	21:30 - 21:31	2	

2006-07-23	23:41 - 23:42	2
2006-07-25	11:31 - 11:32	2
2006-07-26	22:51 - 22:52	2
		2
2006-07-28	14:51 - 14:52	
2006-07-30	10:04 - 10:05	2
2006-08-01	01:04 - 01:05	2
2006-08-02	17:21 - 17:22	2
2006-08-04	07:01 - 07:02	2 2
2006-08-06	05:30 - 05:32	3
2006-08-07	13:41 - 13:42	2
2006-08-09	02:31 - 02:32	2
	17:01 - 17:02	2
2006-08-10		2
2006-08-12	05:21 - 05:22	2
2006-08-13	05:41 - 05:42	2 2
2006-08-15	01:31 - 01:32	2
2006-08-16	16:01 - 16:02	2
2006-08-17	18:41 - 18:42	2
2006-08-19	13:51 - 13:52	2
2006-08-21	02:31 - 02:32	2
2006-08-22	14:31 - 14:32	2
2006-08-23	23:51 - 23:52	2
2006-08-25	10:51 - 10:52	2 2
2006-08-26	12:21 - 12:22	
2006-08-27	22:11 - 22:12	2 2
2006-08-29	19:01 - 19:02	2
2006-08-01	08:31 - 08:32	2
2006-09-02	09:31 - 09:32	2
2006-09-04	03:51 - 03:52	2
2006-09-04	16:21 - 16:22	$\frac{2}{2}$
		2
2006-09-06	03:15 - 03:17	3
2006-09-06	03:19 - 03:21	3
2006-09-07	19:20 - 23:59	280
2006-09-08	00:00 - 02:24	145
2006-09-08	02:27 - 02:28	2
2006-11-27	13:05 - 13:06	2
2006-12-01	15:25 - 15:27	3
2006-12-04	16:33 - 16:34	2
2006-12-04	07:35 - 07:36	2
		2
2006-12-11	10:04 - 10:05	
2006-12-15	07:15 - 07:16	2
2006-12-17	16:10 - 16:12	3
2006-12-20	02:15 - 02:17	3
2006-12-22	02:25 - 02:26	2
2006-12-23	22:42 - 22:43	2
2006-12-26	22:40 - 22:42	2 3 2
2006-12-28	23:57 - 23:58	2
2006-12-28	19:00 - 19:02	3
2000-12-30	19.00 - 19.02	3

 Table B.1. Canberra secondary variometer data used for in fill of primary variometer during 2006.

References

- Crosthwaite, P.G., 1992, Calibration of X, Y, Z, F type variometers, *Australian Geological Survey Organisation*, *Geomagnetism Note*, **1992/24**.
- Crosthwaite, P.G., 1994, Using F in X, Y, Z, F type variometers, Australian Geological Survey Organisation, Geomagnetism Note, 1994/16.
- Hattingh, M., L. Loubser and D. Nagtegaal, 1989, Computer K-index estimation by a new linear-phase, robust, non-linear smoothing method, *Geophysical Journal International*, **99**, 533–547.
- Hopgood, P.A. (Editor), 1999, Australian Geomagnetism Report 1995, Australian Geological Survey Organisation.
- Hopgood, P.A. (Editor), 2000, Australian Geomagnetism Report 1996, Australian Geological Survey Organisation.
- Hopgood, P.A. (Editor), 2001, Australian Geomagnetism Report 1999, Geoscience Australia.

Hopgood, P.A. (Editor), 2002, Australian Geomagnetism Report 2000, Geoscience Australia.

Hopgood, P.A. (Editor), 2004a, Australian Geomagnetism Report 2001, Geoscience Australia.

Hopgood, P.A. (Editor), 2004b, Australian Geomagnetism Report 2002, Geoscience Australia.

- Hopgood, P.A. and A.J. McEwin (Editors), 1997, Australian Geomagnetism Report 1994, Australian Geological Survey Organisation.
- McEwin, A.J. and P.A. Hopgood (Editors), 1994, Australian Geomagnetism Report 1993, Australian Geological Survey Organisation.

Trigg, D.F. and R.L. Coles (Editors), 1994, INTERMAGNET Technical Reference Manual 1994, 73pp., INTERMAGNET.

Observatory maintenance reports

- Lewis, A.M., 2006, Casey Geomagnetic Observatory maintenance visit, March 2006, *Geoscience Australia, Geomagnetism* Note, **2006/12**.
- Lewis, A.M., 2006, Macquarie Island Geomagnetic Observatory maintenance visit, April 2006, *Geoscience Australia*, *Geomagnetism Note*, **2006/13**.
- Lewis, A.M., 2006, Geomagnetic conjugate point experiment, July August 2006, Geoscience Australia, Geomagnetism Note, 2006/15.
- Lewis, A.M. and J.W. Whatman, 2006, Learmonth Geomagnetic Observatory upgrade, November 2006, *Geoscience Australia, Geomagnetism Note*, 2006/17.
- Wang, L., 2006, Learmonth Geomagnetic Observatory maintenance visit, April 2006, *Geoscience Australia*, *Geomagnetism Note*, **2006**/10.
- Wang, L., 2006, Gnangara Geomagnetic Observatory maintenance visit, April 2006, Geoscience Australia, Geomagnetism Note, 2006/11.
- Wang, L., 2006, Kakadu Geomagnetic Observatory maintenance visit, May 2006, Geoscience Australia, Geomagnetism Note, 2006/14.
- Wang, L., 2006, Kakadu Geomagnetic Observatory maintenance visit, September 2006, Geoscience Australia, Geomagnetism Note, 2006/16.

Name	Classification	Responsibility
Peter Crosthwaite	GA Level 5	Digital acquisition, system and software development and maintenance; Kakadu and Mawson observatories
Andrew Lewis	GA Level 5	Project Leader (until June); repeat station survey; Learmonth and Macquarie Island observatories; Australian Geomagnetic Reference Field Model
Adrian Hitchman	GA Level 5	Project Leader (from July)
Peter Hopgood	GA Level 6	Gnangara and Alice Springs observatories
Liejun Wang	GA Level 4	Information management; Canberra and Charters Towers observatories
Jim Whatman	GA Level 4	Technical support

Staff

Table 2. Canberra-based staff.

Name	Organisation	Observatory
Alan Brockman	IPS	Learmonth (from 3 July)
Barry Copley	AAD and GA	Macquarie Island (until 5 April)
Shaun Evans	ACRES, GA	Alice Springs
Rory Lynch	Northern Land Council	Kakadu (until 19 February)
Owen McConnel	GA	Gnangara, technical support
Ian McLean	AAD and GA	Mawson (from mid-November)
Jack Millican		Charters Towers
Stephen Pryde	IPS	Learmonth (until 30 June)
Andy Ralph	Kakadu Culture Camp	Kakadu (from 15 September)
Warren Serone	ACRES, GA	Alice Springs
Dominic Taylor	AAD and GA	Mawson (until mid-November)
Tracey Taylor	AAD and GA	Casey
Gerard van Reeken		Gnangara
Jodi Wruck	AAD and GA	Macquarie Island (from 6 April)

 Table 3. Observatory-based staff.